

Minutes of Council

**Tuesday 20 February 2024 at 6.01pm
at Sandwell Council House, Oldbury**

Present: His Worshipful The Mayor, Councillor Gavan (Chair);
Deputy Mayor, Councillor E M Giles;

Councillors Abrahams, K Allcock, Ashraf, Bhullar, Carmichael, Chambers, Chapman, Crompton, Davies, Dhariwal, Dhatt, Dunn, Fenton, Fisher, Fitzgerald Gavan, E Giles, J Giles, L Giles, W Gill, Hackett, Hartwell, Hemingway, Hinchliff, Hughes, Jalil, Johnston, Kalebe-Nyamongo, Kaur, Khatun, Kordala, Loan, Maycock, Mayo, Melia, Millar, Millard, Moore, Muflihi, Owen, Padda, Pall, Piper, Preece, Rahman, Shaeen, J Singh, N Singh, Smith, Taylor, Tromans, Trumpeter, Uddin, Webb, Weston, Wilkes and Williams.

Officers: Shokat Lal – Chief Executive; Mike Jones – Assistant Director Legal and Assurance and Monitoring Officer; Suky Suthi-Nagra – Democratic Services Manager; Stephnie Hancock - Deputy Democratic Services Manager, Connor Robinson – Democratic Services Officer, Anthony Lloyd – Democratic Services Officer and Kennedy Brown – Sergeant at Arms.



12/24 **Apologies for Absence**

Apologies for absence were received from Councillors Akpoteni, M Allcock, Anandou, Chidley, Choudhry, S Gill, Khan, Lewis, Randhawa, Rollins and Younis.

13/24 **Declarations of Interest**

There were no interests declared at the meeting.

14/24 **Minutes**

Resolved that the minutes of the extraordinary and ordinary meetings of Council held on 30 January 2024 are approved as a correct record and signed by the Chair.

15/24 **Announcements**

The Chief Executive announced that the “Any of Us” film project on fostering recruitment, which was produced through a national collaboration with local authorities across England had been recognised with two awards at the comm2point0 UnAwards.

Sandwell Children’s Trust were one of the founding and lead members on the project at national level, with awards won in both the “Best Collaboration” and “Best Creative Comms” categories. The awards were presented to the Chair of the Trust, Rt Hon Jacqui Smith, at Metsec House on 30 January



16/24 **Written Questions**

Questions received under Standing Order No. 9. were asked of the relevant members and responses were received.

17/24 **Improvement Plan Progress - Grant Thornton Follow-up Report 2023**

On 22 March 2022, the Secretary of State for Levelling Up, Housing and Communities announced an intervention package and a set of Directions to ensure the Council was able to comply with its best value duty under Part 1 of the Local Government Act 1999. These Directions were in-part influenced by the Grant Thornton report following their Value for Money Governance Review of December 2021.

A single Improvement Plan was agreed by Council on 7 June 2022. Under the Statutory Directions, the Council was required to report progress against the Improvement Plan to the Department of Levelling Up, Housing and Communities every six-months following approval of the Plan. The first report was submitted in December 2022.

The Secretary of State had recognised the vast improvements made by the Council during intervention. Additionally, it was highlighted that Grant Thornton had determined that they were satisfied that the Council had made appropriate progress against the three statutory recommendations and that these could be lifted.



Treasury General Fund and HRA Budget and Capital Programme and Council Tax Resolution 2024/25

Council considered the Council Finances and Council tax Resolution for the period 2024/25.

The Final Local Government Finance Settlement was announced on 5 February 2024. The key points from the settlement were as follows:-

- the Council Tax referendum limit would be 2.99% for local authorities, with social care authorities allowed an additional 2% Adult Social Care precept;
- Local Government Funding Reform – the Fair Funding Review and reset of Business Rates growth would not be implemented in 2024/25;
- the Social Care Grant had increased by £692m to £4.5bn nationally. The increase for this Council equated to £10.87m;
- Adult Social Care Discharged Fund increased by £200m to £500m nationally. Sandwell MBC received an increase £2.15m to take total grant to £5.38m;
- Adult Social Care Market Sustainability Improvement Fund totalling £1.05bn for 2024/25. Sandwell MBC saw an increase of £3.76m with grant now totalling £8.08m;
- no change to the Better Care Fund;
- Services Grant continuing to see reductions from £822m in 2022/23 to £464m in 2023/24 to £77m in 2024/25. The decrease in these grants were being used to fund other increases within the overall settlement. Sandwell MBC saw a reduction of £3.47m with final grant amount totalling £0.65m.



Fees and Charges

The Council's portfolio of fees and charges had been updated using a figure of 5% although this would change if charges were later specified by Government or there were other relevant constraints. In a small number of cases, charges had been raised beyond this adjustment factor.

Reserves Position

The Council had two types of reserves:-

- earmarked Reserves which were for specific future projects, commitments or risks, both revenue and capital;
- unallocated balance, which was to ensure the Council could manage unexpected financial challenges.

The level of unearmarked reserves as at 31 March 2022 was £16.6m based on the unaudited financial statements for 2021/22 and estimated to be £17.4m as at 31 March 2024.

Council Tax Proposals

The Draft Budget 2024/25 assumed a 2.99% increase in core Council Tax and this had been adopted as a general planning assumption across Local Government.

The Autumn Statement and Provisional Finance Settlement confirmed a referendum limit of 2.99% for core Council Tax and allowed 2% for the Adult Social Care Precept. This meant that the Council could raise Council Tax by a total of 4.99% in 2024/25.



Each 1% increase in Council Tax raised approximately £1.3m in additional Council Tax income and also ensured that the Council Tax Base was maximised for future years. This was an important consideration because if this opportunity was not taken, further cuts to key services would have been required to balance the budget in future years.

75% of chargeable properties in Sandwell were in Council Tax Bands A and B (42% Band A and 33% Band B).

Housing Revenue Account

The Housing Revenue Account (HRA) was a ring-fenced account for the Council's housing stock and was shown separately to the General Fund. Income came from rent and service charges and expenditure related to the management and maintenance of the stock.

Capital Programme

The total Capital Programme for 2024/25 was recommended to be set at £144.476m for the General Fund. This was to be funded by a combination of grants, earmarked reserves and revenue contributions. Prudential borrowing levels were budgeted to be £21.504m for the General Fund.

The programme included an indicative amount of £10m for the Schools Programme as the Basic Need Allocations had not yet been confirmed by Government.



In accordance with Standing Order No. 13, Councillor William Gill moved an alternative budget proposal, which was duly seconded by Councillor Fisher:-

Approve the adoption of the following Amendment; such that the Draft Budget and resolution for 2024/25 be varied as follows:

- a. Full Council does not agree the 2% Adult Social Care Levy thus reducing funding to the Council in 2024/25 in the sum of £2.588m;
- b. Full Council agrees to provide free car parking on Saturdays resulting in reduced income to the Council in the sum of £159,000;
- c. Full Council agrees to provide financial support to enable the Shopmobility Service to continue operating in the financial year 2024/25 in the sum of £53,000;
- d. Full Council notes that the total additional net cost to be met by the General Fund following recommendations 4 (a), (b) and (c) above amounts to £2.8m;
- e. Full Council agrees the following compensatory savings to offset the additional net cost pressures introduced by Section 4 of this Amendment to the General Fund resulting in the following decisions;
- f. to cease production of 'The Herald' Council newspaper with a full year and recurring saving of £66,000;



- g. to make recurring savings of £416,000 by reducing councillor allowances by 50%. This would be subject to consultation with, and Full Council taking into consideration, any recommendations of the Independent Remuneration Panel;
- h. to cease all Special Responsibility Allowances with a full year and recurring saving of £428,000. This would be subject to consultation with, and Full Council taking into consideration, any recommendations of the Independent Remuneration Panel;
- i. to make a saving of £34,000 from the Travel budget (car mileage);
- j. to make a contribution from Earmarked Reserves in the sum of £1.856m through reduction in the resources earmarked for the Customer Journey and Climate Change.

The Council's S151 officer, in compliance with the requirements of the Local Government Act 2003, had stated that the Amendment was inconsistent with the tenets of good financial management and was not aligned with financial prudence.

In accordance with the Local Authorities (Standing Orders) (England) (Amendment) Regulations 2014, and Standing Order 13 (4), the amendment relating to Council Finances 2024-25 was put to a named vote as follows:-

For

Councillors Abrahams, Chapman, Dunn, Fisher, W Gill, Kordala, Trumpeter and Weston.



Against

Councillors K Allcock, Ashraf, Bhullar, Carmichael, Chambers, Crompton, Davies, Dhariwal, Dhatt, Fisher, Fitzgerald, Gavan, E Giles, J Giles, L Giles, Hackett, Hartwell, Hemingway, Hinchliff, Hughes, Jalil, Johnston, Kalebe-Nyamongo, Kaur, Khatun, Loan, Maycock, Mayo, Melia, Millar, Millard, Moore, Muflihi, Owen, Padda, Pall, Piper, Preece, Rahman, Shaeen, J Singh, N Singh, Smith, Taylor, Tipper, Tromans, Uddin, Uppal, Webb and Wilkes.

Abstentions

None

On being put to the vote, the amendment was lost and Council moved to consider the original budget.

In accordance with the Local Authorities (Standing Orders) (England) (Amendment) Regulations 2014, and Standing Order 13 (4), the decision relating to Council Finances 2024-25 was put to a named vote as follows:-

For

Councillors K Allcock, Ashraf, Bhullar, Carmichael, Chambers, Crompton, Davies, Dhariwal, Dhatt, Fisher, Fitzgerald, Gavan, E Giles, J Giles, L Giles, Hackett, Hartwell, Hemingway, Hinchliff, Hughes, Jalil, Johnston, Kalebe-Nyamongo, Kaur, Khatun, Loan, Maycock, Mayo, Melia, Millar, Millard, Moore, Muflihi, Owen, Padda, Pall, Piper, Preece, Rahman, Shaeen, J Singh, N Singh, Smith, Taylor, Tromans, Uddin, Uppal, Webb and Wilkes.

Against

Councillors Abrahams, Chapman, Dunn, Fisher, W Gill, Kordala, Trumpeter and Weston.



Abstentions
Councillor Tipper.

On being put to the vote, the motion was carried and it was

Resolved:-

- 1.1 That Council approve the recommendations from Cabinet at the meeting of 7th February 2024 on the Draft Budget 2024/25 as listed below:
 - I. That it be noted that the Council Tax Base was agreed at Full Council on 12th December 2023.
 - II. That it be noted that the Council Tax Support Scheme was approved at Full Council on 12th December 2023.
 - III. That it be noted that Housing Rents and Service Charges were uplifted by Full Council on 12th December 2023
 - IV. That the report of the Section 151 Officer, included at paragraphs 6 to 25 of the Draft Budget 2024/25 report , as required under Section 25 of the Local Government Act 2003 on the robustness of the estimates made for the purposes of the budget calculations and adequacy of proposed financial reserves be noted



- V. That the Medium-Term Financial Strategy at [Appendix A](#) of the Draft Budget 2024/25 report is approved, which incorporates the following recommendations:
- a. The MTFs and embedded MTFP as an estimate of the Council's current financial position at January 2024.
 - b. The Guiding Principles as framework for financial planning for the period of the MTFs.
 - c. The Capital Planning Principles to guide the preparation of the Capital Programme in the years ahead.
 - d. The planned development of the Transformation Programme to date and through 2024/25 and endorse the extension of the transformational approach to other services of the Council.
 - e. The Budget Timetable set out in this report.
 - f. The submission to DLUHC of a proposal to employ flexible use of capital receipts in financial year 2024/25 and to delegate the amendment and final approval of this proposal to the Portfolio Holder for Finance and Interim Director of Finance together with the Assistant Chief Executive.
 - g. The onward submission of the Winter 2024 update of the MTFs to the next meeting of Full Council.
 - h. The adjustments to fees and charges as set out in



Annex 12.

- i. The savings proposals set out at Annex 5 subject to removal of proposals relating to the closure of Shopmobility, the resultant reduction in savings (£53,000 in 2024/25) to be met by an equivalent contribution being made from Earmarked Reserves;
- VI. That an increase of 2.99% in the level of general council tax for 2024/25 is approved;
 - VII. That an increase of 2.00% in the level of Adult Social Care precept for 2024/25 is approved;
 - VIII. That the General Fund Budget net budget of £333.008m at [Appendix B](#) (Updated), including the proposed total increase of Council Tax for Sandwell Metropolitan Borough Council of 4.99%, in accordance with the Council Tax Referendum Principles as set by Government for 2024/25 is approved.
 - IX. That the report at [Appendix D](#) on the Dedicated Schools Grant and Schools funding is approved which incorporates the following recommendations such that Council:
 - a. adopt the minimum transition option for calculating schools funding in 2024/25
 - b. approve the Growth Funding at £1.60m in 2024/25
 - c. approve the introduction of a Falling Rolls Fund in



2024/25

- d. approve the transfer of £0.512m funding from the Schools Block to the Central Schools Services Block (CSSB) to fund the attendance service
 - e. approve the CSSB, De-delegated and Education Function proposals as set out in Annex A (with the exception of Schools in Financial Difficulty).
 - f. adopt the allocation by block per paragraph 5 of that Appendix; and
 - g. note the details of the Schools Funding Settlement.
- X. That the General Fund Capital Programme at [Appendix E](#) is approved;
- XI. That the Housing Revenue Account and HRA Capital Programme at [Appendix F](#) is approved including:
- a. Noting that Full Council on 12th December 2023 approved recommendations of the report entitled 'The review of council tenants rents and housing related property charges' as outlined in paragraph 8 of Appendix F and Annex 1.
 - b. The HRA Revenue Budget for 2024/25 as set out in Table 2 (Updated)



- c. The HRA estimated working balances in 2024/25 as set out in paragraph 15 of [Appendix F](#).
 - d. The investment principles for the HRA Capital Programme as set out in paragraph 19 of [Appendix F](#).
 - e. The HRA Capital Programme control totals as set out in Table 3 of [Appendix F](#).
 - f. The HRA Treasury Management Strategy as set out in paragraph 4 of [Appendix F](#).
 - g. The 30 year HRA Business Plan as set out in Annex 2 of [Appendix F](#).
- XII. That the Capital Strategy and Capital Financing Strategy at [Appendix G and H](#) of this report is approved.
- XIII. That the Investment Strategy set out at [Appendix I](#) is approved.
- XIV. That the Treasury Management Strategy Statement at [Appendix J](#) is approved including:
- a. The Borrowing and Investment Strategy for 2024/25
 - b. The Minimum Revenue Provision Policy Statement for 2024/25
 - c. The Treasury and Prudential Indicators for 2024/25 to 2026/27, summarised at Annex 6



d. Expected new net borrowing of £40.4m in 2024/25

XV. That the Revenues and Benefits Policy Framework at [Appendix K](#) is approved including:

a. The Revenues and Benefits Policy Framework for 2024/25 comprising the policies set out at Annexes 1 to 9 of the [Appendix K](#);

b. the Council Tax Award of Discount Policy (Annex 2), Council Tax Discretionary Reduction Policy (Annex 3), Non-Domestic Rates Discretionary Rate Policy (Annex 8), Non-Domestic Rates Discretionary Hardship Relief Policy (Annex 7) and War Pension Policy (Annex 9) as set out [Appendix K](#); and

c. that authority be given to the Director of Finance – Section 151 Office in conjunction with Cabinet Member for Finance and Resources, and in consultation with the monitoring officer to make necessary changes to the policies during 2024/25 due to the Cost of Living Crisis;

XVI. That the Section 151 Officer and the Monitoring Officer is authorised to make any further financial adjustments, corrections, or amendments in relation to the final input of budgetary information into corporate finance systems;



XVII. that the Section 151 Officer is authorised to make transfers to or from reserves during the financial year to ensure that adequate reserves are maintained and adjusted when spend from earmarked reserves is required;

XVIII. that the Section 151 Officer is authorised to adjust the funding sources applied to the Capital Programme during the year to maximise flexibility in use of capital resources and minimise borrowing costs where possible;

(2) that having received confirmation of approved final precept amounts from West Midlands Fire Service and West Midlands Office for the Police and Crime Commissioner, the following Council Tax is approved:

1. that it be noted that the Council meeting on the 12th December 2023 approved the amount of 78,217.27 as its Council Tax base for the year 2024/25 in accordance with Regulation 3 of the Local Authorities (Calculation of Council Tax Base) Regulations 1992 made under Section 33 (5) of the Local Government Finance Act 1992;
2. that the following amounts be calculated by the Council for the year 2024/25 in accordance with Sections 31 to 36 of the Local Government Finance Act 1992: -

- (a) Being the aggregate of the amounts which the Council estimates for the items set out in Section 31A(2) (a) to (f) of the Act; £1,372,642,200



- (b) Being the aggregate of the amounts which the Council estimates for the items set out in Section 31A(3) (a) to (d) of the Act; £1,236,772,502
- (c) Being the amount by which the aggregate at 2(a) above exceeds the aggregate at 2(b) above, calculated by the Council, in accordance with Section 31A(4) of the Act, as its Council Tax requirement for the year; £135,869,698
- (d) Being the amount at 2(c) above, all divided by the amount at 1 above, calculated by the Council in accordance with Section 31B(1) of the Act, as the basic amount of its Council Tax for the year; £1,737.08
- (e) Valuation Bands

	Core Amounts	Adult Social Care Amounts	Total
A	£990.33	£167.72	£1,158.05
B	£1,155.39	£195.67	£1,351.06
C	£1,320.44	£223.63	£1,544.07
D	£1,485.50	£251.58	£1,737.08
E	£1,815.61	£307.49	£2,123.10
F	£2,145.73	£363.39	£2,509.12
G	£2,475.83	£419.30	£2,895.13
H	£2,971.00	£503.16	£3,474.16

Being the amounts given by multiplying the amount at 2(d) above by the number which, in the proportion set out in Section 5(1) of the Act, is applicable to dwellings listed in a particular valuation band divided by the number which in that proportion is applicable to dwellings listed in valuation band D, calculated by the Council in accordance with



Section 36(1) of the Act, as the amounts to be taken into account for the year in respect of categories of dwellings listed in different valuation bands;

3. That it be noted that for the year 2024/25 the major precepting authorities have stated the following amounts in precepts issued to the Council, in accordance with Section 40 of the Local Government Finance Act, 1992, for each of the categories of dwellings shown below: -

Valuation Bands	West Midlands Fire and Rescue Authority	Police and Crime Commissioner for the West Midlands
A	£50.13	£143.70
B	£58.49	£167.65
C	£66.84	£191.60
D	£75.20	£215.55
E	£91.91	£263.45
F	£108.62	£311.35
G	£125.33	£359.25
H	£150.40	£431.10



4. That, having calculated the aggregate in each case of the amounts at 2(e) and 3 above, the Council, in accordance with Section 30(2) of the Local Government Finance Act 1992, sets the following amounts as the amounts of Council Tax for the year 2024/25 for each of the categories of dwellings shown below:

Valuation Band

A	£1,351.88
B	£1,577.20
C	£1,802.51
D	£2,027.83
E	£2,478.46
F	£2,929.09
G	£3,379.71
H	£4,055.66

5. That the Chief Financial Officer is authorised to take any necessary action to collect revenues and disburse monies from the relevant accounts;
6. That the requirements of any relevant legislation, to consider reports as a consequence of the approval of the Council's Finances 2024/25 report, is dispensed with on the grounds that in the opinion of the Council the items are urgent.



Cabinet Recommendations to Council

At its meeting on 17 January 2024, Cabinet recommended to Full Council that the existing contract procedure rules be amended to reflect a tendering evaluation quality weighting of 10-30% on Social Value for all services, goods and work contracts.

The existing Social Value Policy (2010-2013) for Sandwell was deemed not fit for purpose in that it did not reflect contemporary best practice and did not align with the Social Value in Sandwell priority as set out in the Sandwell Business Growth Plan which was approved by Cabinet on 15 November 2023.

The existing policy only applied to services and goods contracts; however, the Social Value in Sandwell Policy proposed to go further and include works contracts. The existing tendering evaluation weighting of 5-30% on Social Value for services and goods contracts was not ambitious enough, considering the contract values of services, goods and works the council had commissioned, the planning applications it determined and the investment it levered into the borough. Increasing the minimum weighting to 10% with a maximum of 30% demonstrated the council's commitment to maximising Social Value outcomes that could be derived due to the council's influence as an anchor organisation.

Resolved that a tendering evaluation quality weighting of 10-30% on Social Value for all services, goods and works contracts is approved and that the existing Contract Procedure Rules are amended to reflect this change.

Meeting ended at 7.48pm following an adjournment between 6.21pm and 6.29pm

Contact: democratic_services@sandwell.gov.uk



Medium Term Financial Strategy

2024/25 to 2028/29

Sandwell Metropolitan Borough Council



Finance Directorate

Winter 2024

Prepared: February 2024

Version: MTFS Winter 2024 FINAL FOR COUNCIL

Contents

Section Heading	Paragraph No.
Introduction	-
The MTFS – Form and Purpose	1
Background & Context	6
Strategic Goals	8
Key Points of Briefing	9
The Guiding Principles	19
The Financial Challenges, Governance & Decision Making	20
Consultation & Engagement	22
Equality Impact Assessments	31
The National Financial Background	36
The Pandemic & Ongoing Societal Changes	40
General Budget Planning Assumptions	42
Council Tax	43
NNDR	45
The Capital Programme	47
The Capital Planning Principles	48
Reserves	50
Fees and Charges	51
Debt Service in the General Fund	52
The Finance Settlement 2024/25: Key Points	53
Other Planning Assumptions	55
Budget Savings	56
Delivery of Savings in 2023/24	57
Flexible Use of Capital Receipts	58
Property	59
The Medium Term Financial Plan	60
The MTFS & MTFP: Governance & Reporting	62
Risk Assessment & Management	63
Summary	64
Recommendations	65
List of Annexes	
1 The Role of Commissioners	
2 The Budget Timetable for 2024/25 Budget	
3 The Engagement Exercise of Summer & Autumn 2023	
4 Formal Consultation on Potential Changes to Discretionary Services	
5 Savings to balance the 2024/25 Budget	
6 General Budget Planning Assumptions	
7 The Medium Term Financial Plan 2024/25 to 2028/29	
8 MTFP Change Log	
9 Risks to the MTFP & Mitigation	
10 Transformation Strategy	
11 Flexible Use of Capital Receipts	
12 Fees and Charges	

Introduction

The Medium-Term Financial Strategy (MTFS) is a key document in the Council's financial planning cycle. This document sets out the strategic financial approach that the Council will adopt in supporting delivery and completion of the Improvement Plan and the portfolio of other strategies and plans that support delivery of the services in the Borough. The MTFS seeks to explain how the Council will distribute its resources in this endeavour over the next five years. In order to deliver the Corporate Plan the Council will need to operate carefully within specific quantitative financial targets. These targets manifest themselves as budget limits, within which the Council must deliver its services over the period of the MTFS. There will be no room for overspends on the future journey and the Council needs to refresh its approach to operate with highly disciplined financial management arrangements. By doing so, the Council will be able to minimise the risk of the financial perils which have engulfed some local authorities in the recent past and demonstrate a level of financial stability and good management that the community in Sandwell is entitled to expect.

Brendan Arnold FCPFA
Interim Director of Finance & Section 151 Officer

26 January 2024

The MTFS - Form and Purpose

1. The purpose of the Medium Term Financial Strategy (MTFS) is to set down the approaches that will be used by the Council in assembling, organising and deploying its financial resources to (i) deliver the objectives set down in the Improvement Plan presented to Full Council on 7 June 2022, and updated in December 2022, June 2023 and subsequently.
2. The MTFS contains a Medium Term Financial Plan (MTFP) which sets out the planning assumptions and financial limits formed by the relevant funding constraints presently assumed. These will be updated quarterly moving forward. This is the second presentation of a quarterly update to frame the development of the 2024/25 Budget at Full Council on 20 February 2024. This update reflects the impact of the Provisional Finance Settlement for 2024/25 and the adjusted MTFP appears at Annex 7. Accordingly, this version of the MTFS contains sufficient information to construct the framework within which the Council's Budget for 2024/25 is capable of being set.
3. It should be noted that development of the Council's MTFS is a key recommendation of the VFM Governance Review undertaken by Grant Thornton in 2021 and forms a notable action within the Council's Improvement Plan. Accordingly, the suitable development and use of the MTFS has been identified by Commissioners as one of the key considerations in advising the Secretary of State of progress made by the Council on its journey to improvement. More generally, it is important to note that like all Councils, the Council is *required under statute* to set a balanced Budget for 2024/25 during March 2024.
4. The MTFS sets out (i) a set of Guiding Principles which are presented for agreement by Cabinet and Council in seeking to obtain sustainable financial balance in the medium term and (ii) the design and operation of specific programmes and other initiatives that will provide savings and cost reductions sufficient to be considered in balancing the 2024/25 Budget on 20 February 2024.
5. It follows that this document is to be seen as a dynamic part of the Council's financial operations in the future and is of critical importance on the Council's ongoing improvement journey.

Background & Context

6. On 22 March 2022 a process of Intervention was initiated by the Secretary of State in response to the issuance by the External Auditor of their report following the Value for Money Governance Review containing statutory recommendations.
7. In seeking to address the recommendations from the External Auditor's report as well as those resulting from the CIPFA Financial Management Review and a Local Government Association Peer Challenge, the Council has – with the oversight of the Commissioners – adopted an Improvement Plan which is closely monitored by the Leadership Team, the Cabinet, Scrutiny function and Full Council. Although Intervention was not driven from a financial perspective as part of this process the Council needs to be able to assure that its financial affairs can be managed in a sustainable way.

Strategic Goals

8. The MTFS has the following strategic goals:
 - a. To provide a framework within which the Council is able to achieve a series of balanced budgets in the medium term to support the delivery of the Corporate Plan and Improvement Plan, demonstrating sustainable improvement.
 - b. By so doing to reach for and assure both financial stability and sustainability and to deliver these in the short, medium and long terms.
 - c. To enable successive budgets to be balanced using a set of Guiding Principles that are commonly adopted across the Local Government Sector and to apply these rigorously; and
 - d. To provide a budget and risk structure within which the Corporate Plan and Improvement Plan can be completed to meet the needs of stakeholders.

Key Points of Briefing

9. The MTFS and accompanying MTFP - following an extensive and detailed review including receipt of the Provisional Finance Settlement - is suggesting that the previously forecast Budget shortfall in the region of £13m in 2024/25 was substantially correct. Looking backwards, this figure has changed in the course of financial year 2023/24, reflecting the usual and expected refinement and testing of initial planning assumptions.
10. The movement between the Budget in 2023/24 and the Draft Budget 2024/25 are shown in Annex 8 and include the following changes.
 - a. Additional savings identified.
 - b. Downward adjustment and stress testing of anticipated savings following a review of the underlying assumptions.
 - c. The challenging and adjustment of cost pressures previously admitted to the MTFP.
 - d. The impact of the Provisional Finance Settlement 2024/25 received on the 18 December 2023 and the Final Finance Settlement 2024/25 received on the 5 February 2024.
11. From the analysis presented it is clear that it remains the case that the Council must select ongoing savings amounting to £11.988m to balance 2024/25 Budget and a further £7m of temporary cost reductions to deal with short term pressures; the overall total is £18.988m as shown in Table 1.
12. In any local authority the overall suite of savings selected to ensure that the MTFP is balanced in the medium term will reflect a blend of (a) savings gathered from efficiencies and adoption of best practice (b) the adjustment of service levels (sometimes suspension or cessation of previous service levels) and (c) transformational savings. The Council has explored will continue to explore all of these dimensions as it considers the means of balancing the Budget in 2024/25 and, subsequently, in the years following.

13. As part of this process the Council has already taken steps to deliver a *transformational* approach to delivering savings and will seek to widen and strengthen its response in this direction in both the short and medium terms. To this end a transformation programme to implement *Oracle Fusion* - a corporate Enterprise Resource Planning (ERP) system - is already underway and set to go live in the early Summer of 2024. In addition, a Transformation Strategy has been prepared, and a Corporate Transformation Board has been established to guide and control the use of transformational approaches in the years ahead. These materials are attached to this report at Annex 10. It should be clear that the benefits of the transformational endeavours described are to develop better value for service users and to enhance the customer journey.
14. As part of these ambitions the Council acknowledges the need to organise many of its activities along more commercial lines including adopting the Corporate Landlord Model (itself a transformational programme) for management of its property estate. As part of this emergent Property Transformation programme the Council acknowledges a need to further develop its proposals for significant asset disposals and to bring these to decision at pace. Equipping these approaches with policies around flexible working, team building and to develop a One Team approach to service delivery are already underway and will be further developed.
15. Additional opportunities in the application of transformational approaches exist in Housing, Adult Social Care, Customer Services and elsewhere (with regard to the delivery of transactional services generally); work is underway to inform development of clear business cases in these areas during 2024/25 and 2025/26. In addition to programmes that are service focussed, a range of other projects has been assembled. The Transformation Strategy appears at Annex 10.
16. The Council has commenced a resident engagement exercise through the Summer and Autumn of 2023 and this - together with the Consultation and Engagement Plan (See Annexes 3 & 4) - forms the Council's approach to meeting its responsibilities in this area as part of setting the Budget for 2024/25. The savings of c. £12m for which approval is sought to balance the 2024/25 Budget are shown in Annex 5.
17. A Budget Timetable for the 2024/25 Budget process is also presented and appears at Annex 2. In line with the highest standards of transparent governance this timetable includes specific challenge and review on 15 January 2024 by the Council's Overview & Scrutiny function through the Budget & Corporate Scrutiny Management Board as part of the consultation process.
18. The MTFs (and MTFP) will be further updated for subsequent meetings of Cabinet, the Scrutiny function and Full Council in the course of financial year 2024/25.

The Guiding Principles

19. In undertaking its financial operations over the period of the MTFs the Council is asked to adopt the following Guiding Principles ('The Principles'). The Principles are based on sound management and professional practice. They are presented as *Guiding* Principles because there may be occasions where – after careful consideration - the exigencies of strategic or operational management may necessitate from time to time a departure from the Principles.

No.	Guiding Principles
1	Fees & Charges will be reviewed annually and adjusted for inflation, comparability and competitiveness.
2	As a compassionate Council, in setting charges, the impact on vulnerable groups will be considered carefully and equalities impact assessments prepared where needed.
3	Service level spend will be benchmarked regularly with a suitable peer group and proposals to align with the benchmark will be brought forward.
4	The Council will seek to adopt incrementally a policy of Digital First in service delivery generally but as a compassionate Council will be mindful of the risks of <i>digital exclusion</i> in doing so.
5	A rolling programme of Service Reviews launched as part of the Star Chamber process will continue from time to time within the timeframe of the MTFS and will be used to ensure that operating models, organisational design and cost footprints are subject to regular review and adjustment across the Council.
6	Service developments, savings and investment will be brought forward on the basis of business cases that must demonstrate feasibility, deliverability, and appropriate financial pay back and other investment appraisal techniques.
7	The Council will consult with residents and other stakeholders in the Borough in forming budget options.
8	Where business cases are prepared for decision a proactive approach will operate encompassing review in depth prior to such presentation; this will include rigorous application of investment appraisal techniques, peer review and use of the Scrutiny function to achieve searching review and challenge before business cases are adopted.
9	The Council will welcome approaches from regional and other partners for joint working and joint management initiatives.
10	The Council will seek to reach and maintain Unearmarked Reserves at a level of at least 5% of Net Expenditure (i.e. £16.65m based on estimated net expenditure in 2024/25 of £333m).
11	Given the financial position of the Council and the need to maintain key statutory services the Council will seek to maximise receipts from Council Tax and optimise receipts from fees and charges and other income over the period of the MTFS.
12	Growth in service budgets must be funded from (a) grants or other contributions, (b) realistic estimates of commercial income or fees and charges or (c) revenue savings. Following the setting of the 2024/25 Budget there will be a general planning assumption that no other growth will be adopted into the Budget within the period of the MTFS unless under the most pressing circumstances.
13	Council will develop moving forward enhanced means of assessing and managing risks at both strategic and operational levels and these will be used to inform the annual Budget process.
14	The Council will seek to make Value for Money decisions and be mindful of its obligations to obtain best value for the 'public purse' generally.
15	The Council will consider invest to save proposals in preparing the MTFS generally.
16	In making decisions to buy goods and services the Council will be mindful of powers to seek social value in procurement and reduce the carbon impact of decisions to assist with Net Zero.
17	In forming its budget plans the Council will specifically consider and take action to meet existing savings targets and reduce the cost of property holding where the continued holding of property is not justified by the need; in doing so the Council will seek to reduce overheads and channel resources to frontline services.
18	The Council – as a general guideline – will seek to constrain its Debt Service Costs (including MRP) within 7% of its Net Revenue Budget. In 2024/25 the figure is predicted to be 6%.

Financial Challenges: Governance & Decision Making

20. A full Budget Timetable appears at Annex 2 to this report. It must be noted that - following the Intervention already referred to - the Commissioners will in support of Cabinet - consider and receive the materials referred to below and will guide and advise the Council in fulfilment of their supporting role as part of the overall Improvement journey.
21. In summary, the following arrangements apply for decision making to set the 2024/25 Budget on 20 February 2024.
 - a. The Budget & Corporate Scrutiny Management Board held a Budget Enquiry and Review meeting to consider the Draft Budget proposals on 15 January 2024.
 - b. Cabinet to receive the recommendations from the Budget & Corporate Scrutiny Management Board at its meeting on 7 February 2024; and
 - c. Full Council to consider the setting of the 2024/25 Budget on 20 February 2024 following a decision of Cabinet to recommend the Draft Budget to Full Council.

Consultation & Engagement

22. The views of Sandwell's residents, businesses and communities are integral to the development of a MTFs that reflects the priorities of the Borough. A two phased approach to engagement and consultation has been devised to support the development of the 2024/25 Budget and the MTFP. This has been designed to align to the Council's Consultation Principles:
23. Consultation lies at the heart of effective public policy development and service to the public. It should be a first thought and not an afterthought.
24. Consultation should never be used to communicate decisions already taken, and the outcome of consultation should never be pre-determined.
25. Consultation should be inclusive. Whenever possible, it should involve all parties/groups, including our children and young people, who can contribute to or are affected by the outcome of the consultation.
26. Phase One consisted of a face-to-face public engagement exercise with a representative sample of residents in Summer 2023. Building on the budget consultation activity conducted in 2022, this survey offered the opportunity for residents to provide input on their local priorities and preferences for delivering further council savings going into the budget setting process for 2024/25. The results of this helped inform the development of options for future savings. Details on the methodology used and responses are included at Annex 4. At the same time, the Council also conducted the SHAPE survey with primary and secondary school age children across the Borough. This survey captured the experiences of children and young people in Sandwell and what matters to them.

27. Phase Two commenced following approval from Cabinet on 15 November 2023. From 15 November 2023. This phase involved consultation with residents, businesses and communities on a basket of savings proposals set out in the Cabinet report to address the projected shortfall at that time. These savings options were shared with focus groups which represented residents and communities across Sandwell, and their views sought on whether the Council should adopt these options and what impact they could have. The timing of this consultation period was scheduled to feed into the meetings of Cabinet and Full Council in February 2024 that will be asked to take decisions on the Budget for 2024/25.

The focus groups were held as follows:

Focus Group	Date	In person / online	Number of Participants
Residents	21 and 27 November 2023	Online (at preference of participants)	9
Children and Young People (SHAPE Forum)	30 November	In person	7
Voluntary and Community Sector Organisations	7 December 2023	In Person	9
Business Ambassadors	11 January 2024	In Person	13

28. The detailed methodology and responses to the focus groups can be found in Annex 4.

29. An online survey was also conducted during this period, open for responses from 20 November 2023 to 2 January 2024. Upon close of the survey, the council had received 416 responses in total. A breakdown of the demographic profile of respondents can be found in Annex 4.

30. Whilst the number of participants in the focus groups and online survey do not represent a statistically representative sample of Sandwell's, the comments made by the different groups provide a useful insight into the views of different communities across the borough. The following points are a summary of the consistent themes which arose in the focus groups and online survey:

- Residents and representatives of the business community who participated in this exercise were largely unaware of budget challenge facing the Council, but accepted savings needed to be made.
- Voluntary and Community Sector organisations were more aware than residents of the Council's financial position, and also recognised savings are required.
- Selling or renting out assets was supported as good way to make savings, as per the previous budget consultation activities. Communities expressed a preference for being more involved in determining the future of locally important or culturally significant assets.
- There was support for reducing the number of leisure centres in the borough, as long as easy access to centres was retained
- Increases in charges for businesses and development or where there is choice in using the service were supported, more so than increases in charges for services to vulnerable people
- Respondents would like to see events covering their costs rather than being subsidised

- by the council, as well as sponsorship by local businesses being explored
- There was strong support for improving efficiency of support services, use of Council fleet and focus on prevention and early intervention across all focus groups
- Green spaces in Sandwell are popular and valued – residents would like to see improvements in grounds maintenance, especially in parks and street cleansing
- Concerns shared that changes to waste management approaches will see an increase in littering, anti-social behaviour and fly tipping
- Support for savings from promoting independence and transformation of adult social care, providing care needs were met
- Respondents were keen that cuts across the board did not adversely affect residents who may be vulnerable, elderly or on low incomes
- There is a need to communicate more with residents on what changes will be made and the impact on residents.

Equality Impact Assessments

31. Where savings proposals related to a change of approach to service delivery in 2024/25, Service Leads have completed an Equality Impact Assessment screening assessment for each saving proposal to determine whether a full Equality Impact Assessment was required. The Equality Impact Assessment enables Service Leads to fully understand the risks and implications of removal, reduction, or a change in delivery. This has been undertaken in parallel to the consultation process.
32. A large proportion of savings for 2024/25 will be achieved through reduction in budgets that are no longer required to deliver services or increasing income targets in line with current levels achieved or based on reliable forecasts. Therefore, these proposals did not require a full Equality Impact Assessment.
33. Where a full Equality Impact Assessment has been undertaken, a small number of savings proposals have been identified as having a potentially negative impact on some protected groups. Where groups will be potentially negatively impacted, actions have been identified to mitigate the impact on residents and service users. These actions are documented in the Equality Impact Assessments and will be reviewed by services through existing governance processes.
34. There are a number of savings that may have an impact on the Council's staffing structures which will be subject to the Council's policies and procedures. As far as possible, these savings will be achieved through deletion of vacant posts. Until the consultation process is complete, the actual savings level or staffing impact cannot be confirmed. However, the savings proposals are still considered to be a prudent assessment of overall savings opportunities.
35. The outcome of the Equality Impact Assessments, alongside the findings of the consultation process, have been assessed and used to prepare final recommendations that are presented to Cabinet in February for approval.

The National Financial Background

36. The National economy is being driven by international economic events not least the impact of the war in Ukraine, ongoing issues with international supply chains and the ongoing impact of the Pandemic. One of the key issues that has emerged is the emergence of high levels of inflation in energy, food and other products and commodities which has caused very significant inflationary pressures in wholesale and retail markets across a range of goods and services; naturally these pressures have also related to increases in labour costs. The resulting inflationary pressure has not been seen in the

UK economy since the very high levels experienced during the late 1970's and early 1980's.

37. In recent years Local Government has received a much higher proportion of funding from local rather than national sources as has historically been the case. It follows that Government has inherited a position where it no longer has the appropriate levers or – following the support afforded to communities and businesses through and following the Pandemic and energy crisis – the resources to meet the inflationary pressure in the cost of service delivery.
38. The result is that much of the financial pressure has been left for local councils to manage and this has resulted and will continue to entail a need for largescale savings across the Local Government sector. That said, the savings currently required in this Council are currently forecast to be at the lower end of the savings envelope faced by some other local authorities.
39. On the back of these developments a 'cost of living' crisis has been described. This is something of which the Council is keenly aware. Accordingly, the Council will be invited subsequently in this budget approval process to maintain the Council Tax Support Scheme in Sandwell for 2024/25 without any downward adjustment to the level of support provided. There also needs to be an awareness that in the UK economy where inflation has been seen to rise beyond 6% per annum in the recent past, levels of Council Tax met by residents are likely to be have become less costly in real terms in recent years.

The Pandemic and ongoing Societal Changes

40. The ongoing impact of the Pandemic has resulted in a number of behavioural changes at a societal level which result in additional costs for local authority budgets. Examples nationally have included - but are not confined to - higher waste collection costs, pressure on the collection of commercial rents, changes in the demand for office accommodation associated with the emergence of 'working from home' as a 'new normal' and a consequential adverse impact on car parking income..
41. Although some of these effects are estimated to recover towards former levels in the medium term (particularly commercial rental income and car parking revenues) the evident financial pressures are expected to continue into the medium term. This is the case in Sandwell as for other councils.

General Budget Planning Assumptions

42. The following paragraphs set out a suite of headline planning assumptions which inform the construction of the MTFP; greater detail is presented in Annex 6.

Council Tax

43. As a response to the inflationary pressures in the economy the Government has in the Provisional Finance Settlement 2024/25 set the referendum threshold for Council Tax increases to an overall total of 2.99% and an additional Adult Social Care Precept of 2% for upper tier councils such as Sandwell.
44. The increase in Council Tax will be a decision of Council in each year moving forward but to do other than maximise potential increases would imperil the Council's ability to sustain statutory services at a reasonable level.

National Non-Domestic Rates (NNDR)

45. The Government has for some years been considering reform of the NNDR system amid concerns from the business sector that the Rate imposes an unwarranted burden on the commercial sector. To this point no firm proposals have been brought forward by Government and so the MTFP uses the existing methodology to forecast the yield in the forward period of the Plan.
46. In addition, for Sandwell, the proposed Devolution Deal negotiated between the West Midlands Combined Authority and Government envisages maintenance of the existing NNDR pooling arrangements in the West Midlands to which the Council presently belongs for a further 10 years. These arrangements are expected to be to the advantage of the Council.

The Capital Programme

47. Services have undertaken a detailed review of the Capital Programme previously agreed by Council in February 2023 and this has been supplemented by new schemes requested by services. The overall level of programming requested to meet service priorities - where these require support from the Council - have been accommodated within the available revenue funding available. Further information appears in the Capital Programme reports (Appendices E, G and H to the Draft Budget report 2024/25).

The Capital Planning Principles

48. As previously agreed by Council in preparing the Capital Programme for 2024/25 (and looking forward generally within the period of this MTFS) the following *Capital Planning Principles* have been used in forming the Capital Programme which will be presented to Full Council for approval. In future, proposals that do not fall within these 'Capital Principles' will not – except in conditions of compelling exigency - be included within the Draft Capital Programme for the General Fund or the Housing Revenue Account.
 - a. Items of programming that relate to essential health and safety works and deliver compliance to the regulations within in the Council's property estate.
 - b. Items of programming that have a measurable beneficial impact on the carbon footprint of the Council and the Borough and which have affordable cost implications.
 - c. Essential investment in Information & Communications Technology (both hardware and software) to ensure that the Council has fit for purpose and secure tools and infrastructure to support operations generally and transformational programmes where there are suitable business cases to support such investment.
 - d. Items where - following provision of external grant support (principally from Government, Government Agencies or the West Midlands Combined Authority) - specific resources are provided to the Council by to complete or partially complete certain specified schemes that support the Council's objectives or wider regional ambitions such that match funding is required. Such match funding must be affordable to the Council and decisions made must demonstrate the Council's duty to achieve VFM in the decisions made.

- e. Any schemes that can be shown to be wholly funded from external resources (e.g. Government Grants, external contributions) without implying additional cost burdens for the Council.
 - f. Where proposals are estimated to return a measurable revenue saving; for example, leasing of the Council's commercial property portfolio which may require modest upfront capital investment and which then return a beneficial income stream to the revenue budget.
 - g. Schemes for which there may be a perception of compelling need but where such schemes are wholly dependent on Council funding. In these cases, a rigorous business case must be prepared which demonstrates that additional cost pressures can be assuaged by alternative savings or removal of capital programming. This approach will ensure that the Council seeks to enhance the approaches already in play in forming the Council's Capital Programme in the years ahead.
49. For the avoidance of doubt, on grounds of affordability there will be no other new borrowing for capital purposes in the General Fund during the period of the MTFs.

Reserves

50. In previous years the Council has sometimes used significant contributions from Reserves to support service delivery. In taking this approach the Council – as has happened in certain other local authorities – may face the future prospect of compromising its ability to manage strategic risks at some future point. Accordingly, unless in case of grave exigency, or in respect of use of reserves that has been previously planned, the Draft Budget 2024/25 has reduced to less than £0.5m the call on reserves to achieve balance in that year.

Fees & Charges

51. In line with Guiding Principle (1) the Council's portfolio of Fees and Charges has been updated using a figure of 5% unless charges are specified by Government or there are other relevant constraints. In a small number of cases charges have been raised beyond this adjustment factor. The detail appears at Annex 12 to this report.

Debt Service in the General Fund

52. The Council's General Fund holds a current debt portfolio of £123m for which the annual debt service costs are currently estimated at c. £15m per annum which represents less than 4.7% of the Net Budget in 2023/24. In 2024/25 the forecast figure is c. 6%. The fact that this percentage is relatively modest compared with similar authorities is a significant factor in the budget shortfall in Sandwell being lower compared with such authorities. The position with regard to the Housing Revenue Account is discussed within the separate HRA Budget Report 2024/25 which appears at Appendix F to the report setting the Draft Budget 2024/25.

The Finance Settlement 2024/25: Key Points

53. The Provisional Local Government Finance Settlement for 2024/25 was received on 18 December 2023 and the Final Finance Settlement was published on 5 February 2024.

The Council's forecasts with regard to the content of the Settlement proved to be remarkably accurate.

54. The key points of briefing in relation to the Settlement and matters arising are:

- a. New Homes Bonus: Government has been considering reform or phasing out of New Homes Bonus for some years but for 2024/25 has resolved to continue the existing methodology for a further year. The amount received is £0.776m compared to £0.111m in the current year which reflects the construction activity in the Borough presently.
- b. Controls on use of packaging and waste volumes – the Government is planning to establish a system where the producers of packaging waste are charged a levy related to the waste volumes that result such that the proceeds - net of regulatory costs - are passed on to local Councils. The Government has deferred implementation until 2025/26.
- c. Planning Fees – as announced in the Autumn Statement Government has re-set planning fees which is expected to provide a benefit of £250,000 to the Council in 2024/25.
- d. Council Tax: Government has confirmed is that the referendum limit for Council Tax will increase by 2.99% in 2024/25 and as is standard across the Local Government sector this is the present planning assumption throughout the term of the MTFP.
- e. The Collection Fund in respect of Council Tax is currently estimated to be in deficit at end of 2023/24 and a charge to the General Fund of £0.5m has been included in the current MTFP to account for this.
- f. The Adult Social Care Precept – contrary of expectations within the sector – has once again been made available to Councils at the level of 2% in 2024/25.
- g. The NNDR Pool - it has been clarified that the Council will continue to be a member of the West Midlands Business Rates Pool in 2024/25 and for the 9 years following under the auspices of the Devolution Deal negotiated by the WMCA.
- h. The Provisional Social Care Grants allocation saw increases locally and nationally with the Social Care Grant increasing to £42.8m for Sandwell, being an increase of £7.0m (nationally allocation of £4.5bn being a £692m increase); the Adult Social Care Discharge Fund increasing by £2.1m to £5.4m (national increase of £200m to take total allocation to £500m); and the Adult Social Care Market Sustainability Improvement Fund increasing by £3.8m resulting in Sandwell's grant being £8.1m for 2024/25 (the national allocation was £1.05bn). The Final Settlement included the additional £500m of national funding as announced on 24th January 2024. This resulted in an additional £3.849m being made available to Sandwell.

Other Planning Assumptions

55. Further planning assumptions made in the Medium Term Financial Plan appear at Annex 6.

Budget Savings

56. The Council has assembled a list of savings opportunities to the value of £18m and has undertaken consultation and engagement on these; as a result of this process savings of

c. £12m are recommended for implementation and these are set out in Annex 5 of the MTFS.

Delivery of Savings in 2023/24

57. A review of savings has been undertaken to assess whether the targeted savings were delivered in 2022/23 and 2023/24 as planned. Should this not have been the case, the additional cost this implies would remain within the forward years of the MTFP as a pressure. At the present time there is evidence to suggest that the great majority of savings for 2023/24 are set to be delivered by the end of the year or are capable of delivery in the near future.

Flexible Use of Capital Receipts

58. The Council will wish to make use of the facility - if offered by Government - to use capital receipts to fund revenue expenditure incurred to further business change and transformation. For this reason, a draft plan has been produced and included at Annex 11 to this report, following which – after further amendment - the plan will be shared with the Government Department (DLUHC) as required in recent guidance from Government.

Property

59. The holding and management of property assets is a significant activity for the Council and as previously described in this report work is proceeding on a number of strands to form a transformation programme in this service area. The principal components are considered to be:
- a. Operation of the Corporate Landlord model which is expected to drive efficiency by unified management of all property assets within the Council; this to release revenue savings in the cost of management of these assets and also to reduce significantly the property holding costs in the revenue budget.
 - b. The Council holds some 4,000 property assets including buildings and parcels of land of various kinds. This includes a number of properties for which the Council has no economic use and which drive a cost stream including maintenance, security, business rates and others which can only be assuaged through the disposal of the surplus property. This is complicit with the need to deliver savings targets already agreed by Council in setting the budget for the current financial year (2023/24) and for which delivery needs to continue.

The Medium Term Financial Plan (MTFP)

60. The Council's MTFP (MTFS Autumn 2023/24), is shown in Table 1. The MTFP is the product of (i) detailed technical analysis (ii) detailed discussion with the Directorates and their respective management teams regarding the pressures identified and (iii) further engagement to assist the Directorates to identify savings to bridge the Budget shortfall identified.

61. The full detail of the MTFP is shown in Annex 7 and the movements between the original figures and those now presented are shown in Annex 8.

Table 1: Medium Term Financial Plan 2024/25 to 2028/29

	2024/25	2025/26	2026/27	2027/28	2028/29
	£m	£m	£m	£m	£m
Opening Net Budget	317.103	351.996	370.954	386.220	400.338
Budget pressures and technical adjustments	52.661	18.958	15.266	14.118	13.899
Changes in government funding within services	(17.768)	-	-	-	-
Revised Net Budget	351.996	370.954	386.220	400.338	414.237
Funding	(333.008)	(340.530)	(350.942)	(361.725)	(372.894)
Net Deficit before savings	18.988	30.424	35.278	38.613	41.343
Savings Proposals	(11.988)	(17.924)	(19.570)	(19.570)	(19.570)
Other short term reductions	(7.000)	-	-	-	-
Net Budget (Surplus)/ Deficit	-	12.500	15.708	19.043	21.773

The MTFs & MTFP: Governance & Reporting

62. The MTFP will continue to be updated on a rolling basis from this point forward and will be reported periodically to Cabinet, Scrutiny Management Boards, Full Council, and the Commissioners. This will enable stakeholders to receive regular briefing on observed changes to the forecasts that are from time to time observed.

Risk Assessment & Management

63. The Council has a need to develop structured arrangements to manage risk with regard to strategic and operational dimensions of its operations. The principal risks associated with maintenance of the Council's services within the financial constraints identified in the MTFs and associated MTFP together with headline mitigations are set out in Annex 9.

Summary

64. This document has set out the MTFs and the embedded MTFP and the acceptance and application of these documents can be summarised as follows:

- a. The Council has identified a set of Guiding Principles which will assist in shaping responses to future revenue budget shortfalls.
- b. The Council is aware of the challenging financial pressures that bear on the 2024/25 Budget and beyond and has understood the issues that this presents.
- c. The Council has taken effective action to identify a portfolio of potential savings opportunities in the order of £18m which may be considered in order to balance the 2024/25 Budget shortfall of which £11.988m ongoing savings are recommended to be taken to balance the Draft Budget 2024/25 together with temporary short term reductions of £7m.

- d. It will be key across the years of the MTFS for the Council to maximise funding streams including Council Tax and this should continue – as in previous years – to inform planning assumptions in the MTFS and MTFP.
- e. MTFP Planning assumptions will continue to be refined and reviewed on an ongoing basis; accordingly, the figures contained in this report will continue to change in the Medium term as the forecasts are updated.
- f. The Council has also identified *Capital Planning Principles* to inform capital planning moving forward and has acknowledged a need to review its capital programme methodology in the period ahead.

Recommendations

65. It is recommended that Cabinet.

- a. Approve the MTFS and embedded MTFP as an estimate of the Council's current financial position at January 2024.
- b. Approve the Guiding Principles as framework for financial planning for the period of the MTFS.
- c. Approve the Capital Planning Principles to guide the preparation of the Capital Programme in the years ahead.
- d. Note the planned development of the Transformation Programme to date and through 2024/25 and endorses the extension of the transformational approach to other services of the Council.
- e. Note the Budget Timetable set out in this report.
- f. Approve the submission to DLUHC of a proposal to use flexible use of capital receipts in financial year 2024/25 and to delegate the amendment and final approval of this proposal to the Portfolio Holder for Finance and Interim Director of Finance together with the Assistant Chief Executive.
- g. Approve the onward submission of the Winter 2024 update of the MTFS to the next meeting of Full Council.
- h. Approve the adjustments to fee and charges as set out in Annex 12.
- i. Approve the savings proposals set out at Annex 5.

The Role of Commissioners

On 22 March 2022 the Secretary of State for Levelling Up, Housing and Communities announced an [intervention package](#) and a set of [Directions](#) to ensure Sandwell Council was able to comply with its best value duty under Part 1 of the Local Government Act 1999. These Directions were in-part influenced by the Grant Thornton report following their [Value for Money Governance Review of December 2021](#). The Directions remain in force until 22 March 2024 unless amended by the Secretary of State.

In response to the Directions, the council developed a single [Improvement Plan](#) that combined the actions to address not only the Grant Thornton Review, but also the findings of the [CIPFA Financial Management Review \(January 2022\)](#) and the [LGA Corporate Peer Challenge \(February 2022\)](#). Robust programme management and assurance arrangements are in place to manage the delivery of the Improvement Plan and ensure that it remains a live document. A [revised Improvement Plan](#) was approved by Cabinet in March 2023 to incorporate recommendations from follow-up reviews by [Grant Thornton](#) and the [LGA](#). An [Annual Report](#) was approved by Cabinet in June 2023, setting out the council's improvement journey over the preceding 12 months and the priorities for further improvement during the intervention period.

The Directions of the Secretary of State (March 2022) enable the Commissioners to exercise the following functions:

1. All functions associated with the governance and scrutiny of strategic decision making by the Authority.
2. All functions relating to the appointment and dismissal of persons to positions the holders of which are to be designated as statutory officers, and the designation of those persons as statutory officers, to include:
 - a. The functions of designating a person as a statutory officer and removing a person from a statutory office.
 - b. The functions under section 112 of the Local Government Act 1972 of:
 - i. appointing and determining the terms and conditions of employment of an officer of the Authority, insofar as those functions are exercised for the purpose of appointing a person as an officer of the Authority principally in order for that person to be designated as a statutory officer; and
 - ii. dismissing any person who has been designated as a statutory officer from his or her position as an officer of the Authority

The Commissioners submit a report to the Secretary of State every six months on Sandwell Council's progress in addressing the issues that led to government intervention. In their [letter of June 2023](#), the Commissioners noted that they had seen "*significant progress on the single improvement plan*" since their last report, and that "*substantial progress has also been achieved on nearly all*" of the priorities highlighted in their previous report. In the same letter, the Commissioners stated that they believed the council needed to give particular focus to the following four areas:

1. Developing the strategic capacity of the organisation.
2. Further work on implementation of the culture and values work.
3. A comprehensive transformation programme linked to delivering the Council's MTFs.
- 4.** The 2020/21 accounts approved by auditors and a clear timetable for the approval of the 2021/22 accounts.

The Budget Timetable for 2024/25 Budget

Timeline	Activity	Status
August '23	Budget Consultation feedback received; Star Chambers conducted	Completed
Early October '23	Business case development and review	Completed
15 November '23	Autumn 2023 MTFS report to Cabinet and commencement of next phase consultation	Completed
Nov 2023 –Jan '24	Consultation period on savings opportunities to include residents, businesses and communities.	Completed
January 2024	Budget & Corporate Scrutiny Management Board to consider Draft Budget 2024/25	<i>Completed</i>
February 2024	Cabinet to receive recommendations from B&CSMB and to approve Draft Budget 2024/25 for submission to Full Council	<i>Cabinet scheduled for 7 February and Full Council for 20 February 2024.</i>

Sandwell Council Budget Survey report

Key Findings Report

July 2023



Research objectives and method



In June and early July 2023 M·E·L Research interviewed a randomly selected sample of 1,100 Sandwell residents.

Following last year's budget consultation, in which residents stated that rationalising buildings and assets would be the preferred method to achieve required savings, Sandwell Council set itself savings targets and examined ways to reduce running costs.

This survey offered the opportunity for residents to provide input on their local priorities, and preferences for delivering further council savings going into the budget setting process for 2024/25.

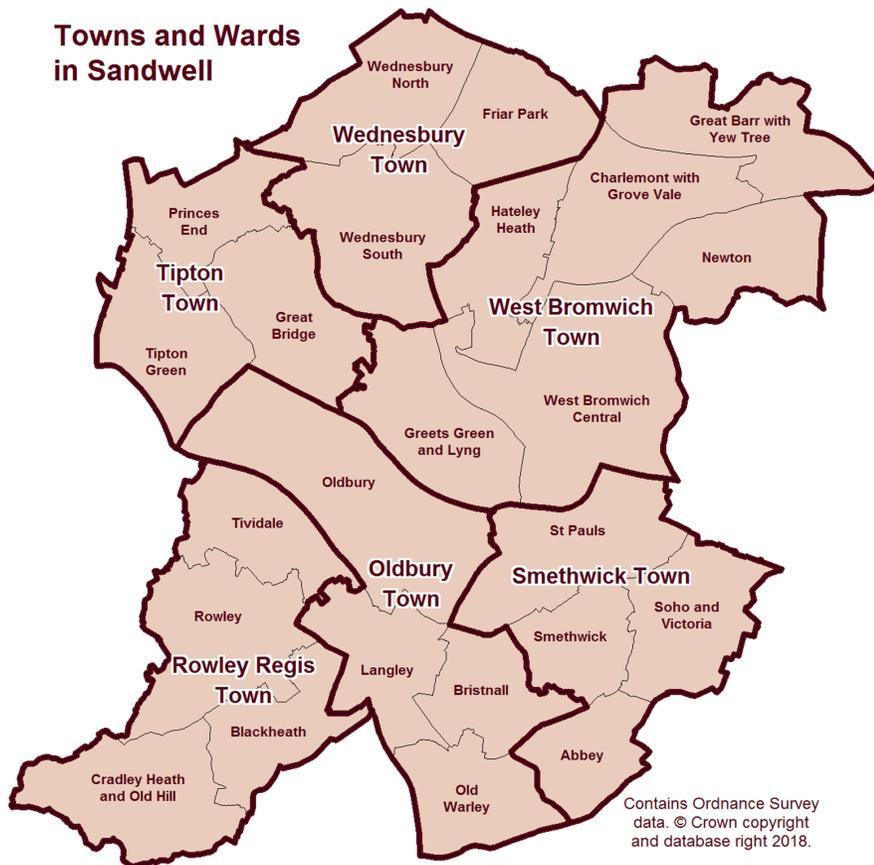


A stratified random locational sampling approach was used. In each ward, Census Output Areas (COAs) were ranked by the Index of Multiple Deprivation (IMD). COAs were then selected at random as sampling points. The number of sampling points selected was proportional to the interviewing target for each ward. All addresses for each COA sampling point were made available to interviewers, with a target of 10 interviews set per sampling point.

At ward level quotas were set by age and gender to ensure that the sample reflected the characteristics of the borough's population. Quotas were set using Census 2021 data.

Spatial Analysis

The sample size of this research does not allow robust analysis at ward level. In order to analyse the data at a more statistically robust geographies, wards have been grouped into towns. These towns, as defined by the table on the right, will be used throughout the analysis.




Town	Ward
Oldbury	Bristnall
	Langley
	Old Warley
	Oldbury
Rowley Regis	Blackheath
	Cradley Heath and Old Hill
	Tividale
Smethwick	Rowley
	Abbey
	Smethwick
	Soho and Victoria
Tipton	St Pauls
	Great Bridge
	Tipton Green
Wednesbury	Princes End
	Friar Park
	Wednesbury North
West Bromwich	Wednesbury South
	West Bromwich Central
	Hateley Heath
	Greets Green and Lyng
	Newton
	Great Barr with Yew Tree
Charlemont with Grove Vale	

Data weighting and confidence level



In total 1100 interviews were completed. While the application of quotas at ward level ensured a diverse mix of residents were interviewed, the final dataset was weighted. This weighting eliminated the effect of differential response rates by geography and between demographic groups so that the resulting data is fully representative of the borough. The final data has been weighted by ward, age and gender, using 2021 Census population data.



The sample size of 1,100 means that this dataset has a maximum confidence level of +/- 2.95 at the borough level (at a 95% level of confidence). This means that we can say with 95% confidence that the responses reported will be no more than 2.95 percentage-points different than if all residents of the borough were interviewed.

Sub-group analysis i.e., comparing responses from particular resident groups or from specific locations within the borough will have higher confidence intervals.

Note on analysis of priorities

- A number of questions within the research design asked respondents to rank priority issues or to place possible council strategies in rank order. In our analysis we have shown the top three choices selected, plus a mean score across the rankings given.
- For the latter the first choice has been given the highest score. So from a list of 5 choices the first choice has a score of 5, the second a score of 4 and so on, with a mean score calculated for each issue/proposal.
- The higher the mean score the greater the public support for that option.
- Please note that because for certain strategic themes a different number of options were presented to respondents (between 4-6) the mean a scores per question/topic should not be compared.



Budget priorities



Contextual information given to respondents



In last year's budget consultation residents said their preferred way for us to achieve the required savings was to rationalise our buildings and assets, we have taken this on board and set a target saving in 2023/24 to look at ways we can reduce the running costs of the buildings that we currently operate from. This includes sharing our space with partners to generate more income and looking at running services from fewer buildings, especially where we have multiple buildings close together.

The Council is facing similar pressure to residents from inflation and rising costs. The cost of living crisis is also creating more demand for some council services. This means that difficult decisions need to be made when the Council sets its budget.

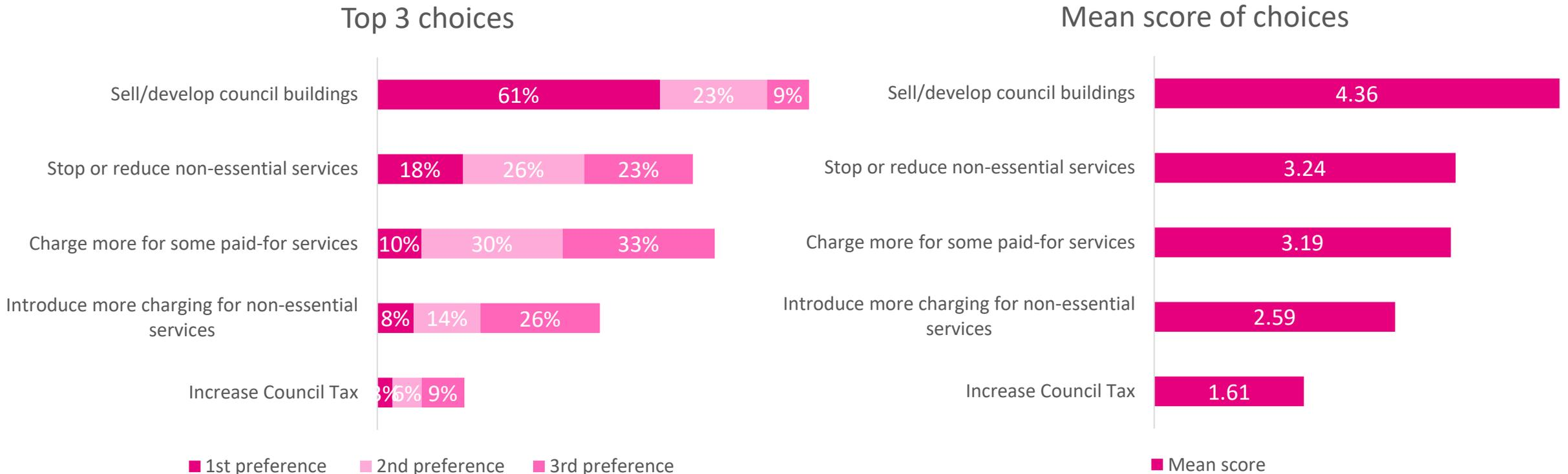
We have identified and delivering savings of over £30m in the last two years and our current Medium Term Financial Plan shows that further savings of around £8m will be needed for next year.

The Council spends around £318m on our day-to-day services, such as refuse collections, street cleansing, providing libraries and leisure centres and our adult and children's social care services. We must meet all our legal requirements but can make choices in how we deliver some of these services.



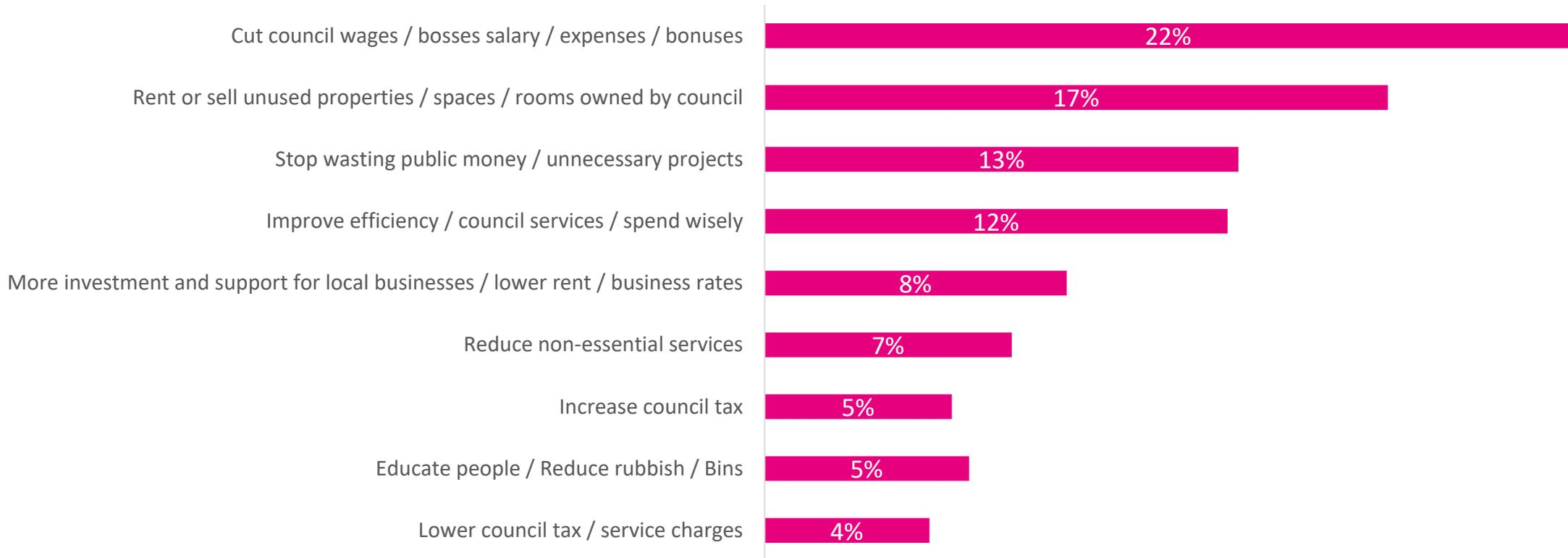
Preferred approach for delivering the Council savings needed

Selling or developing council buildings is the most preferred method of achieving Council savings goals rather than making changes to services or their cost at point of use. Increasing Council Tax, the option that would most directly affect residents financially is the least commonly favoured option.



Suggested approaches for delivering the Council savings needed

Of the 120 residents who provided alternative suggestions as to how budget savings can be achieved, 22% suggested cutting wages of council workers, including reducing bonuses and expenses. 17% proposed renting or selling unused properties and spaces which go unused by the council and 13% suggested the council should be more stringent when deciding which projects to fund.



All residents were presented with the Council's six strategic outcomes and were asked to consider how important these are to them...

Our Strategic Outcomes



THE BEST START IN LIFE FOR CHILDREN AND YOUNG PEOPLE



PEOPLE LIVE WELL AND AGE WELL



STRONG RESILIENT COMMUNITIES



QUALITY HOMES IN THRIVING NEIGHBOURHOODS



A STRONG AND INCLUSIVE ECONOMY



A CONNECTED AND ACCESSIBLE SANDWELL



ONE COUNCIL ONE TEAM

Priorities when considering strategic outcomes

The best start in life for Children and Young People (Theme 1) is the strategic priority most commonly selected as important by residents (34%), followed by strong, resilient communities. Theme 1 is significantly more likely to be chosen by those aged 18 – 34 (44%), those who are struggling financially (35%) and women (38%). The best start in life is however less likely to be a top priority for those 55 -74 (26%) and 75+ (12%). These older age groups are significantly more likely to select Theme 2, People Living and Aging well as a top priority (26% and 48% respectively).



Residents' priorities for Sandwell: detailed analysis

- **Theme 1: The Best Start in Life for Children and Young People** – this theme is most likely to be selected by those aged 18-34 (44%), females (38%), and residents who are economically active (38%) This could be a reflection of these demographics being the most likely to be those who have young families. There is evidence of this within the explanations residents gave for their choices (examples in the next slide). Residents living in Tipton are significantly less likely to prioritise Theme 1 (25% cf. 34%), along with older residents (55-74: 26%; 75+: 12%).
- **Theme 2: People Living Well and Aging Well** – This theme appears to be a more prominent priority in Wednesbury (26%) and among those who are economically inactive (perhaps as a result of being retired – 24%) and understandably, those aged 55-74 (26%) and 75+ (48%). Young people (18-34: 11%; 35-54: 12%) are less likely to prioritise spending in this area, along with those who are financially struggling (14%). Those who prioritised this theme, cited relevance to them as an ageing person as their primary reason for doing so, along with there being an ageing population in their area.

“I'm from that age group”

Theme 2

“I HAVE A CHILD AND SUPPORT SHOULD BE PROVIDED TO HELP GET A GOOD START IN LIFE”

Theme 1

“I have children my own and it's good for our area”

Theme 1

“They should look after the younger generation and for this community too”

Theme 1

“Older generation needs some help and support”

Theme 2

“A lot of cut backs older people need company and somewhere to go and beat loneliness for their own mental health”

Theme 2

“It's good for the health of this community”

Theme 2

“They need a good start especially if they are coming from a different background”

Theme 1

“Young people are the future of this country”

Theme 1

“People are not living well because of the cost of living crisis”

Theme 2

“We have some safety issues, so they should concentrate more for safety and security in this area”

Theme 3

“All are important but safety is more I don't want to be scared in my area”

Theme 3

“There are poor condition of homes currently and need new improved homes”

Theme 4

“Affordable housing is important for this borough”

Theme 4

“The streets were clean and safe years ago they are not anymore and people get mugged”

Theme 3

“They need to spend on the safety and security of this area”

Theme 3

“Safe place leads to safe place for kids, infrastructures will follow”

Theme 3

“We never have had quality homes”

Theme 4

“We need affordable and quality housing services”

Theme 4

“Everything starts at home and having a good home”

Theme 4

“Safe and clean living environment is very important for everyone”

Theme 3

“It's important to feel happy safe and comfortable where we live”

Theme 3

Residents' priorities for Sandwell: detailed analysis

- **Theme 3: Strong, Resilient Communities – A safe, clean and green place to live** – This theme is significantly more likely to be selected as a priority by residents in Tipton (31%) and Smethwick (29%), more so than the overall and the other towns. Those in Rowley Regis are significantly less likely to prioritise Theme 3, (16%). Amongst tenure types, there is little significant variation in the priority given to this theme. The theme is also prioritised by a similar proportion of each age cohort.
- **Theme 4: Quality Homes in Thriving Neighbourhoods** – Theme 4 is the lowest priority theme for residents of Sandwell (7% selected this). Residents in Wednesbury are more likely to consider Quality Homes and Neighbourhoods a priority than residents of other areas (9%), though not significantly so. Residents in Oldbury are the least likely to indicate that Theme 4 is the most important to them.

Residents' priorities for Sandwell: detailed analysis

- **Theme 5: A Connected and Accessible Sandwell – good quality public transport and road networks. Good internet connectivity for residents and businesses** – There is no significant variation between towns in the proportion of residents who prioritise this theme, with between 6% and 8% selecting it as the most important to them. Selection of this theme was done consistently by age.
- **Theme 6: A strong and Inclusive Economy– spending money locally to grow the local economy -** Residents aged 35 -54 are significantly more likely than the survey average (16% cf. 11%) to value a strong and inclusive economy. Male residents are significantly more likely than women (14% cf. 9%) to rate a strong and inclusive as important to them. Perhaps surprisingly, those who are concerned about the cost of living crisis are significantly less likely to consider the economy as the most important theme, as mentioned, prioritising instead giving children and young people the best start in life.

“We need a good network routes”

Theme 5

“Good quality public transport will enable people to get around without congestion and associated air pollution”

Theme 5

“The way the economy is at the moment something needs to be done”

Theme 6

“Continuous growth if we haven't got that how are we going to live”

Theme 6

“It will benefit everyone locally”

Theme 6

“Good road network is very important for a better economy”

Theme 5

“It means we are able to our of Sandwell for work and education more easily”

Theme 5

“Mainly because the community will be a better place”

Theme 5

“We can build a strong economy it's going to help children”

Theme 6

“Money will stay in this area and can use for the local community”

Theme 6

“Encourages people to invest and look after property”

Theme 6

“We need a better condition of roads and a bigger network of buses”

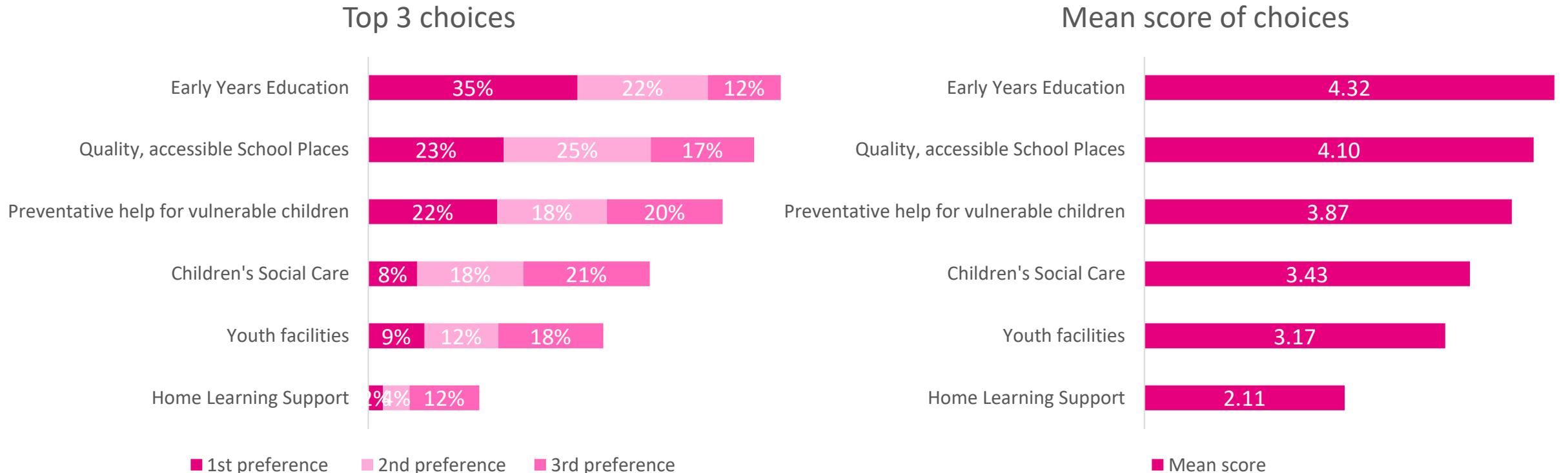
Theme 5

**Theme 1: The best start in life
for children and young
people**



Priorities within Theme 1: the best start in life for children and young people

All residents were asked for their top priorities within each strategic theme, regardless of which theme they considered to be most important. Within Theme 1, early years education (4.32), quality and accessible school places (4.10) and preventative help for vulnerable children (3.87) are the service areas most commonly favoured. Home learning support was least commonly chosen as a priority by residents.



Theme 1: The best start in life for children and young people – notable variations in opinion



Theme
1

Looking specifically at those who earlier selected Theme 1 as most important, this group are even more likely than the total sample to rank early years education as their 1st priority (41% cf. 35%). Otherwise, the Theme 1 priorities among this sub-group of residents is similar to the overall sample, with home learning support least commonly prioritised along with youth facilities.



Those aged **18 to 34** are significantly more likely than the total sample to select early years education as their top priority (44% cf. 35%). This age group are also more likely than the overall to prioritise home learning support, though this is still their lowest priority.



Early years education is consistently the first choice in residents living in all five towns. However, beneath this there is slightly stronger support for quality and accessible school places being the top priority within Smethwick and Tipton.

Theme 2: people live well and age well

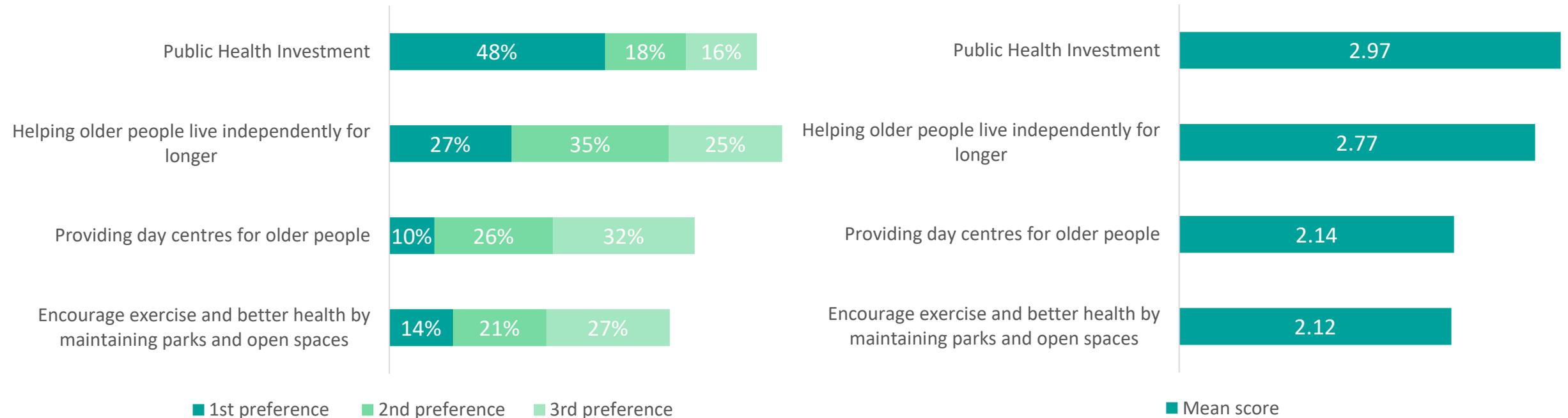


Priorities within Theme 2: people live well and age well

When asked for their priorities within Theme 2, residents most commonly chose Public Health Investment in their top 3, followed by helping older people to live independently for longer and providing day centres for elderly people. Public Health Investment is almost twice as likely to be chosen as a top priority than helping older people live independently for longer (48% and 27% respectively). Encouraging exercise and better health via parks and open spaces is the lowest priority for residents, with only 14% considering this the top priority.

Top 3 choices

Mean score of choices



Theme 2: People Live Well and Age Well – notable variations in opinion



Theme 2

While public health investment has the most support overall within this Theme, among residents who consider **helping residents to live and age well as the most important theme**, the top priority based on mean is 'helping older people to live independently' (2.95). 35% of this group consider this as the top priority, significantly higher than the overall population (27%).



Younger residents are significantly more likely than older residents to prioritise public health investment (18 – 34: 3.27; 75+: 2.57). Older residents are more likely to support budget spending on helping older people to live independently ahead of public health investment. Men and women prioritise the options similarly, with the exception of men being significantly less likely than women to prioritise providing day centres for elderly people (men: 2.09, women: 2.20).



Residents in **Smethwick** have slightly different priorities to the overall, considering encouraging exercise as a higher priority than providing day centres (2.39 compared to 2.12 in the overall).

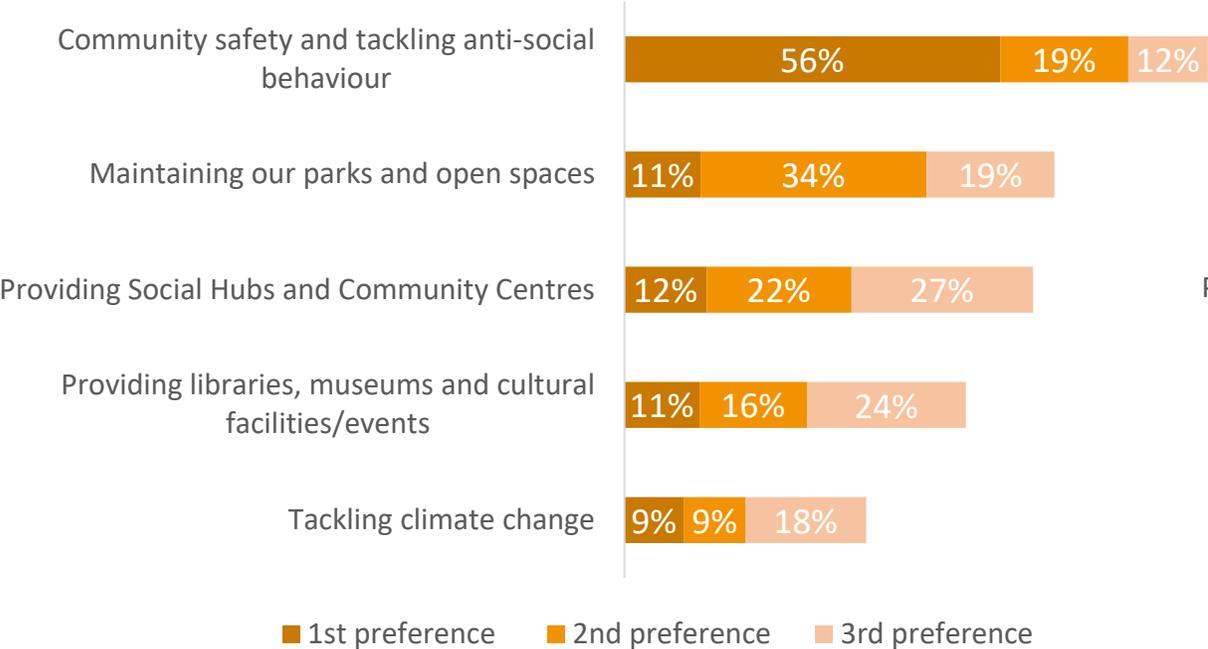
Theme 3: strong, resilient communities



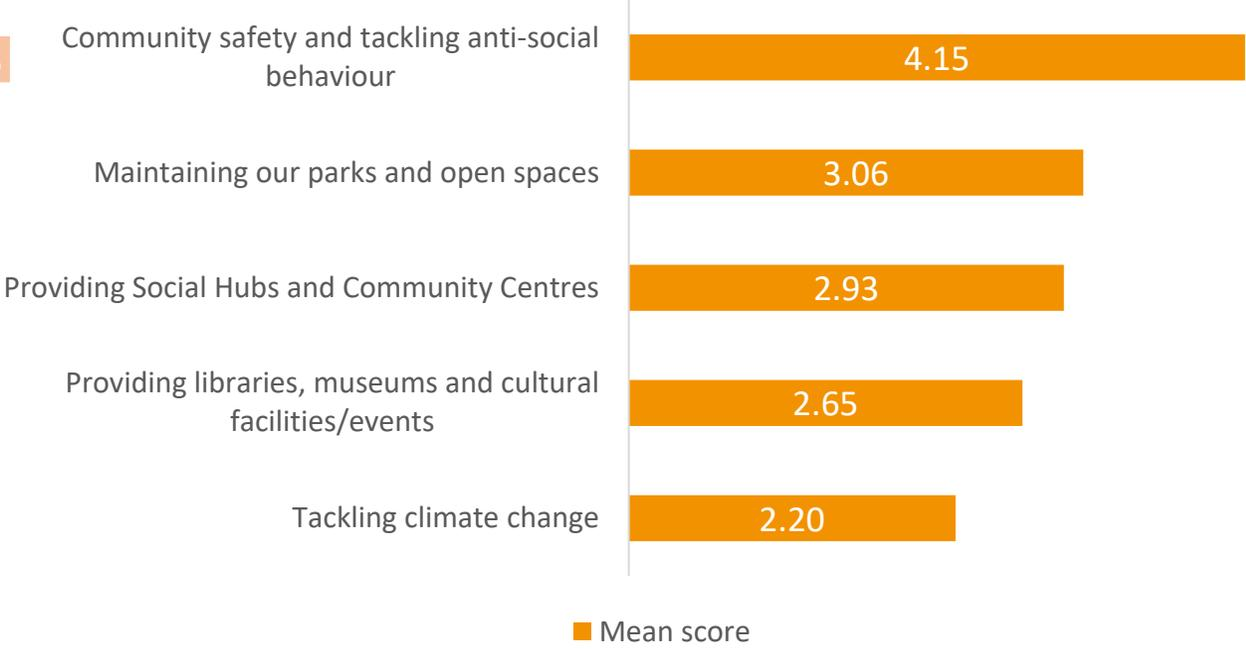
Priorities within Theme 3: strong, resilient communities

When considering detailed choices within Theme 3, community safety and tackling anti-social behaviour is most likely to be considered a top priority by residents (4.15). Over half chose (56%) this as their first choice, providing a clear message that this is a priority issue. In the context of this Theme, maintenance of parks and open spaces is a priority, whereas this did not seem to be the case in the context of improving public health (see slide 22).

Top 3 choices



Mean score of choices



Q6. Theme 3: Strong, Resilient Communities : Please select your highest priority from this list and then put the others in order of priority from high to low. Unweighted sample base: 1100

Theme 3: Strong, Resilient Communities – notable variations in opinion



Theme 3

Among residents who **selected Theme 3 as most important to them** community safety is the key priority, with 69% of this group selecting this as their top priority compared to 56% of all residents. Residents who consider Theme 3 as most important rank the options in the same order as the total sample.



Ranking of priorities is largely consistent across different demographic groups, mirroring the overall results, with community safety and tackling ASB the top priority and tackling climate change the lowest priority. **Residents aged 35 and above** are likely to feel more strongly that community safety should be a priority with approximately 60% of each of these cohorts selecting this as the top priority compared with 49% of those **aged 18 – 35**.



Whilst community safety is consistently the top priority across towns in Sandwell, there is some spatial variation in the lower order priorities. **Oldbury, Wednesbury and Tipton** residents consider Providing Social Hubs and Community Centres as a higher priority than the survey average (with this the second highest scoring priority by mean for these areas, above maintaining parks). Whilst **Smethwick** residents chose a ranking of priorities that was consistent with those chosen by all residents, they are more likely to consider community hubs the lowest priority (23% cf. 14%).

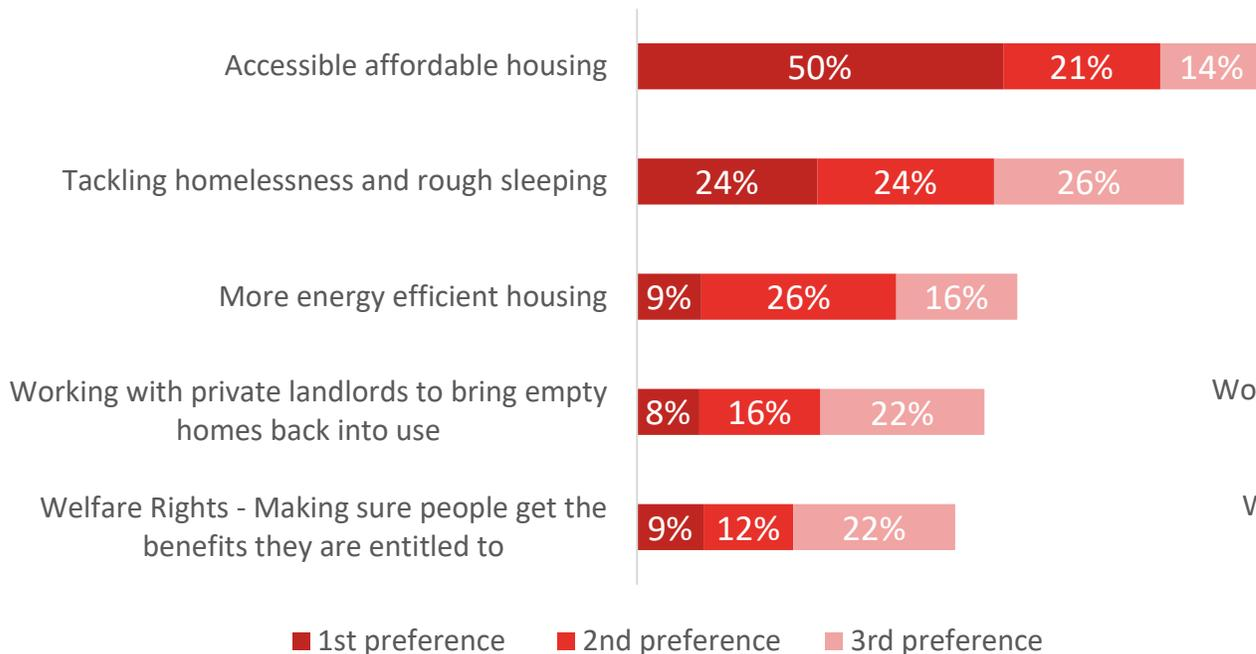
Theme 4: quality homes in thriving neighbourhoods



Priorities within Theme 4: quality homes in thriving neighbourhoods

Within Theme 4 accessible affordable housing is the top priority for Sandwell residents, with approximately 85% considering this a top 3 choice, and 50% considering this the ultimate priority. Tackling homelessness and rough sleeping is also important to residents, though to a lesser extent than affordable housing. Welfare rights are much less of a priority. More energy efficient housing and working with private landlords on empty homes are considered to be of relatively similar importance to residents.

Top 3 choices



Mean score of choices



Theme 4: Quality Homes in Thriving Neighbourhoods - – notable variations in opinion



The priorities of residents who earlier **selected Theme 4 as the most important** mirror those chosen among the overall population. Among this group affordable housing is the top priority, even more so than among all residents (64% selected this as their first choice cf. 50%).



The ranking of priorities within Theme 4 is largely consistent across demographic groups, with accessible affording housing a priority for all. **Those aged 18 to 34** are likely to feel more strongly that accessible affordable housing is the ultimate priority (57% cf. 50%).



Residents in **Oldbury** are less likely to rank more energy efficient housing as a priority, with this being considered a priority by a lower proportion of residents in this area than working with private landlords and welfare rights. Residents in **Rowley Regis** are more likely to consider homelessness and rough sleeping a top priority compared to the total sample (31% cf. 24%).

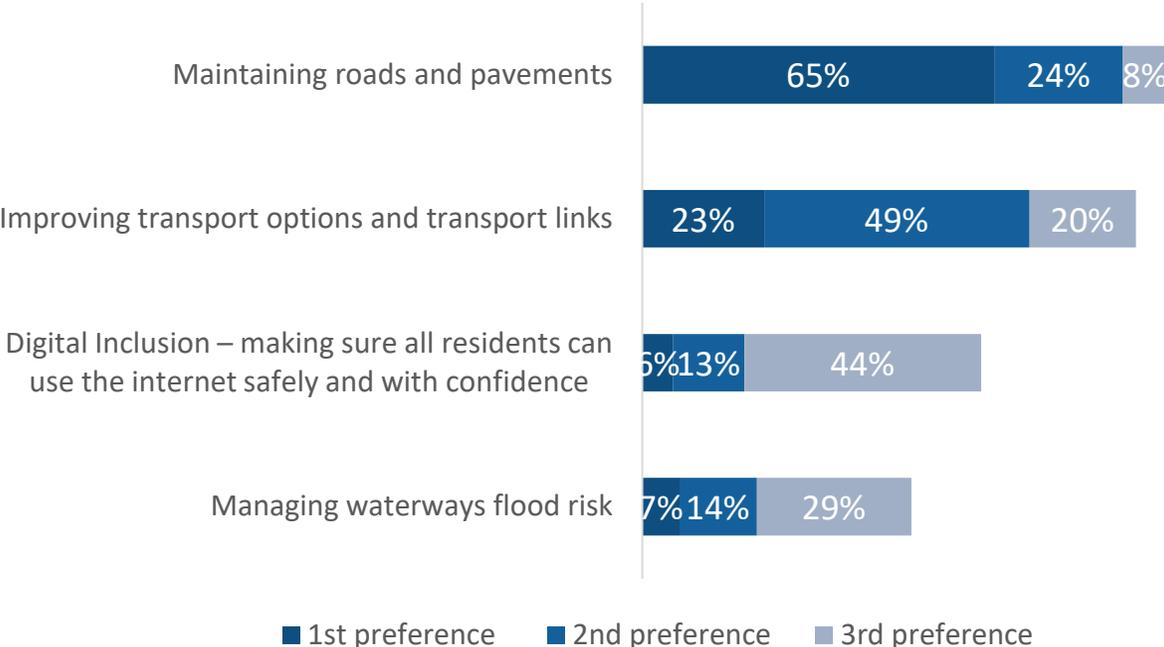
Theme 5: A connected and accessible Sandwell



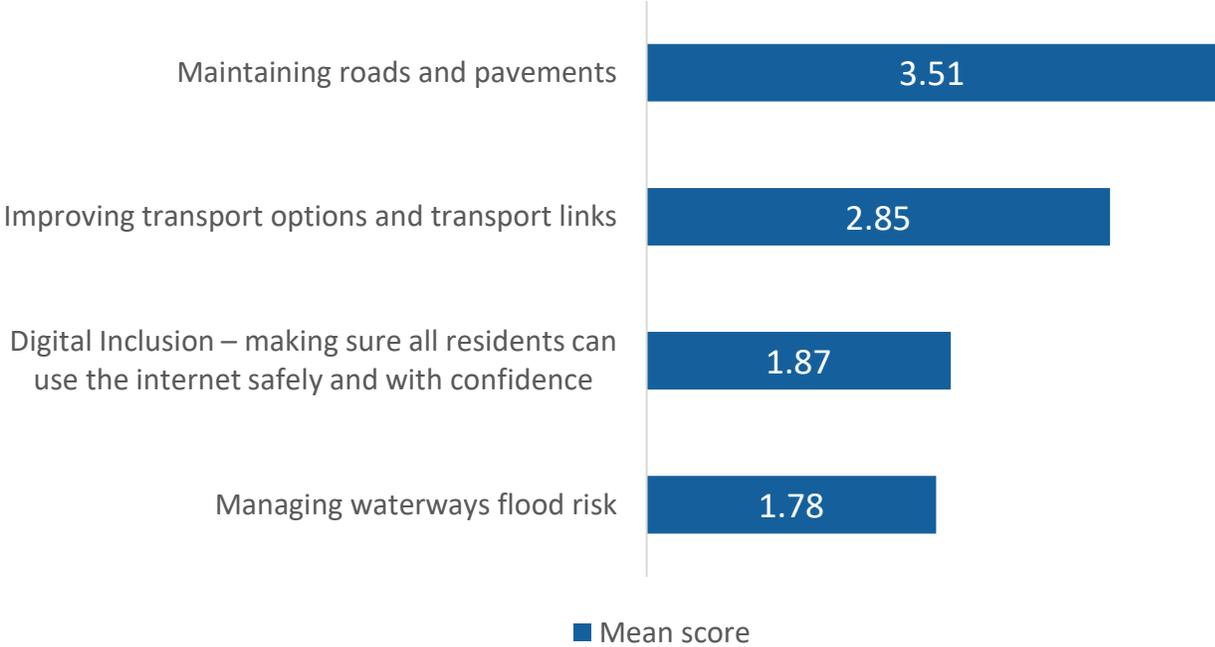
Priorities within Theme 5: a connected and accessible Sandwell

Within Theme 5 maintenance of roads and pavements is the dominant priority, with nearly two-thirds (65%) choosing this as their highest priority. Improving transport links is the second highest priority, with nearly half of residents (49%) choosing this as their second priority. Managing waterways flood risk is least commonly considered a priority within this Theme.

Top 3 choices



Mean score of choices



Q8. Theme 5: A Connected and Accessible Sandwell: Please select your highest priority from this list and then put the others in order of priority from high to low. Unweighted sample base: 1100

Theme 5: A Connected and Accessible Sandwell – notable variations in opinion



Residents who earlier **selected Theme 5 as the most important** chose maintaining roads and pavements as the top priority (43%), albeit to a significantly lesser extent than the all residents (65%). Those suggesting a connected and accessible Sandwell is the key strategic priority for them, are equally likely to consider improvement of transport options and links as their ultimate priority (44%) alongside the maintenance of roads and pavements.



Residents' **aged 75+** are less likely to consider digital inclusion a priority, with 51% of these residents ranking it as the lowest priority, the highest proportion of any age cohort to do so.



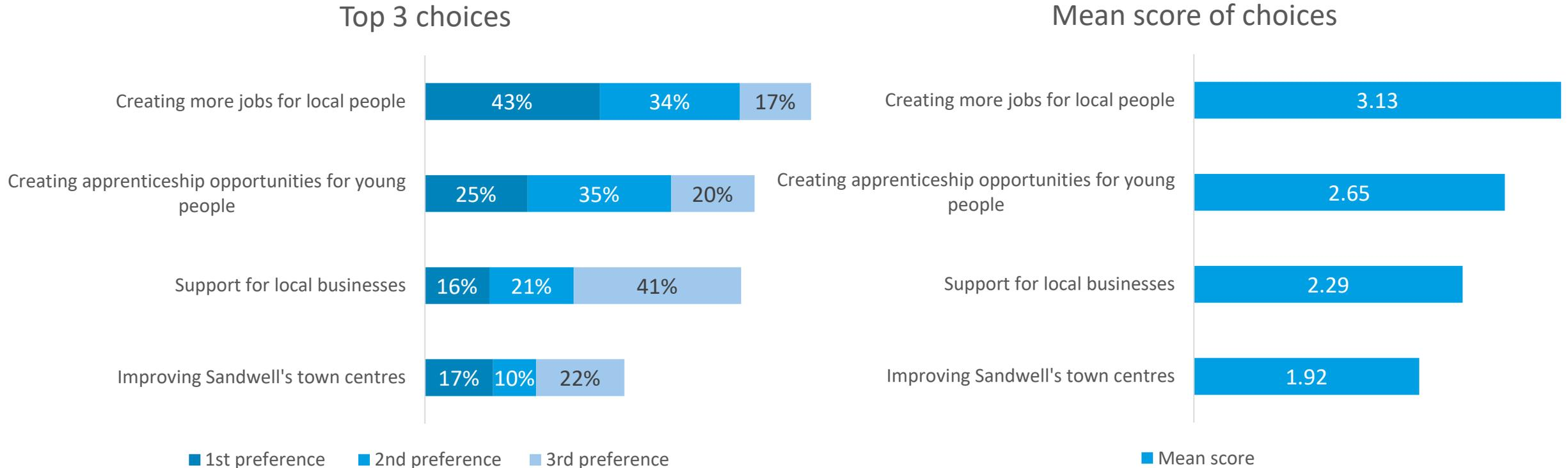
Improved transport options are most commonly chosen as a top priority by residents of **Wednesbury** (57%) and **Smethwick** (54%). Residents in **Tipton**, consider managing waterway flood risk as a top priority more often than those in other areas (15% cf. 7%), suggesting that this may need to be considered more in relation to this town, despite being the lowest ranked priority overall.

Theme 6: A strong and inclusive economy



Priorities within Theme 6: a strong and inclusive economy

Within this Theme creating jobs for local people is the highest priority for Sandwell residents, with two in five (43%) selecting this as their top priority and a further third ranking this second. Improving Sandwell's town centre is the lowest priority in this question context of improving the local economy.



Theme 6: A strong and inclusive economy – notable variations in opinion



Residents who earlier said that **Theme 6 was the most important to them** most commonly prioritise job creation followed by creating apprenticeship opportunities.



Residents aged between 55 -74 are significantly more likely to prioritise the improvement of Sandwell's town centres with 24% considering this their top priority (cf. 17%). This age group are significantly less likely to consider creating jobs as their top priority (34% cf. 43%). This pattern is reversed amongst **those aged 18 – 34** who are significantly more likely to prioritise job creation (47%) at the expense of improving town centres (12%).



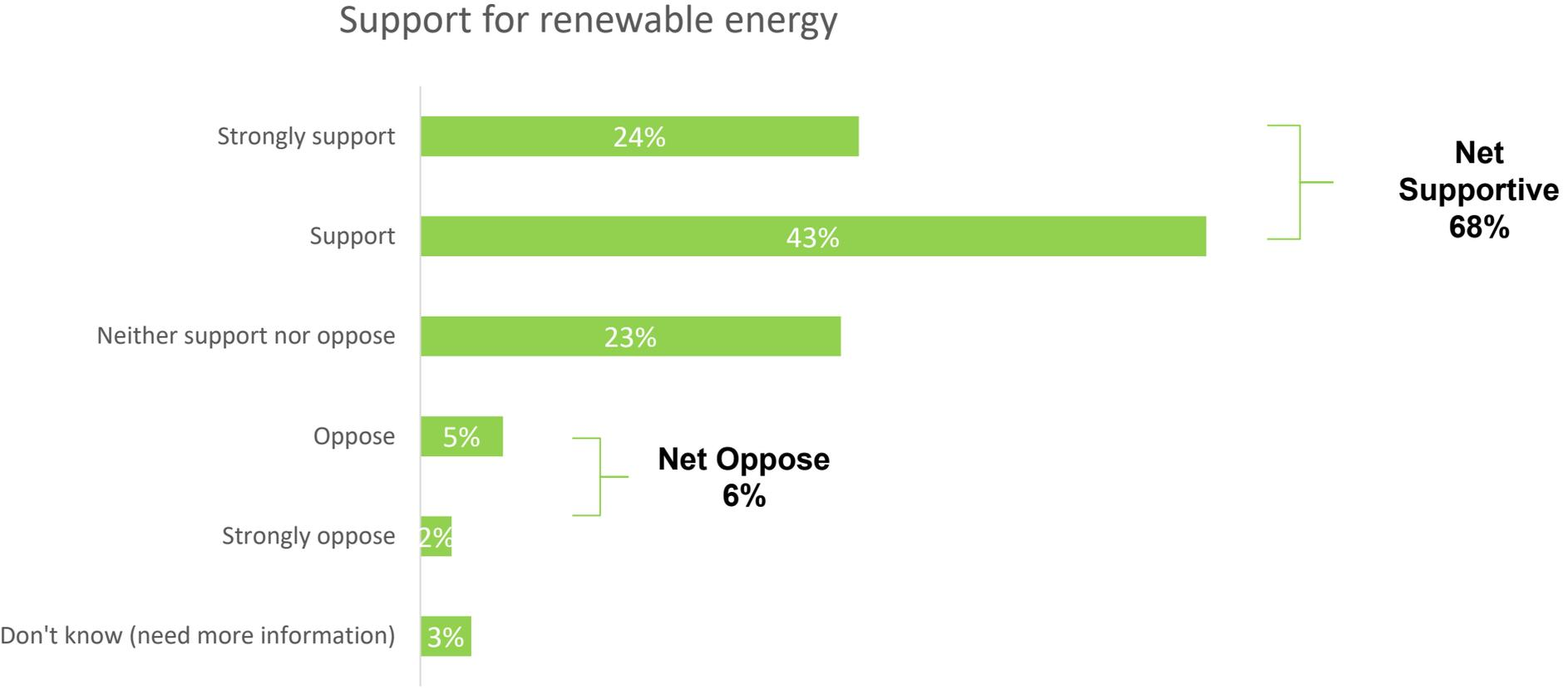
By area, **Tipton** is most likely to advocate for supporting local businesses (2.38), significantly more so than the average and **Wednesbury** (1.87) and **Oldbury** (1.62). Across all areas, creating more jobs is consistently a top priority, indicating a desire for this to be area of focus.

Alternative energy



Support for renewable energy generation...

Two-thirds (68%) of residents actively support Sandwell Council exploring renewable energy generation opportunities, with a quarter (24%), strongly supporting such measures. Opposition is low with only 6% stating they are opposed. Please note that the question wording mentioned both energy security and tackling climate change as the rationale for this approach.



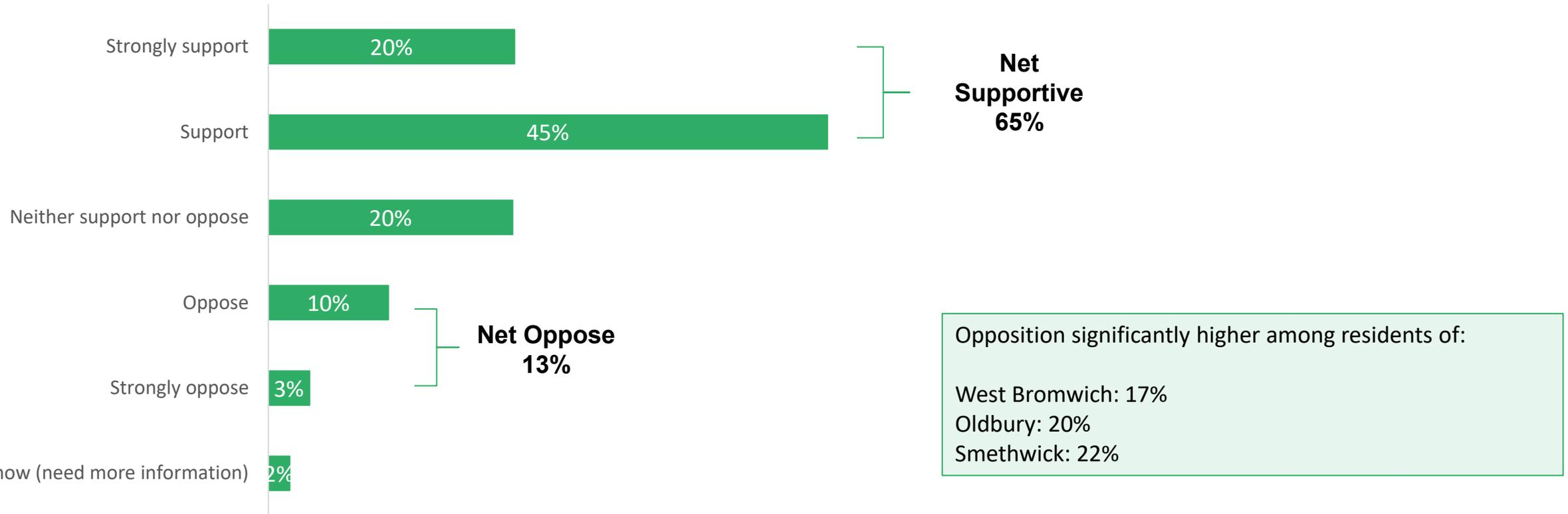
Q10. How supportive are you of the Council looking at opportunities to generate more renewable energy i.e. solar, to help tackle climate change and build greater energy security for its communities?
Unweighted sample base: 1100

Rewilding



Residents' support for rewilding

Support for rewilding some areas of Sandwell's parks and open spaces is expressed by two-thirds of residents (65%), including one in five (20%) who strongly supporting this approach. In total 13% oppose rewilding in Sandwell's parks and open spaces.

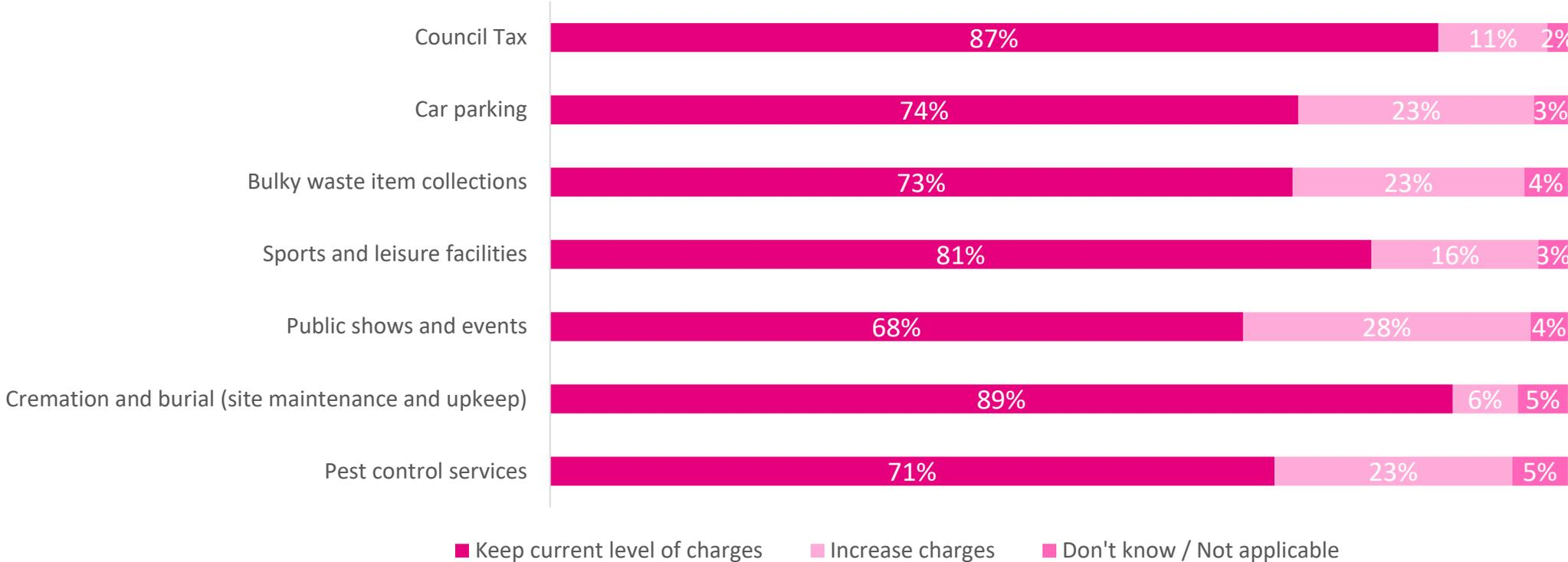


Service Changes



Paying more for Council services

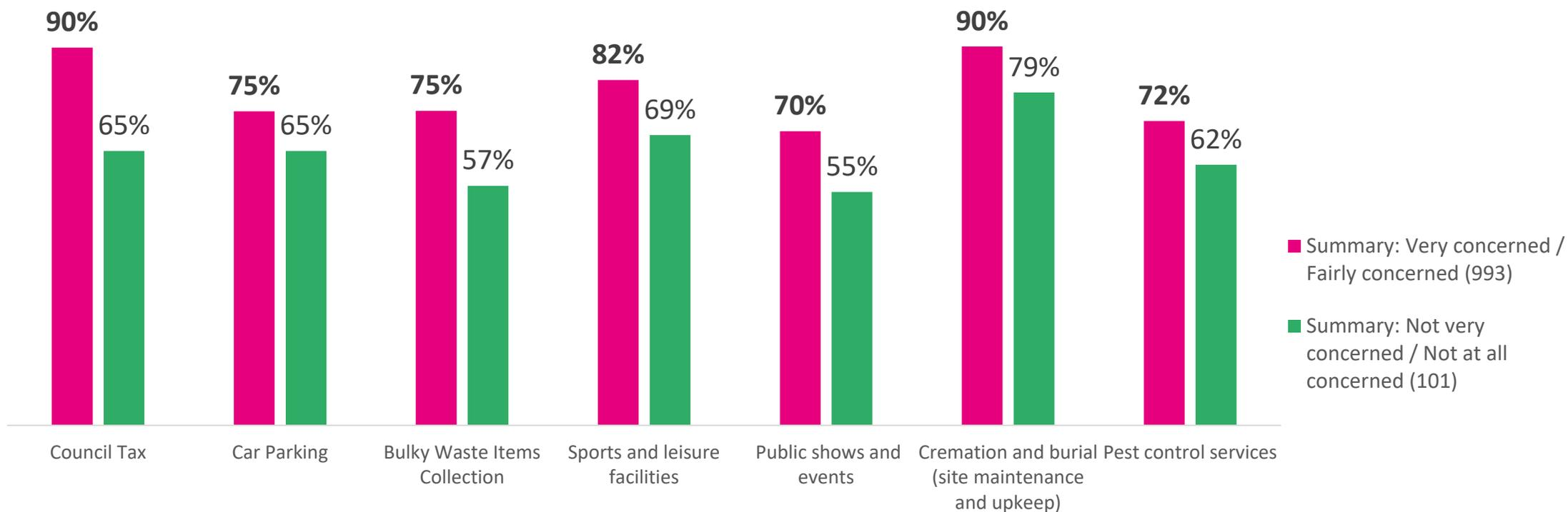
Generally speaking, the majority of residents would prefer not to see changes to service related charges, with more than two-thirds stating that current charges should stay the same for each service. The most acceptable increases to service charges would be for public shows and events (28%) and for use of pest control services (23%), although even for these a majority remain opposed.



Summary: Q12. Taking into consideration the financial challenge the Council is facing, and in order to set a balanced budget and limit any reductions to services, which of the below would you be prepared to pay more for?
Unweighted sample base: 1100

Views on charging for services based on current financial circumstances

Perhaps unsurprisingly, given the current cost of living crisis, those who are **fairly or very concerned about their financial situation** are more likely to oppose the increase of service charges.



Summary: Q12. Taking into consideration the financial challenge the Council is facing, and in order to set a balanced budget and limit any reductions to services, which of the below would you be prepared to pay more for?
Base Sizes in Chart Legend

Views on Council Tax increases

87%
Keep the Same

11%
Increase Charges

2%
Don't Know / Not
Applicable

Support for keeping the same higher among:

- Social Renters – 93%
- Private Renters – 91%
- Females – 90%
- Fairly / very concerned about cost of Living – 90%

Support for an increase is higher among:

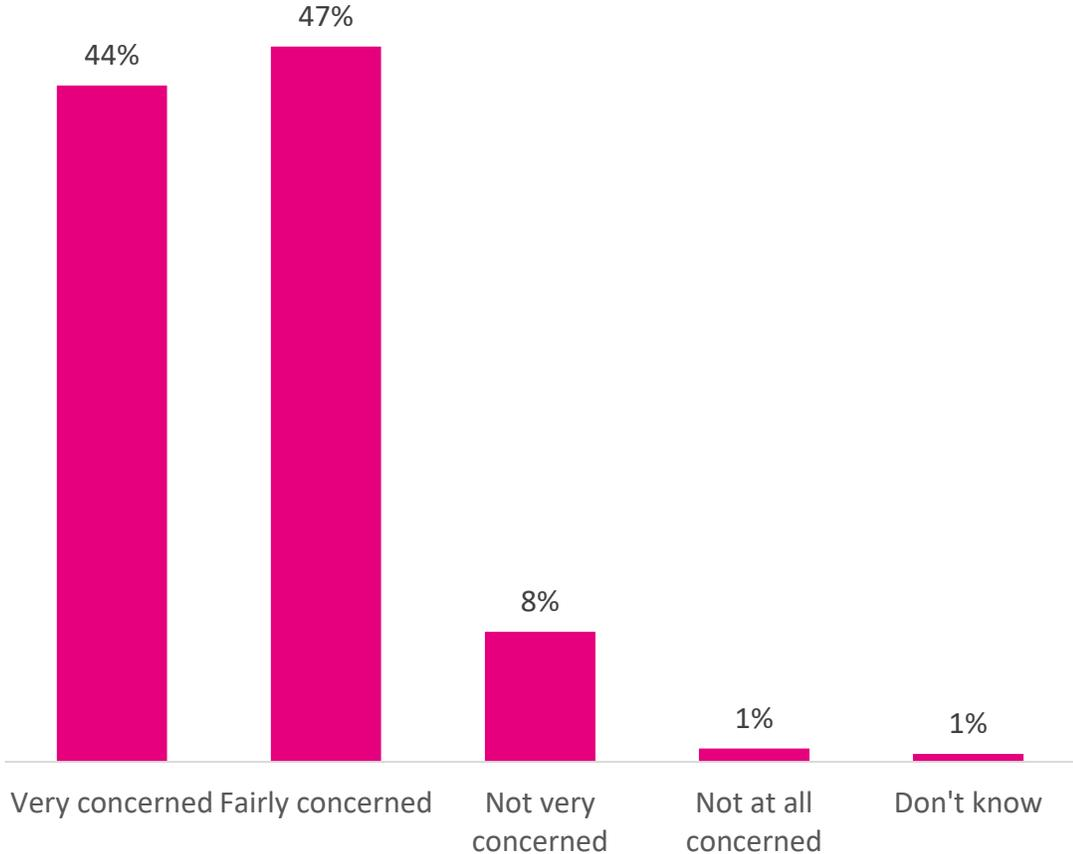
- Those not very concerned about the cost-of-living crisis – 33%
- Those aged 75+ - 19%
- Homeowner - 17%
- Male – 15%

- Council Tax is the thing that residents most emphatically want to stay the same (87%).
- Younger cohorts are less supportive of increases in Council Tax charges than those aged 75+. Residents who are aged 75 and over are significantly more likely than the average to be willing to accept council tax increases (17%).

Financial Security



Concerns about the cost of living

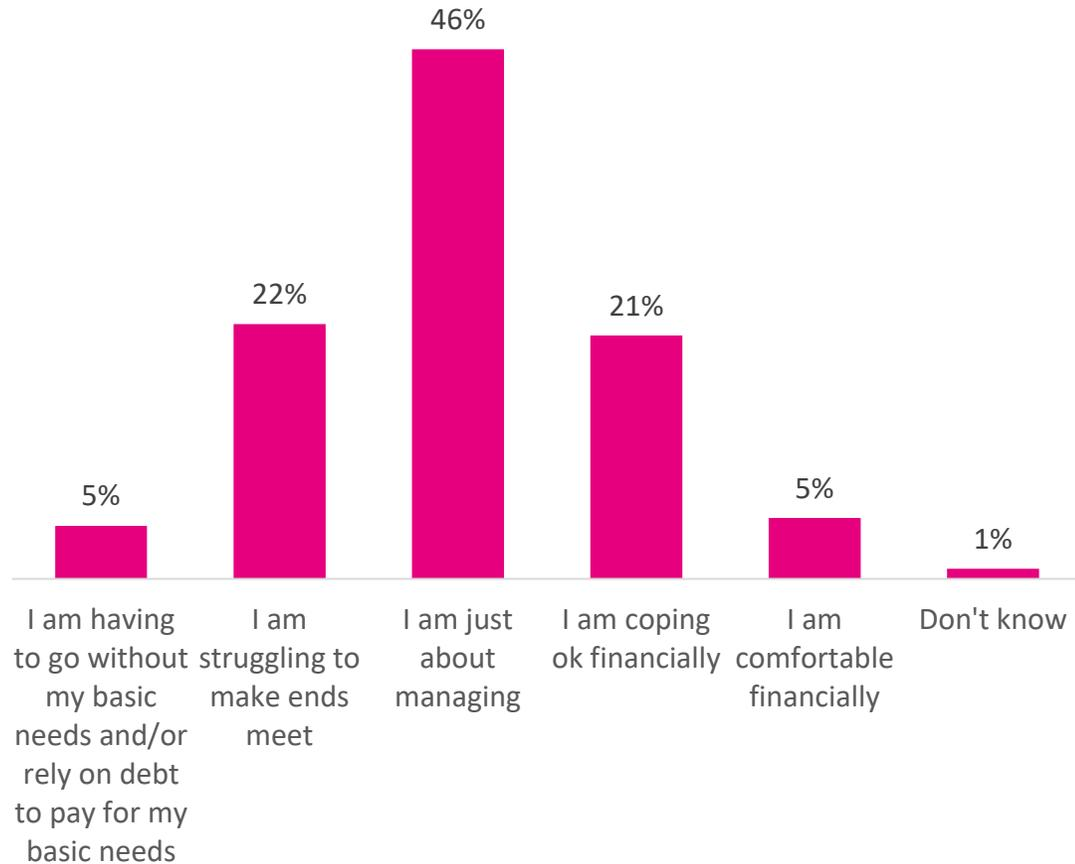


- To put residents' views on how Sandwell Council sets its budget in 2024/25 into context, two questions were asked regarding personal financial circumstances.
- Nine in ten residents in Sandwell are at least fairly concerned about the current cost of living. Within this, two in five residents (44%) give the most extreme response of 'very concerned'. This demonstrates that the council's choices will have to be made when there is a heightened sensitivity to impacts upon household budgets.
- Concern about the cost of living is prevalent in all age groups, although older residents more commonly state that they are not very or not at all concerned about the current cost of living (75+: 18%; 55 -74: 13%).



Q13. Thinking about you and your household, how concerned are you about the cost of living at the moment?
Unweighted sample base: 1100

Residents' financial security



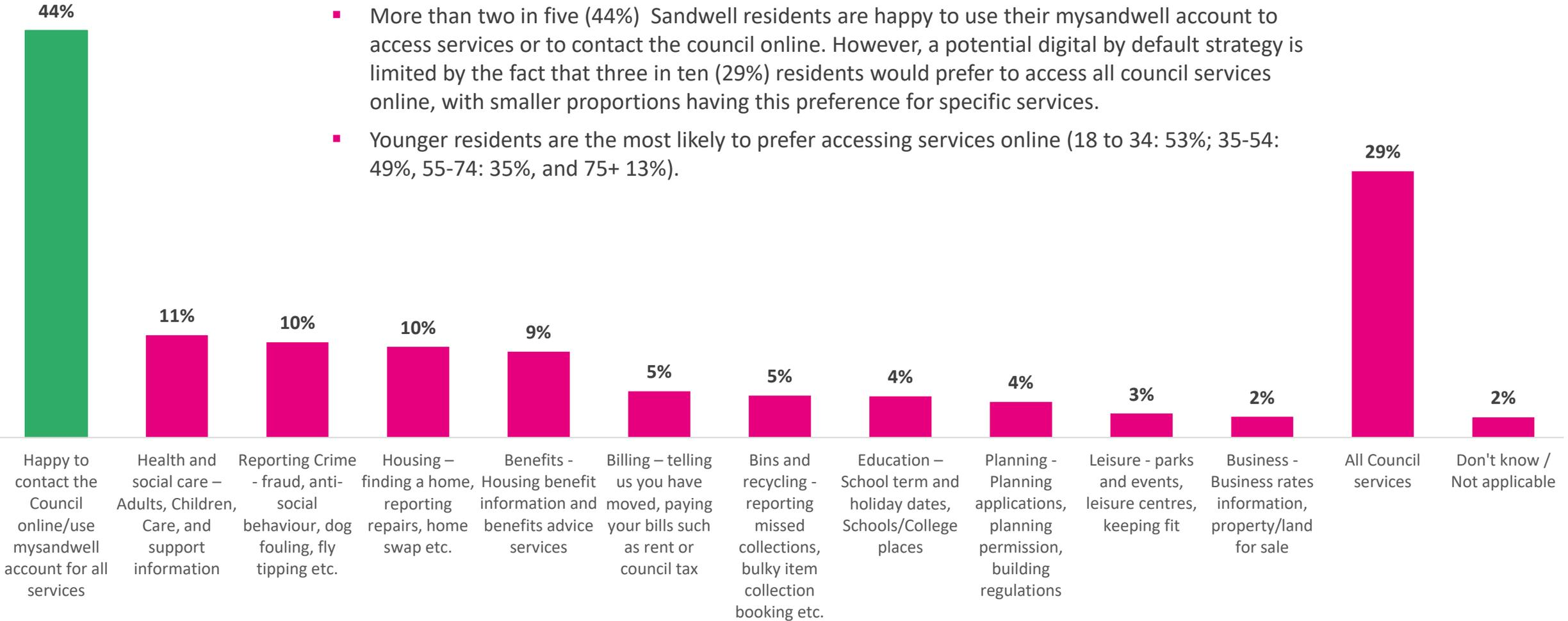
- Approximately one quarter of Sandwell residents say that they are currently struggling to make ends meet (22%) or are having to go without basic needs (5%).
- This level of financial vulnerability has potential implications not only for the potential of the council to leverage extra revenue from Council Tax and service related charges, but also on future service demand.
- Regarding the strategic themes discussed in this report, residents who are going without or struggling are significantly more likely to prioritise Theme 1 – providing the best start in life for children and young people (42% chose this).

Contact Preferences



Preferred methods for accessing services

Are there any services that you would prefer to access in-person or on the telephone, rather than online/using mysandwell account?



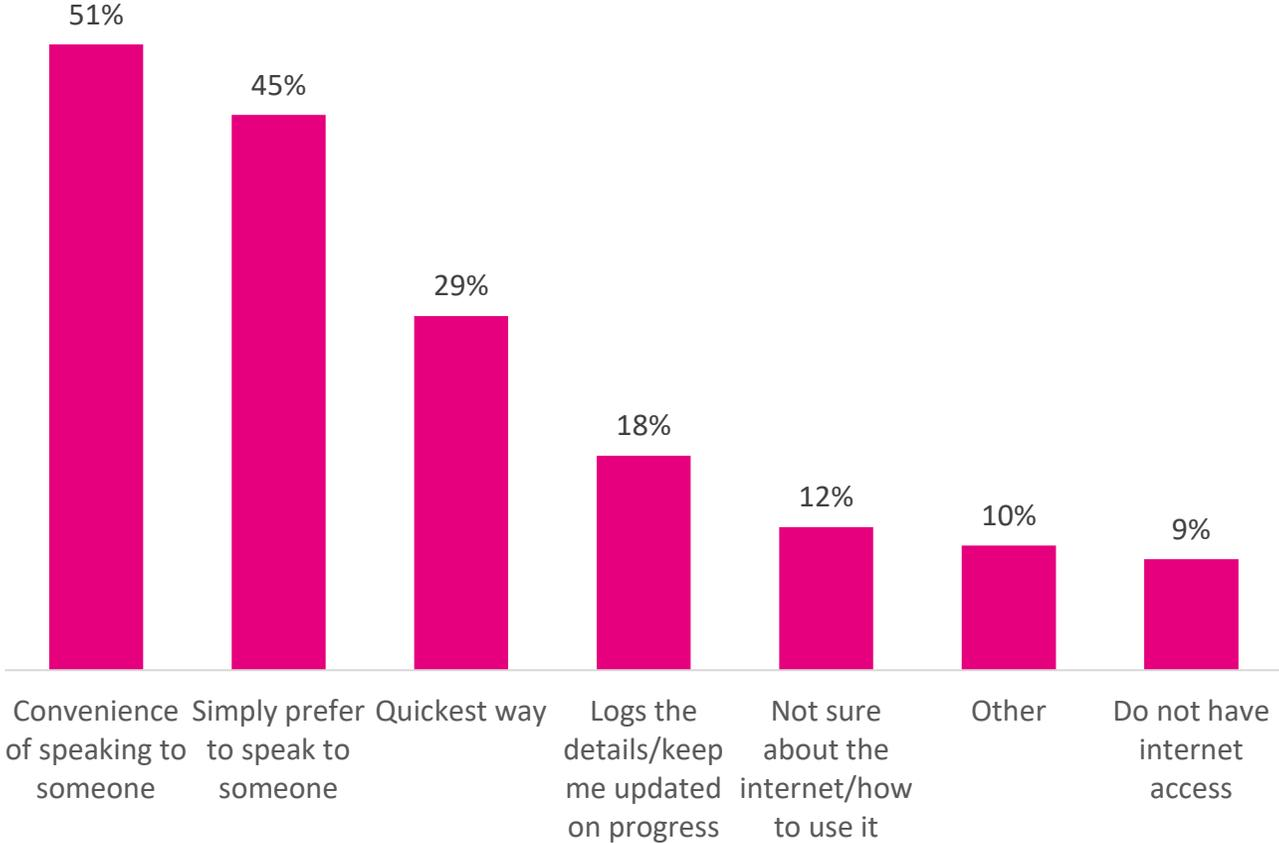
- More than two in five (44%) Sandwell residents are happy to use their mysandwell account to access services or to contact the council online. However, a potential digital by default strategy is limited by the fact that three in ten (29%) residents would prefer to access all council services online, with smaller proportions having this preference for specific services.
- Younger residents are the most likely to prefer accessing services online (18 to 34: 53%; 35-54: 49%, 55-74: 35%, and 75+ 13%).



Q15. Are there any services that you would prefer to access in-person or on the telephone, rather than online/using mysandwell account?
Unweighted sample base: 1100 More than one response possible.

For those who would prefer to contact by telephone or in-person...

Why would you prefer to contact the Council in-person or by telephone?



- Residents who prefer to contact by telephone or speak to someone face to face, most frequently cite the convenience of speaking to someone (51%) and simply preferring to speak to someone as the reason why they prefer to do so (45%). On the basis of these responses, it is service quality, ease and speed that drive these preferences much more so than a lack of digital skills (12%) or internet access (9%).



Diversity and inclusion issues



Variations in response by ethnic origin

- Within the budget survey residents were asked to state their ethnic origin. Looking at the responses given by those who are White, those who have a Mixed ethnic origin, those who are Asian/Asian British and those who are Black/Black British there is no consistent variation in the responses given/the priorities chosen.
- The order of strategic properties chosen is largely consistent among each ethnic group. Whilst Theme 1 remains the top priority for Asian/Asian British residents, this group are significantly more likely to prioritise Theme 3: Strong, Resilient Communities – A safe, clean and green place to live (34% cf. 23%), and as a result significantly less likely to prioritise Theme 2: People Living Well and Aging Well (9% cf. 18%).
- Black/Black British residents are significantly more likely to prioritise Theme 4: Quality Homes in Thriving Neighbourhoods (15% cf. 7%). This shows that there is some variation in priorities in different communities, which the council must be sensitive to when making budgeting choices.
- Non-white residents are significantly more likely to oppose Council Tax increases. This may be related to their higher concern about the current cost of living crisis. That 95% of Asian / Asian British and 94% of Black British residents' feel fairly or very concerned about the cost-of-living crisis suggest that financial resilience may be lower among these communities.

Formal Consultation Undertaken for Potential Changes to Discretionary Services

Summary of Responses

Purpose

This report sets out the methodology used to capture the views of residents and representatives of communities across Sandwell on the savings options put forward by the Council to address the anticipated budget shortfall of £13m (as at 15 November 2023). The report also sets out the results of the consultation activity, with a summary of key headline views from across all focus groups before setting out the detailed responses from each group.

Methodology

A basket of savings options totalling £18m for 2024/25 was set out in the Medium-Term Financial Strategy Autumn 2023 Update as reported to Cabinet on 15 November 2023. These savings options were shared with focus groups which represented residents and communities across Sandwell, and their views sought on whether the Council should adopt these options and what impact they could have.

The focus groups were held as follows:

Focus Group	Date	In person / online	Number of Participants
Residents	21 and 27 November 2023	Online (at preference of participants)	9
Children and Young People (SHAPE Forum)	30 November	In person	7
Voluntary and Community Sector Organisations	7 December 2023	In Person	9
Business Ambassadors	11 January 2024	In Person	13

An online survey was also conducted during this period, open for responses from 20 November 2023 to 2 January 2024. At close of the survey, the Council had received 416 responses.

Key Headlines

Whilst the number of participants in the focus groups and online survey do not represent a statistically representative sample of Sandwell's, the comments made by the different groups provide a useful insight into the views of different communities across the borough. The following points are a summary of the consistent themes which arose in the focus groups and online survey:

- Residents and representatives of the business community who participated in this exercise were largely unaware of budget challenge facing the Council, but accepted savings needed to be made.
- Voluntary and Community Sector organisations were more aware than residents of the Council's financial position, and also recognised savings are required.

- Selling or renting out assets was supported as good way to make savings, as per the previous budget consultation activities. Communities expressed a preference for being more involved in determining the future of locally important or culturally significant assets.
- There was support for reducing the number of leisure centres in the borough, as long as easy access to centres was retained
- Increases in charges for businesses and development or where there is choice in using the service were supported, more so than increases in charges for services to vulnerable people
- Respondents would like to see events covering their costs rather than being subsidised by the council, as well as sponsorship by local businesses being explored
- There was strong support for improving efficiency of support services, use of Council fleet and focus on prevention and early intervention across all focus groups
- Green spaces in Sandwell are popular and valued – residents would like to see improvements in grounds maintenance, especially in parks and street cleansing
- Concerns shared that changes to waste management approaches will see an increase in littering, anti-social behaviour and fly tipping
- Support for savings from promoting independence and transformation of adult social care, providing care needs were met
- Respondents were keen that cuts across the board did not adversely affect residents who may be vulnerable, elderly or on low incomes
- There is a need to communicate more with residents on what changes will be made and the impact on residents.

Residents

Two focus groups were conducted in November 2023 – participants were invited from the respondents to the Budget Consultation Survey conducted in Summer 2023. Participants were contacted by email and phone to boost recruitment, and an incentive was offered for participating in the focus group. The events were conducted online at the request of the participants to encourage attendance. In total nine residents participated - six female residents and three male residents of varied ages, ethnic origins and employment status. Residents were from Tipton, Wednesbury, West Bromwich, Smethwick and Rowley Regis. No residents from Oldbury attended the focus groups.

Key messages

- Residents were largely unaware of the budget challenge facing the council, and whilst as one resident admitted, everyone would prefer no changes in services, it was recognised that there would need to be changes to make the required savings.
- Reflecting the budget survey findings (May 2023), residents in the focus groups agreed that selling assets was a good way to make savings, if there are other council buildings that can be used in the area, this included selling older leisure centres with the provision of newer centres in the borough.
- There were discussions however, as to whether it would be better to rent out unused buildings for a more sustained income. Here, residents were typically thinking of more medium and longer term income, rather than the need to make savings for the 2024/25 budget.
- Residents in the group were most open to changes in charges where a service was seen as “optional” such as marriage registration or attending events; or where a service suggested a higher level of income for example planning costs or private rented sector fees.

- For the medium and longer term, the council may also wish to consider (if it hasn't done so already) aspects of commercialisation it can undertake through The General Power of Competence, enshrined in the 2011 Localism Act.
- Participants were also more receptive to increased charges for businesses including building regulation fees and development and commercial property rates, as businesses are seen as more able to accommodate price increases.
- In order to further save costs, residents in the groups suggested that the council outsource (e.g. via sponsorship) high-cost events to local business to make savings – using the example of firework displays to exemplify this.

However, some saving measures were rejected completely, including changes to waste collection or services that vulnerable people may depend upon.

- Suggestions to change the frequency of bin collections were rejected on a whole by residents. Most often due to concerns about increased anti-social behaviour, including fly-tipping, and pests as a result of decreased cleanliness that residents predict will stem from reduced waste collection.
- Whilst residents agreed that the council could make savings by reducing reliance on Sandwell's adult social care infrastructure and promoting independence, whether this by more closely assessing needs or increased digitalization; making sure cuts did not adversely affect residents who may be vulnerable, elderly or on low incomes was a priority for all.
- Many agreed savings or agreed costs were accepted by residents provided that services were maintained at concessionary rates for the elderly or those with low incomes.
- Increased charges for services such as meals on wheels or birth and death registrations, that are seen by residents as essential or unavoidable, were vehemently rejected.
- A consistent trend was a clear need to communicate with residents what changes will be made, what impact these are likely to have on residents and how these will help make the budget savings needed; as some felt that they were brought into the conversation "too late".

Online Survey

An online survey was hosted on Sandwell Consultation Hub from 20 November 2023 to 2 January 2024. It was promoted via residents' newsletters, internal staff newsletters, on front page of website and on social media. The survey asked respondents if they were responding as a resident or on behalf of a business or voluntary/community sector organisation operating within Sandwell.

The total responses to the survey numbered 416: 93.8% residents; 1.2% VCS organisations; 4.8% 'other'

The demographic profile of respondents was as follows:

- Gender: 51.7% female; 37.9% male; 10.3% prefer not to say.
- Age: Responses were received from all age groups between 20-24 and 90+; most responses from 50-54 group (14.7%), followed by 55-59 (13.2%), 60-64 (11.1%) and 35-39 (9.9%). Just under 10% of respondents preferred not to say. In total, the 50-64 age group represented 38.9% of responses, compared to 17.9% of Sandwell's population being in this age group at the 2021 Census.
- Ethnic Group: Highest proportion of responses were from respondents who identified themselves as White British at 70.2%, followed by 14.7% 'prefer not to say'. In total, only 15% of respondents identified themselves as belonging to a Black, Asian or

Minority Ethnic group; this is significantly below the borough's demographic profile at the 2021 Census of 49.7% of the population.

- Geographic spread: the highest response rate was from the Oldbury (7.2%), West Bromwich Central (6.73%) and Rowley (6.5%) wards. At a town level, most respondents came from Rowley Regis (18.9%), followed by West Bromwich (17.5%) and Oldbury (14.9%); Wednesbury had the lowest proportion of respondents to the survey at 9.7%.

Summary of results:

- Top five savings options that respondents were most in favour of:
 - Reducing cost of Christmas Lights events programme (98.3%)
 - Making better use of the council's vehicle fleet / being smarter in how we procure ICT contracts (both 90.4%)
 - Smarter internal HR and business management processes / making cash handling more efficient (both 82.5%)
 - Increasing Building Regulation Fees (73.6%)
 - Maximising use of external grants and contributions (70.7%)
- Top five savings options that respondents did not support:
 - Reducing cost of Green Spaces Services – 67.3% of respondents to this question did not support this savings option; comments focused on improving performance in this area
 - Increases to charges over 5% for Garden Waste Subscription (56.3%) or Meals on Wheels (54.6%). Comments focused on ensuring valued services were maintained for vulnerable residents
 - School Crossing Patrols – 55.1% of respondents did not support changes to how the service was funded/delivered, with 35.3% in favour.
 - Closure of Shop Mobility – 51% of respondents to this question did not support the proposal; 35.3% of respondents were in favour.
 - Reviewing the approach to waste management services (47.6%)

Respondents were invited to submit comments on the savings proposals. Many respondents requested further information on the impact that the proposal would have on the resident/service user. From an analysis of the comments made, the following themes are apparent:

- Residents suggested that income generating events should breakeven
- Income could be generated by increasing categories of fines and related enforcement
- Green Spaces are popular, and residents want to see improvements in maintenance rather than cuts
- Increased use of technology to improve efficiencies in Adult Social Care was supported, and there was recognition that the transition from Child to Adult Services needs reviewing. There was strong support for ensuring that care needs continue to be met throughout.
- Improving contract monitoring to ensure compliance and enforcing contract penalties

Voluntary and Community Sector Organisations

A focus group of representatives from voluntary and community organisations operating in Sandwell was held in early December 2023. Participants were invited from 18 organisations

ranging from borough-wide to operating in specific localities and from a range of disciplines. Representatives of nine organisations attended the focus group; the following points are a summary of the comments made on the savings options:

- Participants recognised that savings need to be made.
- Highlighted a general concern about the unintentional impact of reducing services on vulnerable people and the increased demand on VCS organisations to provide support, e.g. increasing charges for meals on wheels may lead to already-vulnerable people skipping meals
- There was a challenge to the council on how deliverable/achievable savings proposals are (e.g. transitions from children's services to adult social care)
- Strong support for the council's focus to be on prevention and early intervention. Therefore, VCS organisations challenged whether the reduction or removal of support to vulnerable young people and their families would save money in the long run.
- Reminder to the council that facilities in Sandwell should be for all residents, especially those who cannot afford to travel to facilities (e.g. parks, Christmas lights events) in other boroughs/cities

Children and Young People

The SHAPE Youth Forum is part of Sandwell's child's voice initiative, the SHAPE Programme. It is a valuable tool to involve young people in continuing development of the borough of Sandwell. Members provide a voice for young people across Sandwell and have been consistently used as a consultative body for various initiatives concerning young people. At the meeting of the SHAPE Forum on 30 November 2023, members were invited to identify whether they supported the savings options or not, and comments on impact of the options from their perspective. Some seven young people of ages 14-19 and from a range of ethnicities attended the session.

Overall, SHAPE Forum members who attended showed support for proposals including:

- Generating income through increasing fees and charges or being more 'commercial' in our approach to cost recovery
- Reducing cost of discretionary services
- Reviewing delivery models for some services, including Appointeeship Unit, Customer contact centres, community sports plans, better use of council's fleet, part-night street lighting, support to families with NRPF.

Participants in this session wanted to see improvements in grounds maintenance in parks and street cleansing before making savings from these areas and waste management services. This comment is in line with the results from the SHAPE Survey 2023 which showed that litter was the key issue that children and young people wanted the council to improve.

The SHAPE Survey 2023, conducted across primary and secondary schools, identified that, as well as school work and exams, the key issues affecting children and young people were vaping, gangs and youth violence, knife crime, drugs, and prospects after GCSEs. The survey also asked if they were in charge of Sandwell Council for a day, what problem would they solve; respondents from both primary and secondary schools identified cost of living, littering, crime and bullying as key areas that they would address.

Business Community

The Business Ambassadors are a collective of business people in the Sandwell area with the aim of supporting the Sandwell Business Community. The Ambassadors are independent of the council, but do receive a small level of council funding for marketing and communications. At the meeting of the Business Ambassadors on 11 January 2024, representatives of 13 businesses received a briefing on the council's financial position and Medium-Term Financial Plan, including savings proposals to address the anticipated budget gap for 2024/25.

The Business Ambassadors welcomed the briefing to gain a deeper understanding of the council's financial position and plans, which provided context for the decisions required by the council. Discussion of the group focused on the following points:

- Proportion of the council's budget allocated to staff costs
- Productivity of staff who are able to work at home
- Opportunities to use savings to invest in front-line services, such as in adult social care services, or to work in collaboration with other partners to provide a holistic approach to service delivery
- The proportion of council income generated through business rates, and what this was spent on

Overall, the view from the group was that Sandwell Council have 'managed the budget well'. However, as per the findings from other groups consulted on the 2024/25 budget, it is clear that this group would benefit from further communications on the council's budget position and how the funding generated from council tax and business rates contributes to the overall delivery of council services.

Proposed Savings to Balance the 2024/25 Budget

Summary – Directorate Totals	2024/25	2025/26	2026/27	2027/28	2028/29
	£'000	£'000	£'000	£'000	£'000
Organisational/Corporate/Transformational	-8,349	-3,049	-4,249	-4,249	-4,249
Children & Education	-2,099	-2,140	-2,140	-2,140	-2,140
Adult Social Care	-4,358	-5,763	-5,763	-5,763	-5,763
Borough Economy	-2,101	-2,987	-3,237	-3,237	-3,237
Regeneration, Growth & General Fund Housing	-1,296	-2,390	-2,390	-2,390	-2,390
Finance, Law, ACE & Public Health	-785	-1,595	-1,791	-1,791	-1,791
Total	-18,988	-17,924	-19,570	-19,570	-19,570

Detailed list of savings by Directorate:

Theme	2024/25	2025/26	2026/27	2027/28	2028/29
	£'000	£'000	£'000	£'000	£'000
Maximising Income & Commercial Opportunities	-1,099	-2,299	-3,499	-3,499	-3,499
Smarter Support Services	0	-500	-500	-500	-500
Sustainable Delivery Models	-250	-250	-250	-250	-250
Funded Vacancy Freeze	-7,000	-	-	-	-
Total: Council Wide	-8,349	-3,049	-4,249	-4,249	-4,249

Proposal	2024/25	2025/26	2026/27	2027/28	2028/29
	£'000	£'000	£'000	£'000	£'000
System review of SEND Transport – outline scoping paper under development with PWC. Mitigations captured in a service report. Service transformation will require Council Policy change.	-700	-700	-700	-700	-700
Central Services Budget – Legacy Human Rights cases, Long Service Awards, Vacant Post	-317	-317	-317	-317	-317
Learning and Advisory Support (SIAs) – re-direct of DSG funding	-47	-47	-47	-47	-47
Early Years and Childcare – income from workforce development activities	-60	-60	-60	-60	-60
Planning Performance and Business Support Services – reduction in head count through vacancy/retirement	-58	-88	-88	-88	-88
Data Team – increase income from Academies to cover costs	-25	-25	-25	-25	-25
School Benefits – removal of vacant post and reduction in supplies and services budget	-49	-49	-49	-49	-49

Attendance and Safeguarding – increase Penalty Notice Income	-34	-34	-34	-34	-34
Youth Service – reduce vacant posts; relocate Tipton Youth Club to Coneygree	-43	-43	-43	-43	-43
SRES – increase commercial activity to generate surplus income (commercialisation opportunity under development)	-24	-24	-24	-24	-24
Play and Holiday Activity Fund – reduction of grants	-70	-70	-70	-70	-70
No Recourse to Public Funds	-58	-58	-58	-58	-58
Connexions – removal of vacant post	-51	-68	-68	-68	-68
Employment and Skills – removal of vacant post, reduce Supplies and Services, further reduce VCS grant	-90	-90	-90	-90	-90
Connexions	0	17	17	17	17
Employment & Skills	-12	-23	-23	-23	-23
Efficiencies and Value for Money Initiatives across Children’s Services	-461	-461	-461	-461	-461
Total: Children & Education	-2,099	-2,140	-2,140	-2,140	-2,140

Proposal	2024/25	2025/26	2026/27	2027/28	2028/29
	£'000	£'000	£'000	£'000	£'000
Review of the transition between Children and Adult Social Care	-50	-50	-50	-50	-50
Reduction in high cost services through Transformation Programme (in development)	-1,000	-2,000	-2,000	-2,000	-2,000
Assistive technology and reablement	-200	-500	-500	-500	-500
Review the in-house Day Services Transport in conjunction with Children’s Services	-145	-250	-250	-250	-250
Meals on Wheels - Increase charge by 20% (£4.02 to £4.82)	-32	-32	-32	-32	-32
Shared Lives – expansion or outsourcing of our current service offer, focus on alternative to residential and respite provision for younger adults with a LD.	-86	-86	-86	-86	-86
Savings identified from project efficiencies	-132	-132	-132	-132	-132
Increase Better Care Fund funding to cover 2023/24 pay award	-1,800	-1,800	-1,800	-1,800	-1,800
Mobilisation and delivery of strategic commissioning and transformation plan	-913	-913	-913	-913	-913
Total: Adult Social Care	-4,358	-5,763	-5,763	-5,763	-5,763

Proposal	2024/25	2025/26	2026/27	2027/28	2028/29
	£'000	£'000	£'000	£'000	£'000
Review of Pest Control delivery model	-50	-100	-100	-100	-100
Reducing cost of discretionary services: Green Spaces, Parks, Grounds Maintenance, Events and Sandwell Valley	-736	-736	-736	-736	-736
Leisure Facilities – review of facilities provision	0	-536	-536	-536	-536

Community Sports – reduce Community Sports Plan	-135	-135	-135	-135	-135
Waste Management – increase Green Waste Subscription Fee	0	-200	-400	-400	-400
Libraries – vacant posts, supplies and services	-256	-256	-256	-256	-256
Visitor Services and Events	-140	-140	-140	-140	-140
Highways Street Lighting - Part night lighting	-40	-140	-140	-140	-140
Highways - School Crossing Patrols	-198	-198	-198	-198	-198
Highways - Christmas Lights	-0	0	-50	-50	-50
Highways - Reallocation of eligible Revenue cost to Streetworks Permit charges to offset a reduction in Permit Charges otherwise required by Regulations	-40	-40	-40	-40	-40
Public Protection - Removal of grant budget	-15	-15	-15	-15	-15
Public Protection - Use of Domestic Abuse grant funding (% of administration costs funded from New Burdens Funding)	-60	-60	-60	-60	-60
Public Protection - Use of Domestic Abuse grant funding (services built into New Burdens Funding)	-75	-75	-75	-75	-75
Public Protection - Reduce Community Safety post to 0.5	-18	-18	-18	-18	-18
Public Protection - Reduce Regulatory Compliance office capacity	-23	-23	-23	-23	-23
Remove surplus budget held in Directorate Management cost centre	-240	-240	-240	-240	-240
Reduce posts in Green Spaces	-60	-60	-60	-60	-60
Reduction in Arts café budget	-15	-15	-15	-15	-15
Total: Borough Economy	-2,101	-2,987	-3,237	-3,237	-3,237

Proposal	2024/25	2025/26	2026/27	2027/28	2028/29
	£'000	£'000	£'000	£'000	£'000
Asset Rationalisation Strategy	0	-840	-840	-840	-840
Aquatic Centre Utilities Budget	-360	-360	-360	-360	-360
Wednesbury Heritage Action Zone Project	-50	-50	-50	-50	-50
Funding of Business Growth Team through contributions from grants	-54	-54	-54	-54	-54
Development and Commercial Property Rates – Budget no longer required	-28	-28	-28	-28	-28
Planning Fees - 35%/25% increase in Fees (<i>subject to parliamentary approval</i>)	-250	-250	-250	-250	-250
Planning Fees - Pre App Fees 10% Increase	-3	-3	-3	-3	-3
Building Regulation Fees - 5% Increase	-27	-27	-27	-27	-27
Deletion of Land Charges Assistant Post (vacant)	-14	-14	-14	-14	-14
Reduction in Dangerous Structures Budget	-100	-100	-100	-100	-100
Climate Change Budget – funding from Public Health Grant	-67	-67	-67	-67	-67
Reduction in Court House premises budgets no longer required	-138	-138	-138	-138	-138

Reduction in supplies and services budgets in Planning and Policy	-10	-10	-10	-10	-10
Reduction in supplies and services budgets in Regeneration directorate management budgets	-9	-9	-9	-9	-9
Total Regeneration & Growth	-1,110	-1,950	-1,950	-1,950	-1,950

Proposal	2024/25	2025/26	2026/27	2027/28	2028/29
	£'000	£'000	£'000	£'000	£'000
Purchase of properties for use as temporary accommodation to reduce subsidy loss	0	-250	-250	-250	-250
Executive Support – removal of post	-33	-33	-33	-33	-33
Increase in Private Rented Sector Fee Budget (income from enforcement)	-20	-20	-20	-20	-20
Closure of Shop Mobility	-53	-106	-106	-106	-106
Floating Support – remove General Fund funding, continue with Disabled Facilities Grant	-80	-31	-31	-31	-31
Total: Housing	-186	-440	-440	-440	-440

Proposal	2024/25	2025/26	2026/27	2027/28	2028/29
	£'000	£'000	£'000	£'000	£'000
Review of Appointeeship Unit	-100	-200	-200	-200	-200
Cashless Strategy	0	-190	-190	-190	-190
ICT - Enterprise Services savings relating to hardware contract savings	-70	-70	-70	-70	-70
ICT – Alternative provision on GDPR and Cyber Security training (Meta Compliance)	-10	-10	-10	-10	-10
Finance - Review of Audit, Risk, Insurance and Fraud Services	-11	-11	-11	-11	-11
Reduction of supplies and services budgets and deletion of vacant posts	-124	-124	-124	-124	-124
Total: Finance	-315	-605	-605	-605	-605

Proposal	2024/25	2025/26	2026/27	2027/28	2028/29
	£'000	£'000	£'000	£'000	£'000
Registration Services - 7% increase in fees and charges over the next two years and inclusion of additional Met Hospital (Registrations)	-119	-246	-246	-246	-246
Organisational design within Law and Governance	-112	-112	-112	-112	-112
Deletion of a post within Law and Governance	-40	-40	-40	-40	-40
Reduction in supplies and services budgets across Law and Governance	-28	-28	-28	-28	-28
Total: Law & Governance	-299	-426	-426	-426	-426

	2024/25	2025/26	2026/27	2027/28	2028/29
	£'000	£'000	£'000	£'000	£'000
Review of contact centre model	0	-313	-313	-313	-313
Human Resources – streamlined services	0	-35	-134	-134	-134
Human Resources - Oracle Fusion - streamlining Transactional Services	0	-35	-142	-142	-142
Human Resources - Bring first aid training in-house	0	-10	-10	-10	-10
Strategy and Performance - Deletion of post within Adult Social Care Performance Analysis & Intelligence	-35	-35	-35	-35	-35
Strategy and Performance - Citizenspace - additional funding from Public Health grant	-10	-10	0	0	0
Deletion of Digital Transformation Officer post	-35	-35	-35	-35	-35
Deletion of HR Consultant post	-25	-25	-25	-25	-25
Reduction of supplies and services budgets in Service Improvement	-2	-2	-2	-2	-2
Total: Assistant Chief Executive	-107	-500	-696	-696	-696

	2024/25	2025/26	2026/27	2027/28	2028/29
	£'000	£'000	£'000	£'000	£'000
Increase use of Public Health grant to fund entire Public Health directorate costs	-64	-64	-64	-64	-64
Total Public Health	-64	-64	-64	-64	-64

Grand Total	-18,988	-17,924	-19,570	-19,570	-19,570
--------------------	----------------	----------------	----------------	----------------	----------------

General Budget Planning Assumptions

The key points of briefing in relation to the Provisional Finance Settlement and the implications arising are:

- a. New Homes Bonus – The Government has been considering reform or phasing out of New Homes Bonus and currently the grant is calculated on a one-off annual basis. It is assumed that the Council will receive a commensurate sum in 2024/25 only due to uncertainty.
- b. Collection Fund – the working assumption is that Council Tax is assumed to increase by 2.99% throughout each year of the MTFP, the maximum permitted under current Government guidance for core tax increases. The Collection Fund is currently estimated to be in deficit at the end of the current financial year and therefore £0.5m has been included in the MTFP as a charge to account for the Council's share of that deficit.
- c. NNDR Income – the assumption is that Sandwell will continue to retain 99% of its business rates (with 1% being provided for West Midlands Fire). From 2024/25 it has been agreed that the Council will be part of the new Devolution Deal which is effectively a continuation of the current retention arrangements. At this time, it is considered unlikely that there will be a reset of the business rates baseline and therefore future income in the MTFP is a continuation of current baseline levels with no growth assumptions due to the current economic climate.
- d. Social Care Grants saw increases locally and nationally with the Social Care Grant increasing to £42.8m for Sandwell, being an increase of £7.0m (nationally allocation of £4.5bn being a £692m increase); the Adult Social Care Discharge Fund increasing by £2.1m to £5.4m (national increase of £200m to take total allocation to £500m); and the Adult Social Care Market Sustainability Improvement Fund increasing by £3.8m resulting in Sandwell's grant being £8.1m for 2024/25 (the national allocation was £1.05bn). No further increases have been included in future years within the MTFP. An additional £3.849m was provided within the final Local Government Finance Settlement; the associated spending power is complicit with the Draft Budget 2024/25.

Other Assumptions:

- e. Controls on use of packaging and waste volumes – the Government is planning to establish a system where the producers of packaging waste are charged a levy related to the waste volumes that result such that the proceeds - net of regulatory costs - are passed on to local Councils. Government has confirmed that implementation will be deferred until 2025/26.
- e. Inflation is only provided on key contracts (e.g. SERCO waste management, Sandwell Children's Trust and utilities). Other inflationary pressures are to be managed within existing service budgets.
- f. Pay inflation is provided for at an estimated level, with year 1 of the MTFP taking into account an adjustment for the difference between budgeted and actual pay awards in the current year (i.e. 2023/24). Future estimated pay awards are currently calculated on a 4% increase in 2024/25 and 4% thereafter as core CPI inflation is brought back to target levels.
- g. In financial year 2024/25 Council Tax is recommended to increase by 2.99% and the Adult Social Care Precept by 2% to an overall total of 4.99%. Throughout the MTFP Council Tax has been modelled with an increase of 3% per annum.

Medium Term Financial Plan 2024/25 to 2028/29 – Winter 2024

	2024/25	2025/26	2026/27	2027/28	2028/29
	£m	£m	£m	£m	£m
Opening Net Budget	317.103	333.008	353.030	366.650	380.768
Pay Inflation	9.601	6.336	6.590	6.736	7.006
Technical Adjustments (debt financing & investment income)	2.636	1.964	-0.500	1.100	0.600
Other Technical Adjustments	-4.631	-1.784	0.010	0.008	0.009
Total Pay and Technical Adjustments	7.606	6.516	6.100	7.844	7.615
Other Service Pressures:					
Growth	4.969	0.709	0.158	-	-
Demographic Changes	3.662	3.262	3.262	2.447	2.446
Inflationary Increases	18.021	10.320	6.746	3.827	3.838
Unachieved saving	0.490	-	-	-	-
Loss of Funding	0.189	-0.189	-	-	-
Changes in recharges	0.621	-	-	-	-
SEND Transport	12.500	-1.000	-1.000	-	-
Budget corrections	4.603	-0.660	-	-	-
Total Service Pressures	45.055	12.442	9.166	6.274	6.284
Revised Net Budget Subtotal (1)	369.764	351.966	368.296	380.768	394.667
Changes in Government funding within services	-17.768	-	-	-	-
Agreed Savings Proposals	-18.988	1.064	-1.646	-	-
Revised Net Budget Subtotal (2)	333.008	353.030	366.650	380.768	394.667
Funded by:					
Non Ringfenced Government Grants	-1.424	-	-	-	-
Retained Business Rates (including Section 31 and top-up grant)	-194.607	-198.499	-202.470	-206.520	-210.651
Council Tax Income	-135.870	-142.031	-148.472	-155.205	-162.243
Collection Fund (Surplus)/ Deficit	-1.107	-	-	-	-
Total Funding	-333.008	-340.530	-350.942	-361.725	-372.894
Net Budget -Surplus/ Deficit	-	12.500	15.708	19.043	21.773

The MTFP Change Log

Movement of Savings Target from June 2023 MTFP Report

	2024/25 £m
Shortfall reported in June 2023	8.859
Changes in Council Net Expenditure:	
Reduction in Pressures:	(5.892)
Removal of assumed increase in ASC Service Grant pending autumn statement announcements and provisional local government finance settlement	10.009
Total Changes in net expenditure	4.117
Changes in Funding:	
Revised council tax base generating additional council tax income	(0.513)
Estimated Council Tax Deficit to be charged to the General Fund	0.500
Total Changes in Funding	(0.013)
Total Changes	4.104
Shortfall reported in November 2023	12.963
Changes in Council Net Expenditure:	
New/ Increased Pressures	14.393
Reduction in existing pressures after review	(1.374)
Business Change Contingency Reserve	2.500
Increase in Government grants to services (provisional financial settlement) net of conditional spend requirements	(10.780)
Changes in Treasury Management costs/ income to fund Prudential Borrowing	2.336
Other technical adjustments	(0.456)
Net increases in council net expenditure	6.619
Changes in Funding:	
Provisional Local Government Finance Settlement – reduction in non-ringfenced grants	2.803
Income from 2% Adult Social Care Precept	(3.397)
Total Changes in Funding	(0.594)
Net Shortfall	18.988
Savings Proposals (Annex 6)	(18.988)
Net (Surplus)/ Deficit	0

Risks: Principal Risks to the MTFS & Headline Mitigation

Risks	Headline Mitigation
Failure to constrain expenditures within relevant budget targets.	The Council's financial reporting arrangements including the chart of accounts, budget management approaches, and forecasting are under review. This will be completed in financial years 2023/24 & 2024/25.
Failure to prepare for balancing the 2024/25 Budget shortfall.	The preparation of this MTFS at this point in the financial year, the generation of savings options, the planned launch of consultation and engagement and the promulgation of the Budget Timetable incorporating two meetings of Full Council to take decisions on savings.
Failure to increase Reserves.	The Council has a medium term intention to maintain essential reserves at a level to maximise assurance that strategic exigencies can be met within the term of the MTFS. Accordingly, there are presently no plans to employ significant reserves to balance the 2024/25 Budget shortfall.
Failure to assure Commissioners that sufficient progress has been made in building a robust MTFS	The preparation and endorsement of this MTFS and MTFP by the Statutory Officers, Leadership Team and Cabinet, together with the development of a robust approach to consultation and review by the Scrutiny function is relevant here.
Failure to deliver savings.	The Council has reviewed savings delivery in 2023/24 and is enhancing monitoring for the Leadership Team, Cabinet and the Scrutiny function.
Failure to arrange cover for expected cost increases	The Council has set in place a process whereby the MTFP is updated quarterly, and the thoroughness of review and analysis will be enhanced on each occasion as additional information becomes available and insight gained. In addition, the Council will adjust its fees and charges annually in the future to ensure that the net cost of services is moderated where it is equitable to do.
Inability to Fund the Capital Programme arising from continued rises in interest rates and higher cost of borrowing.	Capital Principles to set down a clear and affordable framework for capital planning have been recommended to Cabinet. Further work to develop an affordable Capital Programme will be undertaken for inclusion in the Draft Budget to be received by Full Council in February 2024.

CREATING A COUNCIL FOR THE **FUTURE**



Purpose and Vision

We are fortunate to work in a Council that has an ambitious and determined vision to create a modern and agile organisation, that is laid out in clear terms in the Strategic Outcomes of our plan. At the heart of the Plan, and front and centre of everything we do is to ensure we improve our Borough by investing in what matters for the positive benefit of the residents of Sandwell.

In such uncertain and turbulent times, we should be proud of the enormous amount that has already been achieved in the last two years. The Council now feels stable, safe and has a clearer appreciation of what it needs to achieve, building on the foundations of our Improvement Plan. And with that clarity also comes an understanding that there is still much more to be done, not only to invest in the vital services that our residents need, but to also make the Council sustainable and relevant for the future. We must challenge ourselves to ensure everything we do has real measurable impact, because to deliver everything we want to do affordably and effectively we will need to have a clear focus on how and why we do things and how we work together with each other and in partnership with the community to codesign services for the future. We will need to do more of the things that matter and reduce or stop the things that do not.

We must not forget that these are not easy times for our residents and thousands of them are living with poverty and hardship, but together we have a real opportunity to address these challenges and deliver the outcomes that will make a real difference.



Where We Are Now

To achieve the impact that we want needs a step change in how we do business. We face critical funding and growth pressures and the way that our budgets are currently constructed means that our planned level of future expenditure leaves significant challenges to deliver savings in the later years of the MTFs that can only be met through transformation. It should be clear that whilst the Council was not put into statutory intervention because of its financial position at the time, it is likely that without a plan for transformation and a steadying of the finances it is highly likely that we would have been.

We cannot afford to reduce the pace of the change needed as delivery of some savings will take time to embed. We also cannot meet this challenge through incremental and marginal savings – often described as ‘salami slicing’ - to all areas of expenditure. Instead, there needs to be a clear focus on the services we provide now and want to provide in the future, taking a standard approach to managing our projects and programmes of change. We need a fresh look at the contribution that everything we do has to the outcomes that we want to achieve as part of our vision. Rather than a threat or a burden, we need to treat this as an opportunity to ‘reset’ ourselves and re-imagine our Council for the future.

The transformation needs to be challenging but achievable and capable of being delivered in the timescales we say it can. Without this level of commitment and focus on evidence to show impact, we cannot be certain of moving out of intervention.



Customer
focused



One
Team



Accountable



Ambitious



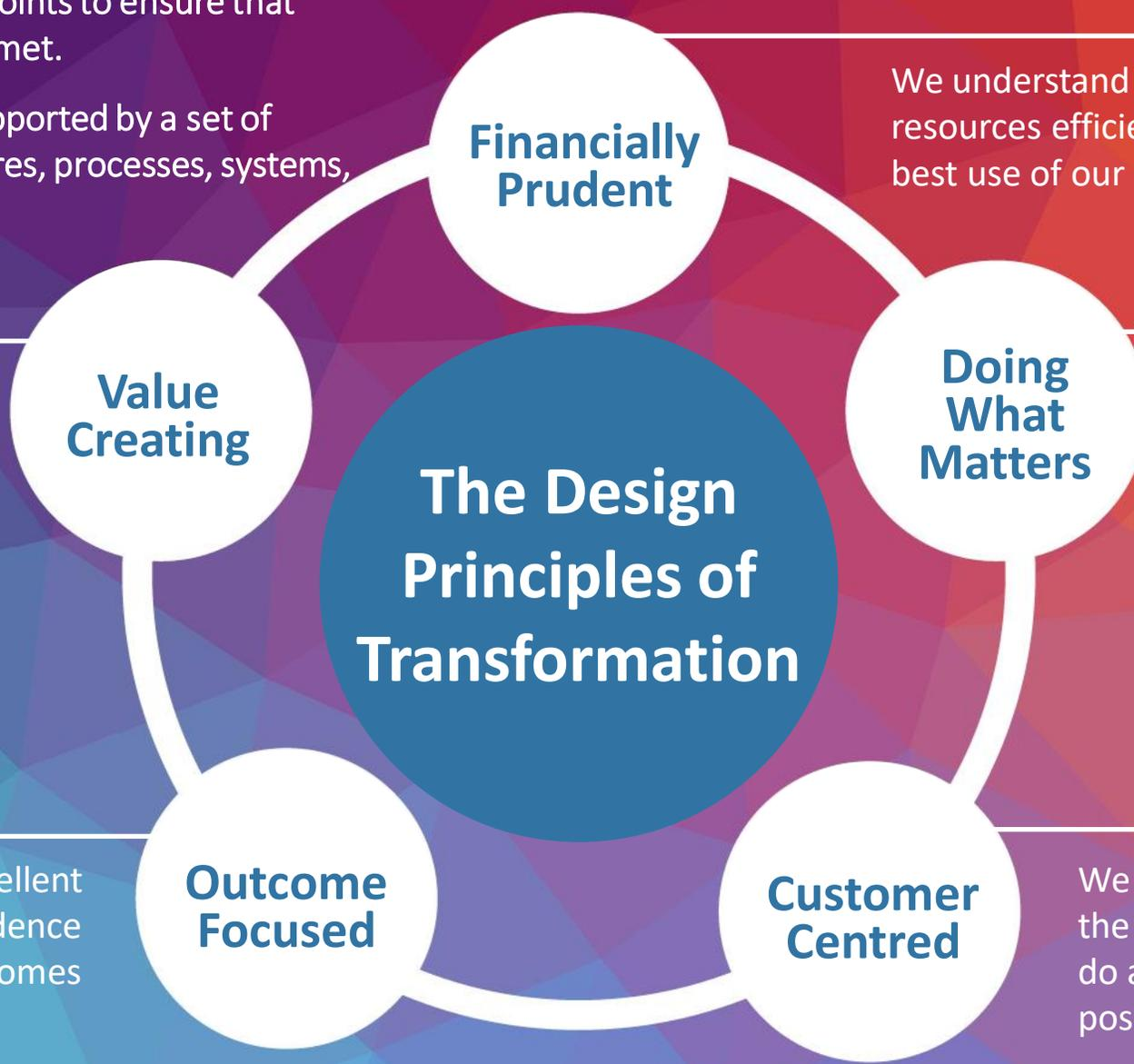
Inclusive

The Design Principles for Transformation are the guiding tenets that will be used as checkpoints to ensure that the 'rules' for transformation are met.

The standard approach will be supported by a set of standard enablers around structures, processes, systems, people, culture and behaviours.

Everything we do adds value to the Council or our customers, through our understanding and insight, allowing people to help themselves and each other

We deliver timely and excellent results focusing on evidence based outcomes



Financially Prudent

We understand costs and manage finances and resources efficiently and effectively, making best use of our assets and capital

Doing What Matters

We are accountable for delivering what's important and think creatively about how to best achieve it

Customer Centred

We put our customers at the heart of everything we do and make it as easy as possible for them

Outcome Focused

We deliver timely and excellent results focusing on evidence based outcomes

Value Creating

Everything we do adds value to the Council or our customers, through our understanding and insight, allowing people to help themselves and each other

The Design Principles of Transformation

Transformation Fundamentals – The Brilliant Basics

The starting point for our transformation is a blend of key Directorate projects prioritised to deliver in the next year and some critical cross cutting projects.

Key Directorate projects include...

SEND Service Transformation
SEN Transport

Transitions

Community Hubs, Enforcement
Leisure Review, Waste Review

Housing Repairs Transformation
Housing Asset Mgt System

Major contracts & commissioning review

Asset & Estate Rationalisation Strategy,
Neighbourhood Working

Governance & Decision Making

Key Corporate projects include...

A **business support** project is underway which aims to provide a single professional service with consistent standards, staff training and career prospects; gaining greater efficiencies by utilising new technology and applying lean business processes across the organisation.

Ensuring the best customer experience is a critical element of our improvement journey and our **customer journey** programme will ensure we deliver on this so we add maximum value to our customer in everything we do, making it as easy as possible for them to interact with us.

Developing a comprehensive **digital strategy** means embedding the new tools currently under development, such as Oracle Fusion, which will allow for improved processes and more self-service. It also means ensuring all our other systems are optimised to allow us to work intelligently and seamlessly across the organisation for the benefit of our customers.

Ongoing Transformation – Sustainability

The key to the delivery of a sustainable transformation programme to ensure that we can link everything we do to the outcomes we want to achieve. As part of this we will have a Framework that ensures a clear link between...

Purpose

Inputs

Outputs

Outcomes

Impact

It is a way to show the direct relationship between *what we do* and the *difference we make*.

Projects that are considered to form part of the programme will be tested against the design principles and then assessed to ensure they have positive impact, either on our customers, or our finances, or both. They will also be looked at in terms of risk – and issues such as capacity to deliver addressed.



What it will mean for staff

To deliver this kind of transformation there will need to be positive leadership at all levels of the Council. This means having a mindset that is open to the possibilities of thinking what the Council can be in the future. They will uphold the agreements of the transformation and help their staff to deliver the change, providing the opportunities, the moral conviction and the learning.

The transformation cannot be seen as a distraction from current priority programme of delivery. On the contrary, it must be recognised as the critical enabler for our future success. We will continue to invest in and develop our people as we know they are our greatest asset and continue to work hard to embed Equality, Diversity and Inclusion in our workforce, so they represent our community.

We value our people and want to see them thrive. Whilst this transformation means we will see a change in what people do and how they do it and this may mean that we stop, reduce or re-think how we do many things, equally there will be new things to do and new opportunities. We will also look at how we are structured in terms of our hierarchies and spans of control, and how each person contributes to our outcomes, ensuring synergies with performance management.



As we change, grow and develop, we will invest in staff – in their learning and development - to help them achieve new things for the maximum impact of Sandwell and for themselves.

THE TIMELINE FOR CHANGE

2023/2024

**Brilliant
Basics**

2024/2028

**Sustainable
Transformation**

Beyond

**Continuous
Improvement**

To make such a fundamental shift in how we do business is a long-term commitment, not an overnight fix, with a new model that may emerge from the work that will not only be around process and structure, but also culture and behaviours. That is not to say there will not be short- and medium-term changes in how we do business, focused around our Brilliant Basics programme - and we will take every opportunity that arises, as long as it aligns to our long-term vision and strategic outcomes.

Our Brilliant Basics programme will commence immediately – in fact the majority of projects are already in hand. So, this is our focus for 2023/24. And whilst work will also commence on the longer-term sustainable transformation programme, this will be our focus from 2024 onwards. As we move forward, there will of course be new challenges and opportunities and our programme will adjust to reflect that, as well as continuing to improve everything else we do. We will ensure we measure, manage, test and learn from all projects as we go along, ensuring we focus our efforts on what works.

How will this be
delivered in practice

Stabilisation to Transformation



Alignment to the Vision

Our Vision is

‘to create a modern, outstanding council,
one where our organisational structure,
business systems, process and people and
cultural working practices are fully aligned
to deliver our strategic outcomes’.



Strategic Outcomes Framework

Our Strategic Outcomes are the basis on which we deliver our services:

- The best start in life for children and young people
- People live well and age well
- Strong, resilient communities
- Quality homes in thriving neighbourhoods
- A strong and inclusive economy
- A connected and accessible Sandwell
- One Council, One Team

The development of a Strategic Outcomes Framework ensures a coherent linkage between purpose, inputs, outputs, outcomes and impact. It is a way to show the direct relationship between what we do and the difference we make.



Design Principles

These are the 'rules' we will apply to ensure all change is aligned to the Transformation Vision.

DESIGN PRINCIPLES

We put our customers at the heart of everything we do and make it as easy as possible for them

Customer Centred

Everything we do adds value to the Council or our customers, through our understanding and insight, allowing people to help themselves and each other

Value Creating

We deliver timely and excellent results focusing on evidence-based outcomes

Outcome Focused

We understand costs and manage finances and resources efficiently and effectively, making best use of our assets and capital

Financially Prudent

We are accountable for delivering what's important and think creatively about how to best achieve it

Doing What Matters

TRANSFORMATION VISION

To create a modern, outstanding council, one where our organisational structure, business systems, process and people and cultural working practices are fully aligned to deliver our strategic outcomes.



The enabling mechanisms

Design Principles

Customer Centred

Value Creating

Outcome Focussed

Financially Prudent

Doing what matters

The best start in life for children and young people

People live well and age well

Strong, resilient communities

Quality homes in thriving neighbourhoods

A strong and inclusive economy

A connected and accessible Sandwell

One Council, One Team

Structures

Systems

Processes

People

Culture &
Behaviours

The Enabling Mechanisms

Vision

To create a modern, outstanding council, one where our organisational structure, business systems, process and people and cultural working practices are fully aligned to deliver our strategic outcomes.

Understanding the Enabling Mechanisms

Mechanism

Structures

Systems

Processes

People

Culture &
Behaviours

Governance

PMO & Gateways

Approach

Spans of
Control and
contribution to
outcomes

Digital
Blueprint and
improved self
service

Redesign
Toolkit and
methodology

Workforce
Strategy and
succession
planning

Behaviour
framework and
Organisation
Development
approach

Overview

Structures ensure
there are the right
people in the right
place

Systems ensure
the right
technology is
there to deliver on
the programme

Processes ensure
the right work is
being done in the
most efficient way

People ensures
that we have a
sufficient capacity
of people with the
right skills and
capabilities

Culture cuts across
all themes and
without it none of
the other enablers
will deliver



The Strategic Outcome-led Transformation Portfolio



Assessing the Significance

The council has adopted a system that uses a number of inputs to consider the level of support and assurance required. A PM Threshold Tool has been created and based on the inputs the project will be identified as level 1, 2, 3 or 4 – this can then be the basis of a discussion with the PMO in terms of resourcing and requirements. This is illustrated below:

Thresholds	Tiering		Menu of PMO Support	Scoring
Value	1	Intense	Full range of support including project management	1
Complexity	2	High	Project officer support working alongside service on delivery	1
Risk	3	Medium	Oversight of the project giving advice and guidance	1
Capacity	4	Reporting	Templates and tools available for services to use	1

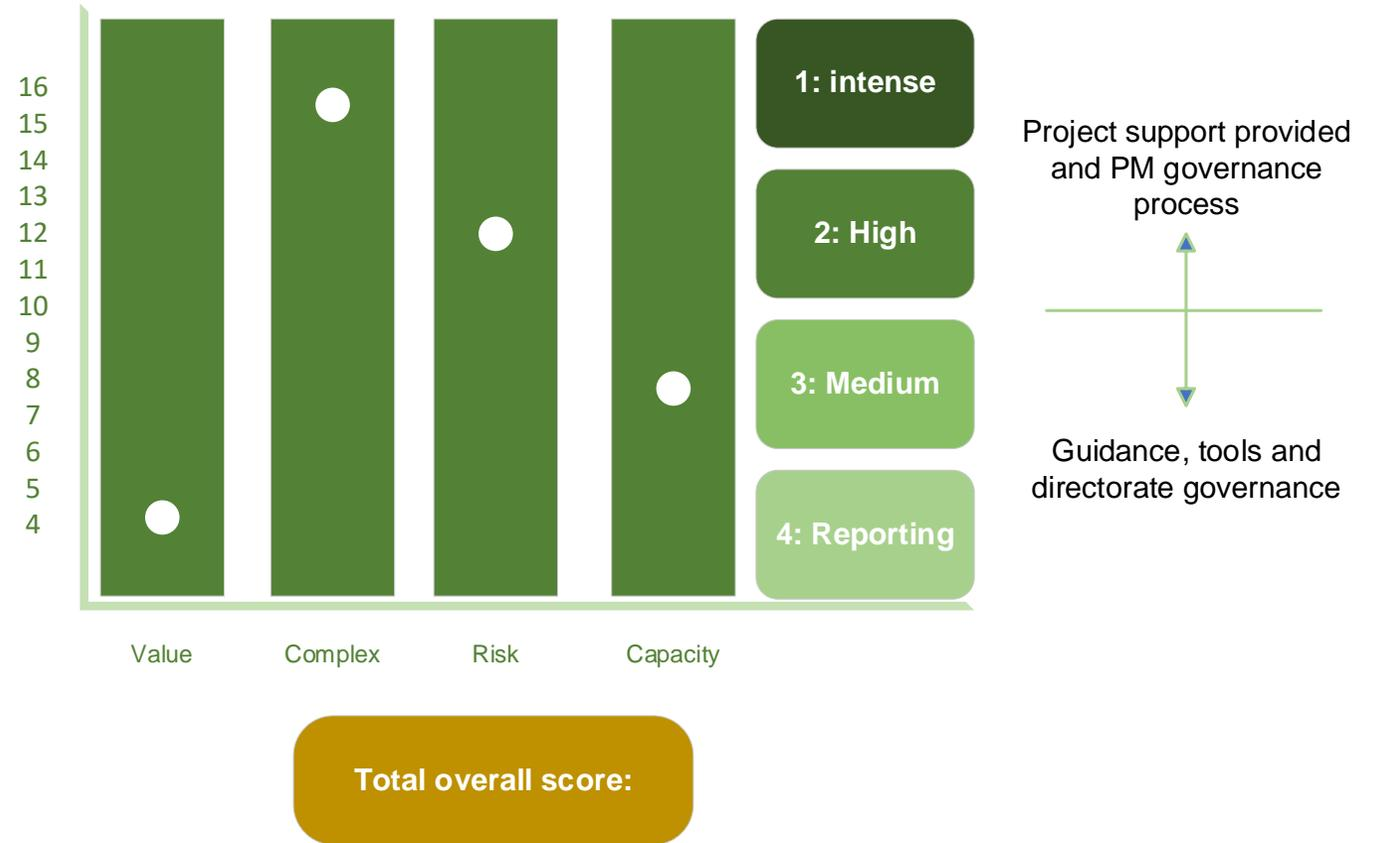
Assessing the Significance

The threshold inputs cover the following:

- **Value and status**
- **Complexity**
- **Risk**
- **Capacity**

The scoring will result in an overall rating.

This is illustrated as follows:



A PHASED APPROACH

2023/2024

Brilliant Basics

Brilliant Basics:

- Portfolio Structure
- Design Principles and Strategic Framework
- Existing Transformation aligned to Outcome-led Portfolio
- Strategic Outcome Mapping and Service Planning

2024/2028

Sustainable Transformation

Sustainable Transformation:

- Outcome-led Portfolio
- Long-Term Planning

Beyond

Continuous Improvement



The best start in life for children and young people

People live well and age well

Strong, resilient communities

Quality homes in thriving neighbourhoods

A strong and inclusive economy

A connected and accessible Sandwell

One Council, One Team

Brilliant Basics Portfolio

SEND Service Transformation
SEN Transport

Transitions

Community Hubs, Enforcement
Leisure Review, Waste Review

Housing Repairs Transformation
Housing Asset Management System

Major Contracts and Commissioning Review
Asset and Estate Rationalisation Strategy

Customer Journey, Digital Blueprint
Neighbourhood Working

Oracle Fusion, Business Support,
Governance and Decision-Making



Informing Sustainable Transformation and Outcome-led Decision Making

Strategic Outcome	What this means	Activity	VfM	Service Plan Actions
The best start in life for children and young people	Remove barriers to education & learning, prioritise consistent support to families, check in with all children			
People live well and age well	Offer healthy choices for health & social care, respectful treatment in safe, clean environments			
Strong, resilient communities	Offer safe, non-threatening places, encourage outdoor activities			
Quality homes in thriving neighbourhoods	Provide fair & efficient assessments to provide homes to those in need			
A strong and inclusive economy	Incentivise local businesses and recruit & train locally based staff			
A connected and accessible Sandwell	Maximise location, transport network, promote alternative transport in schools			
One Council, One Team	Streamline processes, staff training & support & encouragement			

EFFECTIVE

Is what we are doing contributing to the outcomes? First pass

EFFICIENT

Are we delivering the best outcomes for the resources being input? Second pass

ECONOMIC

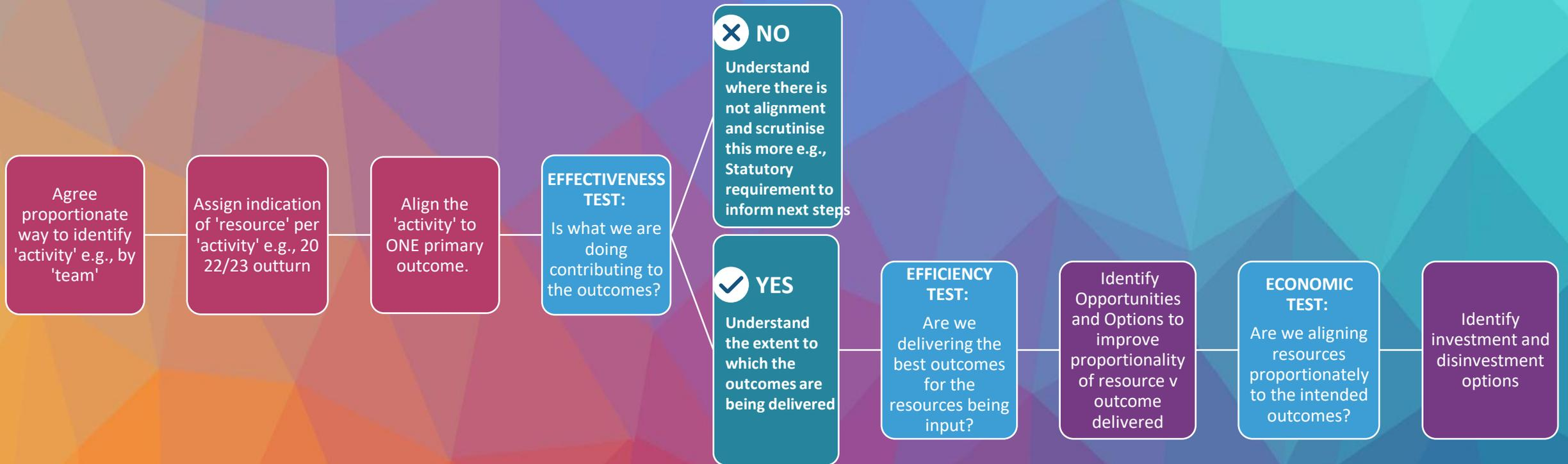
Are we aligning resources proportionately to intended outcomes? Strategic Pass

Applying Value for Money tests to Sustainable Transformation

EFFECTIVE Is what we are doing contributing to the outcomes? First pass	EFFICIENT Are we delivering the best outcomes for the resources being input? Second pass	ECONOMIC Are we aligning resources proportionately to intended outcomes? Strategic Pass
<ul style="list-style-type: none">▪ Service and activity identification.▪ Collaborative alignment to the interpretations of the Strategic Outcomes.▪ Gap Analysis.▪ Opportunity Identification.	<ul style="list-style-type: none">▪ Understanding of Impact (e.g., KPIs, customer feedback).▪ Benchmarking.▪ Cost vs benefit analysis.▪ Opportunity Identification.▪ Opportunity Quantification (BAU/ Transformation).	<ul style="list-style-type: none">▪ Prioritisation of cost & impact.▪ Benchmarking.▪ Opportunity Identification.▪ Opportunity Quantification (BAU/ Transformation).▪ Collaboration with SLT.▪ Transformation Portfolio.▪ Service Plan inputs.



The Approach





Sandwell
Metropolitan Borough Council

WE ARE
SANDWELL!



Flexible Use of Capital Receipts

Background

1. In the 2022/23 Provisional Local Government Finance Settlement the following was announced:
Extension of the flexibility to use capital receipts to fund transformation projects
2. We are also announcing a 3-year extension from 2022-23 onwards of the existing flexibility for councils to use capital receipts to fund transformation projects that produce long-term savings or reduce the costs of service delivery. We will provide further details on the extension in due course.
3. On 4 April 2022, the Department of Levelling Up, Housing, and Communities (DLUHC) confirmed this extension and published Guidance and a Direction. The Direction and Guidance were subject to a revision published on 2 August 2022 which included clarifications on the exclusion of receipts generated from the sale of assets to group companies.
4. The Council has previously not looked to make use of this flexibility, however with an increased number of transformational projects underway and being developed to improve service delivery and efficiency, this strategy has been developed to enable potential use of this flexibility to fund eligible expenditure. The Medium Term Financial Strategy Update Autumn 2023 that was taken to Cabinet on 15th November 2023 referred to the Council's intention to now make use of this flexibility.
5. An initial draft of 2023/24 projects that could be funded from capital receipts was submitted to DLUHC in December 2023 and this builds on that to include potential areas for 2024/25.

Objectives and Purpose

6. This Strategy is intended to enable the Council to potentially take advantage of the flexibility to use capital receipts to fund transformation costs if appropriate.
7. The Strategy will form part of the delivery of the Council's revised Corporate Plan (June 2023 Cabinet) assisting in the 'making the most of resources' strand of the One Council One Team strategic outcome. It will also support several areas within the Corporate Oversight theme of the Corporate Improvement Plan.
 - a. The objectives of this Strategy are to:
 - Identify projects that are considered to be eligible, and which could be funded by this method;
 - Identify actual and potential capital receipts that could be utilised to fund transformation projects;
 - In subsequent years, report on the progress of projects approved in previous years.

Projects Considered Eligible for Funding from use of Flexible Capital Receipts

8. A summary of projects identified included in this Strategy as being potentially eligible for capital receipts funding is summarised below, with a description of the project, project objectives, and potential planned use of receipts.

Project	Description	Service Transformation / Savings	Saving Type	Planned Use of Receipts	
				2023/24 £000	2025/25 £000
Implementation of Oracle Fusion	Oracle Fusion system implemented across finance, HR, payroll, projects	More efficient payroll, HR, and finance services with targeted savings of at least £500k from 2025/26	Improving systems and processes to provide more efficient and consistent service delivery	2,700	1,000
Financial Accounting Process Redesign	Improvements in working practices and working papers for financial accounts. Finance element of asset system implemented	Standard processes and working papers in place to enable year end accounts to be produced efficiently and to appropriate external audit standards	Improving systems and processes to provide more efficient and consistent service delivery	430	
Transactional Finance Redesigns	Working with an external partner to review and redesign how cash payments are streamlined, the management of appointee/deputyships and business support	Savings being identified relating to the following areas Cashless strategy £190k Brokerage /Appointeeship £200k	Funding the cost of service reconfiguration, restructuring or rationalisation where this leads to ongoing efficiency savings or service transformation	340	
Implementation of an Asset Rationalisation Strategy	The adoption of a corporate landlord model with all building assets being managed centrally combined with an active disposals programme of surplus assets	Improved efficiencies and consistency in managing buildings with targeted savings of £1.6m	Improving systems and processes to provide more efficient and consistent service delivery	32	
Adult Social Care Transformation – digital / assistive technology	Engagement of an external strategic partner to redesign how residents access services alongside partner organisations and improve workforce recruitment and retention. Investment in digital and assistive technology to improve independence	The reduction in direct care costs due to improvements in support from digital technology have targeted savings of £200k rising to £500k from 2025/26	Driving a digital approach to the delivery of more efficient public services and how the public interacts with authorities	95	1,000
Visitor Services Business Plan Review	Review of the Sandwell Valley business planning documents with an external partner to identify risks to delivery and test financial assumptions	Delivery of additional visitor services income to improve the financial sustainability of the visitor services offering	Setting up commercial or alternative delivery models to deliver services more efficiently and bring in income	30	
Grounds Maintenance	Overall review of Grounds Maintenance	Delivery of service efficiency savings in this area	Investment in service reform feasibility work	15	
Waste Collection Review	Review of waste collection services including garden waste collection	Delivery of additional income related to garden waste collection and service efficiencies in waste collection service	Setting up commercial or alternative delivery models to deliver services more efficiently and bring in income	50	

Vehicle Fleet Review	Review to identify rationalisation and/or alternative delivery options of fleet vehicles used in waste collection	Review to identify rationalisation and/or alternative delivery options of fleet vehicles used in waste collection	Investment in service reform feasibility work	25	
Contract Management Improvements	Review of contract management arrangements	Delivery of corporate contract management training to 170 staff, standard templates, and guidance	Improving systems and processes to provide more efficient and consistent service delivery	20	
Various commercialisation projects	Corporate transformation project support to services on commercialisation	Reviewing service delivery models to identify commercial opportunities and deliver additional income or maximise existing income streams	Setting up commercial or alternative delivery models to deliver services more efficiently and bring in income	70	
Staff Exit Costs	Costs of restructures to deliver savings/service changes	Realisation of ongoing savings from reduced staffing costs	Funding the cost of service reconfiguration, restructuring or rationalisation where this leads to ongoing efficiency savings or service transformation	1,000	
Adult Social Care - STAR	Change to Adult Social Care STAR service	Reduced Service costs realised in 23/24 financial year	Funding the cost of service reconfiguration, restructuring or rationalisation where this leads to ongoing efficiency savings or service transformation	18	
Customer Service Transformation	Review of customer journey and current contact centre model	Increased efficiency of customer interactions and improved use of new technology with savings realised from 25/26	Improving systems and processes to provide more efficient and consistent service delivery		1,000
Total				4,825	3,000

Fees and Charges

The general approach has been to increase fees & charges by 5% (unless otherwise directed/constrained by Government or regulation) or where there are compelling reasons for increasing beyond these factors as set out below.

Directorate	Service	2024/25 % Fee Increase	Rationale for Increase
Adult Social Care	Community Meals (excluding Meals on Wheels), Community Alarms	7%	In line with inflation
Adult Social Care	Community Meals	20%	Aiming to reduce subsidy and move closer to achieving cost recovery
Children's Services	Sandwell Residential Education Service	5%-8%	Standard increases, with the exception of high season charges at Ingestre Hall, Edgmond Hall and Frank Chapman Centres, where the aim of higher increases is to drive occupancy in mid and low seasons, aiming to have centres occupied for as much of the school year as possible, increasing attendance and positive outcomes for Sandwell children
Children's Services	Adult and Family Learning Course Fees	9% (where fees currently charged)	Aiming to reduce subsidy and move closer to achieving cost recovery
Children's Services	Youth Services	10%-100%	Aiming to reduce subsidy and move closer to achieving cost recovery
Borough Economy	Community Facilities, Green Services, Green Spaces, Visitor Services, Events	5%	Standard increase
Borough Economy	Museums and Arts (excluding fees on next slide)	5%-7%	In line with inflation
Borough Economy	Pest Control (excluding missed appointments) and Transit Sites	5%	Standard increase
Borough Economy	Bulky Waste Collections (excluding Fridge/Freezers)	11%+	To bring fees closer into alignment with local authority neighbours
Borough Economy	Allotments	12%	Fees not increased for over 10 years
Borough Economy	Libraries	7%-43%	Cost recovery. Larger increases relate to photocopying, printing and postage, and are due to increased costs of materials and postage

Borough Economy	Highways Act Permits, Licences, Traffic Orders and Inspections	10%	Benchmarked with other West Midlands local authorities and increased accordingly
Borough Economy	Off Street Car Parking	5% -33%	Revised car parking charges agreed by Cabinet on 21 June 2023 (following original report on 20 th July 2022)
Borough Economy	Car Parking Waivers, Parking Permits, Event Parking and Regulation Charges	15%	To encourage use of sustainable transport methods, to offset increased costs, and to bring into line with other local authority charges
Borough Economy	Museums - Adult Tours, Handling Collections and Living History Events at Oak House Museum, and Use of Large Room at Haden Hill House,	10%-43%	Aiming to recover costs, and to bring room hire charges into line with Libraries
Borough Economy	Environmental Protection – Fixed Penalty Notices	50%-233%	Increased to upper limit set by DEFRA to discourage antisocial behaviour
Borough Economy	Scrap Metal Licences and Mobile Trading Consents	5%	Standard increase
Borough Economy	Animal Licences, Skin Piercing Premises Licences, Food Safety Inspections/Certificates, Sex Establishment Licences	8%-14%	Cost recovery
Borough Economy	Pest Control – Missed Appointments	44%	Fee aligned with advisory visit fee, as cost incurred by the Council is the same in either circumstance
Housing	Community Facilities, Mobility Service, Garages	5%	Standard increase
Housing	Private Sector Housing	7%	In line with inflation
Law and Governance	Legal Services	5%	Standard increase
Law and Governance	Registration Services	7%	In line with inflation
Public Health	Landfill Location Checks / Contaminated Land	5%	Standard increase
Regeneration and Growth	Building Control, Property Searches, Land Charges, Markets (excluding West Bromwich Indoor Market)	5%	Standard increase
Regeneration and Growth	Facilities Management	10%	Cost recovery (taking into account significantly increased utility costs over previous two years)
Regeneration and Growth	Planning Pre-Application Fees	10%	Cost recovery (taking account of significantly increased staff costs)
Regeneration and Growth	Planning Fees	25%+	Statutory fees (set by Government)

SANDWELL MBC - GENERAL FUND BUDGET SUMMARY

	Current	Draft	Forecast Draft Budgets			
	Budget 2023/24 £000	Budget 2024/25 £000	2025/26 £000	2026/27 £000	2027/28 £000	2028/29 £000
Service Directorates						
Corporate Management	(183.0)	469.2	483.4	498.2	513.5	529.5
Finance	19,500.0	22,015.2	23,250.0	24,186.9	25,161.2	26,174.5
Legal & Governance	7,303.0	7,465.2	8,053.0	8,581.9	9,097.6	9,633.9
Adult Social Care	85,831.0	86,448.1	96,515.5	102,447.5	106,914.6	111,459.5
Children's Services	91,455.0	104,354.8	111,083.7	112,829.3	115,104.7	117,411.2
Public Health	64.0	-	190.4	388.4	594.3	808.5
Regeneration & Growth	11,389.0	10,310.7	11,082.5	12,034.7	12,681.0	13,353.1
Housing & Assets	2,303.0	3,017.8	2,910.8	3,262.4	3,602.8	3,956.8
Assistant Chief Executive	7,550.0	8,186.1	8,925.9	9,322.5	9,938.8	10,579.8
Borough Economy	69,875.0	73,477.4	77,924.0	81,449.4	84,402.5	87,393.7
Council Wide	-	-	(1,700.0)	(2,900.0)	(2,900.0)	(2,900.0)
Total Service Directorate	295,087.0	315,744.5	338,719.2	352,101.2	365,111.0	378,400.5
Capital Charges	(26,461.0)	(26,461.0)	(26,461.0)	(26,461.0)	(26,461.0)	(26,461.0)
Central Items	9,462.0	10,493.0	10,778.0	11,061.0	11,061.0	11,061.0
Contingency	8,812.0	2,671.0	2,931.0	2,941.0	2,955.2	2,963.7
Total Council Service Costs	286,900.0	302,447.5	325,967.2	339,642.2	352,666.2	365,964.2
External Interest Payments	15,000.0	20,136.0	22,100.0	20,600.0	21,700.0	22,300.0
Interest and Dividend Receipts	(7,500.0)	(10,000.0)	(10,000.0)	(9,000.0)	(9,000.0)	(9,000.0)
Contribution to/ (from) Earmarked Reserves	2,315.0	5,893.2	-	-	-	-
Revenue Contributions to Capital Expenditure	6,282.0	-	-	-	-	-
Contribution to/ (from) General Balances	521.0	-	-	-	-	-
Net Cost of Borough Services	303,518.0	318,476.7	338,067.2	351,242.2	365,366.2	379,264.2
West Midlands Integrated Transport Levy	13,977.0	14,396.0	14,828.0	15,273.0	15,273.0	15,273.0
West Midlands Magistrates Courts	41.0	41.0	41.0	41.0	41.0	41.0
Environment Agency (Flood Defence Levy)	88.0	94.0	94.0	94.0	94.0	94.0
Net Borough Expenditure	317,624.0	333,007.7	353,030.2	366,650.2	380,774.2	394,672.2
Funding						
Non-Ringfenced Grants						
New Homes Bonus	(111.0)	(776.0)	-	-	-	-
Services Grant	(3,953.0)	(648.0)	-	-	-	-
Non-Domestic Rates						
Retained Business Rates	(109,560.0)	(114,106.0)	(116,388.0)	(118,716.0)	(121,090.0)	(123,512.0)
Section 31 Grants	(38,188.0)	(38,123.0)	(38,885.0)	(39,663.0)	(40,456.0)	(41,265.0)
Top-up Grant	(38,701.0)	(42,378.0)	(43,226.0)	(44,091.0)	(44,973.0)	(45,872.0)
Collection Fund (Surplus)/ Deficits						
Non-Domestic Rates	(52.0)	(1,607.0)	-	-	-	-
Council Tax	(50.0)	500.0	-	-	-	-
Amounts Raised from Council Tax	(127,009.0)	(135,869.7)	(142,031.0)	(148,472.0)	(155,205.0)	(162,243.0)
Projected (Surplus)/ Deficit	-	-	12,500.2	15,708.2	19,050.2	21,780.2

SANDWELL METROPOLITAN BOROUGH COUNCIL

COUNCIL TAX

2024/25

Band	Sandwell Metropolitan Borough Council			Fire	Police	Total
	Core Council Tax	Adult Social Care Precept	Sandwell Total			
A	£990.33	£167.72	£1,158.05	£50.13	£143.70	£1,351.88
B	£1,155.39	£195.67	£1,351.06	£58.49	£167.65	£1,577.20
C	£1,320.44	£223.63	£1,544.07	£66.84	£191.60	£1,802.51
D	£1,485.50	£251.58	£1,737.08	£75.20	£215.55	£2,027.83
E	£1,815.61	£307.49	£2,123.10	£91.91	£263.45	£2,478.46
F	£2,145.73	£363.39	£2,509.12	£108.62	£311.35	£2,929.09
G	£2,475.83	£419.30	£2,895.13	£125.33	£359.25	£3,379.71
H	£2,971.00	£503.16	£3,474.16	£150.40	£431.10	£4,055.66
NOTE: The Council Tax levels shown above apply to properties with 2 or more adults. Single person households will pay 25% less than this.						
2024/25	Increase					
2024/25	Band D Amount		£1,737.08	£75.20	£215.55	£2,027.83
2023/24	Band D Amount		£1,654.52	£73.02	£202.55	£1,930.09
2024/25	£ Increase		£82.56	£2.18	£13.00	£97.74
2024/25	% Increase		4.99%	2.99%	6.42%	5.06%
Amount to be Raised			£135,869,698	£5,881,939	£16,859,733	

DSG and Schools Funding 2024/25Recommendations

1. In respect of the 2024/2025 schools funding formula for Sandwell schools, consider the outcome of the consultation proposals following review by the Schools Forum, as shown in Annex A as follows and that approval be given to:
 - (a) adopting the minimum transition option for calculating schools funding in 2024/25
 - (b) setting the Growth Funding at £1.60m
 - (c) The introduction of a Falling Rolls Fund in 2024/25
 - (d) the transfer of £0.512m funding from the Schools Block to the Central Schools Services Block (CSSB) to fund the attendance service
 - (e) the CSSB, De-delegated and Education Function proposals as set out in Annex A (with the exception of Schools in Financial Difficulty).
 - (f) Adopt the allocation by block per paragraph 5 of this Appendix; and
 - (g) That Cabinet note the details of the Schools Funding Settlement.

Schools Funding Settlement

2. The Schools Revenue Funding 2024/25 Operational Guide requires the Council to engage in open and transparent consultation with maintained schools and academies in their area, as well as with their school's forum about any changes to the local funding formula, including the principles adopted and any movement of funds between blocks.
3. The Council is responsible for making the final decisions on the formula and for ensuring there is sufficient time to gain political approval before the funding is distributed to schools - deadline 28 February 2024.
4. The contents of this report were considered by Schools Forum at their meeting of 11th December 2023.
5. As part of the budget process the Council also allocates the Dedicated Schools Grant (DSG) to schools in consultation with the Schools Forum. The government has announced the gross 2024/25 Dedicated Schools Grant (DSG), for all Sandwell schools in the sum of £466.2m. This represents an increase of 9.64% from corresponding amount in 2023/24. This is before recoupment for Academies and Free Schools which will be calculated later and therefore the amount available for distribution by the Council will be lower than this headline figure. The significant increase in Early Year's Block is due mainly to the expanded Early Years entitlements. Any grant amount unspent will probably be recouped back by government. A summary of the 2024/25 DSG by block is shown below:

DSG Block	Allocation prior to Adjustments	Adjustments	Allocation after adjustments
	£m	£m	£m
Schools Block	349.852	(3.276)	346.576
Central School Services	2.381	0	2.381
High Needs	75.436	(4.490)	70.946
Early Years	38.535	0	38.535
Total	466.204	(7.766)	458.438

Context and Key Issues

6. There have been a few changes announced by the DfE/ESFA in the Summer 2023 on the way schools will be funded from 2024/25 and these are summarised below.
7. In 2024/25, each local authority will continue to be required to bring their own formulae closer to the schools direct National Funding Formula (NFF). There is an expectation that the full move to the NFF will be completed by 2027/28.
8. The Mainstream Schools Additional Grant (MSAG) is being rolled into the schools NFF from 2024/25. To ensure schools do not lose funding as a result of this change, additional funding has been added to each school's MFG baseline. The amount added reflects the number of pupils included in the school's MFG baseline.
9. Split sites funding is now mandatory and is calculated using the DfE formula.
10. The Minimum Funding Guarantee will continue in 2024/25 to be between +0.0% and +0.5% without the need for a disapplication request to the DfE.
11. The basic structure of the high needs NFF for 2024/25 is not changing.
12. Local authorities will continue to be able to transfer up to 0.5% of their schools block to other blocks of the DSG, with Schools Forum approval. A disapplication request is required for transfers above 0.5%, or for any amount without Schools Forum approval. The authority will once again be requesting a movement of funding from the Schools Block to the Central Schools Services Block.

Background/Context

13. There were 7 proposals/questions asked in the schools funding consultation 2024/25 (5 to academies). Questions asked and responses to each are detailed in Annex A.

- a. Question 1: At the request of Schools Forum three modelling options were pulled together in order to demonstrate what a school's funding could potentially be if they chose to move 10% closer to the NFF, 20% closer and if they chose to move directly to the NFF.
- b. It was stressed that the funding that was modelled in each option was to be a guide only and did not represent the actual amount each school would get. This was due to the following large number of assumptions made which were not known at the time of the consultation:
- The data used in the modelling is from the October 2022 census data and the final funding model will be based upon and updated with the latest October 2023 census.
 - The Mainstream Schools Grant (MSAG) was a separate grant in 2023/24 but will be rolled into the 2024/25 schools block.
 - An assumption at this stage that Growth Fund will make use of the brought forward balances and so will be set at £1.60m (see Question 2)
 - An assumption at this stage that £0.512m will be transferred from the Schools Block to Central Schools Services Block (see question 3)
 - The final DSG will not be announced until December 2023
- c. It was important that schools noted the context of the question and provide their views on how quickly they would wish to move towards the National Funding Formula: There were 3 possible answers/options given:
- Option 1: Minimum Transition
 - Option 2: Accelerated Transition
 - Option 3: Move directly to the NFF.
- d. Question 2: Schools and School Forums were asked how much growth fund they would like to see top sliced from their DSG with 2 response options being the full £1.9m or making use of the brought forward thereby reducing this to £1.6m.
- e. Growth fund has been part of the school's consultation for a number of years and is used to support growth in pre-16 pupil numbers to meet basic need, additional classes need, infant class size regulation and to meet the costs necessary for new schools.
- f. Question 3: Schools and School Forums were asked if they would support the introduction of a Falling Rolls Fund.
- g. Question 4: Schools and School Forums were asked if they would support the movement of funding from the Schools Block to the Central Schools Services Block to the value of £0.512m in order that the attendance and safeguarding service could provide services to both the maintained and academy sector.
- h. Question 5: Schools were asked if they supported the proposals outlined in the Central Schools Services Block which were unchanged from 2023/24 (Outlined in Annex A).
- i. Question 6: Maintained Schools were asked if they supported the De-delegated proposals which were unchanged from 2023/24 (Outlined in Annex A).

- j. Question 7: Maintained Schools were asked if they supported the Education Functions proposals which were unchanged from 2023/24 (Outlined in Annex A).

Alternative Options

14. The consultation with schools resulted in the option to move their funding closer to the National Funding Formula (NFF) by 10% as a minimum. The primary sector predominantly chose to move to the NFF at this slower pace. The secondary sector preference however was to move directly to the NFF in 2024/25.
15. There is an alternative option whereby cabinet can overrule schools' overall preferences and approve the move where funding, in 2024/25, immediately mirrors the NFF.
16. Moving to the NFF in 2024/25 will mean Sandwell schools will be funded consistently as part of the Governments plan for fair funding for all at a much faster pace. However, and as can be seen at Annex A below, majority of Sandwell's schools are not in favour of this option. In addition, it will result in more turbulence (the number of gainers and losers) within the system.

Implications

Resources:	This report will affect the funding received by individual schools in 2024/25. The schools block of the DSG is £349.852m and all of this will be distributed to schools via the Schools Funding Formula.
Legal and Governance:	The Authority must adhere to the Schools and Early Years Finance (England) Regulations 2022
Risk:	<p>The Corporate Risk Management Strategy (CRMS) has been complied with – to identify and assess the significant risks associated with this decision. This includes (but is not limited to) political, legislation, financial, environmental and reputation risks.</p> <p>As set out in paragraph 4.1 the LA has undertaken its duty to ensure all schools and interested stakeholders have been consulted on around the changes to their funding allocations from previous years. The recommendation by School Forum members to adopt option 1 will see schools moving another 10% closer to the National Funding Formula (NFF).</p> <p>Despite the Government providing additional funding schools will continue to experience budget pressures from rising costs and inflation. There are an increased number of small and Primary schools who will find it difficult to set balanced budgets as we move to the NFF. The council do not have the power to mitigate these risks as this sits with the Governing Body. The LA closely monitors school budgets through submission of budget plans and termly monitoring reports.</p>
Equality:	The DfE has undertaken an equalities impact assessment of the national funding formula for schools and high needs. The analysis is also based on the assumption that local authorities will fund their schools in accordance with the national funding formula.
Health and Wellbeing:	The proposals in this report have no impact on health and wellbeing
Social Value:	Sandwell is committed to providing a first-class education for all children, irrespective of their backgrounds, and to level up opportunity so that all children can realise their potential, preparing them for a fulfilling and successful adult life.
Climate Change:	There are no climate change implications
Corporate Parenting:	There are no Corporate Parenting implications

Annex

Annex A - Consultation Questions and Responses

Background Papers

Schools Operational Guide 2024/25

Responses

The table below compares responses from the previous 4 years:

	Primary	%	Secondary	%	TOTAL	%
2020-21	56/94	60%	9/18	50%	65/112	58%
2021-22	60/95	63%	10/20	50%	70/115	61%
2022-23	43/94	46%	10/20	50%	53/114	46%
2023-24	55/94	59%	6/20	30%	61/114	54%
2024-25	55/94	59%	10/20	50%	65/114	57%

Question 1

Please indicate the option you prefer to use for calculating schools funding for 2024/25? There were 3 possible responses which were:

- OPTION 1 - Minimum transition
- OPTION 2 - Accelerated transition
- OPTION 3 – National Funding Factor (NFF) values

Q1: Overall Responses	Total	%
OPTION 1 - Minimum Transition	51	78%
OPTION 2 - Accelerated Transition	5	8%
OPTION 3 - National Funding Formula Factor	9	14%
Grand Total	65	100%

Q1: Detailed Responses	Total
Minimum Transition	51
Primary	47
Secondary	4
Accelerated Transition	5
Primary	4
Secondary	1
National Funding Formula Factor Values	9
Primary	4
Secondary	5
Grand Total	65

Question 2

Do you agree to the use of the Brought Forward of £0.282m to set the Pupil Number Growth Fund?
There were 2 possible responses which were:

- YES
- NO

Q2: Overall Responses	Total	%
YES – Utilise the Brought Forward	56	86%
NO – Do NOT use the Brought Forward	9	14%
Grand Total	65	100%

Q2: Detailed Responses	Total
YES - Utilise the B/F	56
Primary	47
Secondary	9
NO – Do not utilise B/F	9
Primary	8
Secondary	1
Grand Total	65

Question 3

Do you agree to the introduction of a Falling Rolls Fund (FRF)? There were 2 possible responses which were:

- YES
- NO

Q3: Overall Responses	Total	%
YES – Agree with the introduction of a FRF	44	68%
NO – Do NOT agreed with the introduction of a FRF	21	32%
Grand Total	65	100%

Q3: Detailed Responses	Total
YES – introduce a FRF	44
Primary	38
Secondary	6
NO – Do NOT agree with a FRF	22
Primary	18
Secondary	4
Grand Total	66

Question 4

Do you agree to the top slice of £512,000 from the Schools Block to the Central Schools Services Block (CSSB) to fund the Attendance Team? There were 2 possible responses which were:

- YES
- NO

Q4: Overall Responses	Total	%
YES – agree to £512k top slice	57	88%
NO – Do NOT agree to £512k top slice	8	12%
Grand Total	65	100%

Q4: Detailed Responses	Total
YES – agree to £512k top slice	57
Primary	47
Secondary	10
NO – do NOT agree to £512k top slice	8
Primary	7
Secondary	1
Grand Total	65

Question 5

Do you agree with the indicative allocation of the CSSB?

Q5: Responses	YES	NO
CSSB1 – Statutory & Regulatory /Welfare and Asset Man	57	8
CSSB2 Admissions Service	57	8
CSSB3 Historical Commitment Pensions Administration	57	8
CSSB4 Schools Forum	57	8

Question 6 and 7

Please indicate YES / NO if you agree with the De-delegated and Education Functions Proposals?
There were 2 possible responses which were either Yes or No to each of the proposals.

De-Delegation

Q6: Responses	YES	NO
DD1 Health & Safety Licences	43	8
DD2 EVOLVE	50	1
DD3 Union Facilities Time	33	18
DD4 School Improvement	44	7
DD5 Schools in Financial Difficulty	31	20

Education Functions proposals

Q7: Responses	YES	NO
EF1 Education Benefits Team	45	6
EF2 Children's Clothing Support Allowance	32	19

General Fund Capital Programme

2023/24 to 2027/28

Summary General Fund - 5 Year Approved Capital Programme						
	2023/24	2024/25	2025/26	2026/27	2027/28	TOTAL
Service	Revised Base Budget	Revised Base Budget	Revised Base Budget	Revised Base Budget	Revised Base Budget	
	£000	£000	£000	£000	£000	£000
Adult Social Care	329	763	-	-	-	1,092
Borough Economy	25,661	19,852	26,284	8,334	8,334	88,465
Finance	9,305	2,428	1,200	1,200	1,200	15,333
Children's Services	7,732	12,300	10,000	10,000	10,000	50,032
Housing	5,512	13,716	4,800	4,800	4,800	33,628
Law & Governance	197	3,610	-	-	-	3,807
Regeneration & Growth	26,553	56,728	11,065	2,100	2,100	98,546
Grand Total	75,289	109,397	53,349	26,434	26,434	290,903
Financing	£000	£000	£000	£000	£000	£000
Total Grant Funded Schemes	49,165	93,516	46,254	21,339	21,339	231,613
Total Prudential Funded Schemes	25,977	12,321	4,995	2,995	2,995	49,283
Total Capital Receipts Funded Schemes	-	-	2,100	2,100	2,100	6,300
Total RCCO Funded Schemes	147	3,560	-	-	-	3,707
Grand Total	75,289	109,397	53,349	26,434	26,434	290,903

Summary General Fund - Pipeline Capital Project Requests

	2023/24	2024/25	2025/26	2026/27	2027/28	TOTAL
Service	Revised Base Budget	Revised Base Budget	Revised Base Budget	Revised Base Budget	Revised Base Budget	
	£000	£000	£000	£000	£000	£000
Adult Social Care	0	563	-	-	-	563
Borough Economy	0	20,522	37,337	39,884	-	97,743
Finance	0	1,216	-	-	-	1,216
Children's Services	0	8,155	8,135	935	-	17,225
Housing	0	-	-	-	-	-
Law & Governance	0	1,625	-	-	-	1,625
Regeneration & Growth	0	2,998	4,732	-	-	7,730
Grand Total	0	35,079	50,204	40,819	0	126,102
Financing	£000	£000	£000	£000	£000	£000
Total Grant Funded Schemes	-	25,896	42,183	32,963	-	101,042
Total Prudential Funded Schemes	-	9,183	8,021	7,856	-	25,060
Total Capital Receipts Funded Schemes	-	-	-	-	-	-
Total RCCO Funded Schemes	-	-	-	-	-	-
Grand Total	-	35,079	50,204	40,819	-	126,102

Summary General Fund - 5 Year Approved Capital Programme & Pipeline Capital Project Requests

	2023/24	2024/25	2025/26	2026/27	2027/28	TOTAL
Service	Revised Base Budget	Revised Base Budget	Revised Base Budget	Revised Base Budget	Revised Base Budget	
	£000	£000	£000	£000	£000	£000
Adult Social Care	329	1,326	0	0	0	1,655
Borough Economy	25,661	40,374	63,621	48,218	8,334	186,208
Finance	9,305	3,644	1,200	1,200	1,200	16,549
Children's Services	7,732	20,455	18,135	10,935	10,000	67,257
Housing	5,512	13,716	4,800	4,800	4,800	33,628
Law & Governance	197	5,235	0	0	0	5,432
Regeneration & Growth	26,553	59,726	15,797	2,100	2,100	106,276
Grand Total	75,289	144,476	103,553	67,253	26,434	417,005
Financing	£000	£000	£000	£000	£000	£000
Total Grant Funded Schemes	49,165	119,412	88,437	54,302	21,339	332,655
Total Prudential Funded Schemes	25,977	21,504	13,016	10,851	2,995	74,343
Total Capital Receipts Funded Schemes	-	-	2,100	2,100	2,100	6,300
Total RCCO Funded Schemes	147	3,560	-	-	-	3,707
Grand Total	75,289	144,476	103,553	67,253	26,434	417,005

SMBC 5 YEAR CAPITAL PROGRAMME - GENERAL FUND

Approved Capital Programme

	2023/24	2024/25	2025/26	2026/27	2027/28	Total	
Service / Scheme	Revised Base Budget £000	Revised Base Budget £000	Revised Base Budget £000	Revised Base Budget £000	Revised Base Budget £000	£000	Funding Source
Adult Social Care							
ASC Capital Grant - Harvest View	0	763	-	-	-	763	Grant
ASC System Development	260	-	-	-	-	260	Grant
Contaminated Land Grant	8	-	-	-	-	8	Grant
Swift Impress System	61	-	-	-	-	61	Prudential
Adult Social Care Total	329	763	-	-	-	1,092	

Borough Economy							
Environmental Improvements to Neighbourhoods	17	-	-	-	-	17	Prudential
Forge Mill Farm	2	-	-	-	-	2	Prudential
Lightwoods Park	16	-	-	-	-	16	Prudential
Lightwoods Park HLF	379	-	-	-	-	379	Grant
Manor House - Phase 2	12	-	-	-	-	12	Prudential
Manor House Conservation Plan	241	-	-	-	-	241	Prudential
Oakhouse Barns Resoration Project	10	-	-	-	-	10	Prudential
Oakhouse Barns Resoration Project	125	-	-	-	-	125	Grant
Total Birchley Island	2,685	-	-	-	-	2,685	Grant
Total Birchley Island	0	3,190	-	-	-	3,190	Prudential
Total Local Network Improvement Plan (LNIP)	2,756	2,809	1,798	1,798	1,798	10,959	Grant
Total Main Programme (Council Resources) (Excl Birchley Island)	8,077	2,131	295	295	295	11,093	Prudential
Total Highways Maintenance & Structures	5,481	4,741	4,741	4,741	4,741	24,445	Grant
Total Self Financing Schemes (Excl TT)	3,330	1,211	-	-	-	4,541	Grant
Vehicles	1,500	1,500	1,500	1,500	1,500	7,500	Prudential
LUF - Haden Hill Leisure Centre	640	3,410	15,950	-	-	20,000	Grant
LUF - Haden Hill Leisure Centre	0	-	2,000	-	-	2,000	Prudential
WMCA - PMF Play & Education Barn Project	190	360	-	-	-	550	Grant
WMCA - The Railer / Cracker improvement Projects	0	500	-	-	-	500	Grant
West Smethwick Park HLF	200	-	-	-	-	200	Grant
Borough Economy Total	25,661	19,852	26,284	8,334	8,334	88,465	

Finance							
ICT - End User Computing	2,823	1,200	1,200	1,200	1,200	7,623	Prudential
Oracle Fusion ERP System	6,482	1,195	-	-	-	7,677	Prudential
Public Realm	0	33	-	-	-	33	Grant
Finance Total	9,305	2,428	1,200	1,200	1,200	15,333	

Children's Services							
BSF - ICT Element	80	-	-	-	-	80	Prudential
Orchard Building Works (Primrose)	37	-	-	-	-	37	Grant
PLAY Pathfinder	6	-	-	-	-	6	Grant
Devolved Formula Capital	1,300	-	-	-	-	1,300	Grant
Devolved Formula Capital - PRU's	80	-	-	-	-	80	Grant
Devolved Formula Capital - School Contribution	1,200	-	-	-	-	1,200	Grant
Provisional Grant Allocation	0	10,000	10,000	10,000	10,000	40,000	Grant
Youth Centre Queens Way	5	-	-	-	-	5	Grant
Schools Capital Programme Schemes:							
Brades Lodge	344	1,000	-	-	-	1,344	Grant
Bristnall Hall Academy	10	-	-	-	-	10	Grant
Connor Education Centre	40	-	-	-	-	40	Grant
ESFA Shireland Primary Free school	61	-	-	-	-	61	Grant
Feasibility Work Expansion of Secondary	300	-	-	-	-	300	Grant
Great Bridge Primary	19	-	-	-	-	19	Grant
Health Futures UTC	1,476	1,300	-	-	-	2,776	Grant
New Oldbury Primary - Lightwoods	174	-	-	-	-	174	Grant

Ormiston Sandwell Community Academy (OSCA)	401	-	-	-	-	401	Grant
Priority Primary Expansion	15	-	-	-	-	15	Grant
Q3 Langley Phase 3	4	-	-	-	-	4	Grant
School Condition - LifeCycle property maintenance	1,877	-	-	-	-	1,877	Grant
School Kitchen Repairs	3	-	-	-	-	3	Grant
Shenstone (Evolve)	200	-	-	-	-	200	Grant
West Bromwich Collegiate Academy - Phase 2	100	-	-	-	-	100	Grant
Children's Services Total	7,732	12,300	10,000	10,000	10,000	50,032	

Housing							
Charlemont Community Centre	37	-	-	-	-	37	Prudential
DFG	4,500	12,761	4,800	4,800	4,800	31,661	Grant
Empty Properties	100	585	-	-	-	685	Prudential
HMRA Ringfenced Receipts - Vulnerable Homeowners	373	-	-	-	-	373	Prudential
Housing Stock Condition Survey	0	29	-	-	-	29	Prudential
Self Service Customer Portal	115	-	-	-	-	115	Prudential
The Public	0	341	-	-	-	341	Prudential
Vulnerable Homeowners Improvements (Kick Start)	386	-	-	-	-	386	Prudential
Warm Homes Healthy People	1	-	-	-	-	1	Grant
Housing Total	5,512	13,716	4,800	4,800	4,800	33,628	

	2023/24	2024/25	2025/26	2026/27	2027/28	Total	
Service / Scheme	Revised Base Budget £000	Revised Base Budget £000	Revised Base Budget £000	Revised Base Budget £000	Revised Base Budget £000	£000	Funding Source
Law & Governance							
New Cemetery - West Bromwich	20	3,560	-	-	-	3,580	RCCO
Case Management System	50	50	-	-	-	100	Prudential
Rowley Cemetery	127	-	-	-	-	127	RCCO
Law & Governance Total	197	3,610	-	-	-	3,807	
Regeneration & Growth							
Access Fund	334	300	300	300	300	1,534	Prudential / Capital Receipts
Blackheath Library - Fit Out Costs	56	-	-	-	-	56	Prudential
Brindley II	21	-	-	-	-	21	Prudential
BSF - Schools for the Future	73	-	-	-	-	73	Grant
Childrens Trust Accommodation Works	145	-	-	-	-	145	Grant
Coroners Court Refurbishment - Jack Judge House	434	-	-	-	-	434	Prudential
King Street, Wednesbury Health Centre	1,467	-	-	-	-	1,467	Prudential
Mobile Working	0	41	-	-	-	41	Grant
PMA - The Central Sixth Form Building Works	500	-	-	-	-	500	Prudential
PMA Capitalisation	855	800	800	800	800	4,055	Prudential / Capital Receipts
Property Refurbishment - WPV Sandwell Council House	911	1,000	1,000	1,000	1,000	4,911	Prudential / Capital Receipts
Property Refurbishment - WPV Sandwell Council House	1,017	-	-	-	-	1,017	Prudential
PSDS Heat Pump Technology	247	-	-	-	-	247	Grant
Regeneration Reserve	1,109	-	-	-	-	1,109	Grant
Sandwell Aquatics Centre	4,514	468	-	-	-	4,982	Grant
Section 106 Schemes	204	2,615	-	-	-	2,819	Grant
UK Shared Property Fund	582	-	-	-	-	582	Grant
LUF - ASB & Crime in Wednesbury	0	400	-	-	-	400	Grant
LUF - Friar Park Urban Village	0	11,500	-	-	-	11,500	Grant
LUF - Greenspace Improvements	0	1,600	-	-	-	1,600	Grant
LUF - Millennium Centre	0	2,000	-	-	-	2,000	Grant
LUF - Public Realm Wednesbury Town Centre	0	4,500	-	-	-	4,500	Grant
Towns Fund:							
Rowley Regis - Blackheath Bus Exchange	27	2,688	1,020	-	-	3,735	Grant
Rowley Regis - Britannia Park Community Hub	793	1,203	-	-	-	1,996	Grant
Rowley Regis - Canal and River Trust	324	188	-	-	-	512	Grant
Rowley Regis - Connected	116	878	494	-	-	1,488	Grant
Rowley Regis - Satellite Education Hub	500	4,016	4,016	-	-	8,532	Grant
Smethwick - Connected	2,242	1,000	-	-	-	3,242	Grant
Smethwick - Midlands Met Learning Campus	2,600	8,711	-	-	-	11,311	Grant
Smethwick - Rolfe Street Regeneration	862	818	255	-	-	1,935	Grant
Smethwick - Grove Lane Regeneration	35	2,611	1,698	-	-	4,344	Grant
Smethwick - Ron Davis Centre Expansion	15	-	-	-	-	15	Grant
West Brom - Connected	291	421	314	-	-	1,026	Grant
West Brom - Retail Diversification Programme	1,828	4,795	1,168	-	-	7,791	Grant
West Brom - Sandwell MEC	2,005	-	-	-	-	2,005	Grant
West Brom - Town Hall Quarter	2,093	4,155	-	-	-	6,248	Grant
West Brom - Urban Greening	353	20	-	-	-	373	Grant
Regeneration & Growth Total	26,553	56,728	11,065	2,100	2,100	98,546	
Total Capital Approved Programme	75,289	109,397	53,349	26,434	26,434	290,903	
Financing							
Grant Funded Schemes	49,165	93,516	46,254	21,339	21,339	231,613	Grant
Prudential Funded Schemes	25,977	12,321	4,995	2,995	2,995	49,283	Prudential
Capital Receipts Funded Schemes	-	-	2,100	2,100	2,100	6,300	Capital Receipts
RCCO Funded Schemes	147	3,560	-	-	-	3,707	RCCO
Total Capital Approved Programme Funding	75,289	109,397	53,349	26,434	26,434	290,903	

Pipeline Capital Project Requests Not Yet Included Within the Approved Capital Programme

Pipeline Capital Project Requests	2023/24	2024/25	2025/26	2026/27	2027/28	Total	Funding Source
	Revised Budget	Revised Budget	Revised Budget	Base Budget	Base Budget		
General Fund	£000	£000	£000	£000	£000	£000	
Existing Projects:							
Additions Resources Required:							
Oracle Fusion Project - Additional		1,216	-	-	-	1,216	Prudential
Towns Fund - MMLC - Net Zero Building - Additional		-	2,724	-	-	2,724	Grant
West Bromwich Cemetery - Additional		1,625	-	-	-	1,625	Prudential
Highways Additional		1,902	-	-	-	1,902	Prudential

New Projects:							
Grant Funding Only							
CRSTS - Smethwick to Birmingham Growth Corridor		6,333	6,333	6,333	-	18,999	Grant
CRSTS - A461 WCB Corridor		4,167	4,167	4,167	-	12,501	Grant
CRSTS - A4123 WCB Corridor		400	400	400	-	1,200	Grant
CRSTS - Wednesbury to Brierly Hill Sustainable Access Measures		2,667	2,667	2,667	-	8,001	Grant
CRSTS - BC LC WIP		533	533	533	-	1,599	Grant
CRSTS - ULEV Black Country		800	800	800	-	2,400	Grant
Play Zones - West Smethwick Park		350	-	-	-	350	Grant
New Special School - Tipton - Feasibility		100	-	-	-	100	Grant

Grant & SMBC Funding							
Oak House Restoration		1,000	-	-	-	1,000	Grant
Oak House Restoration		250	-	-	-	250	Prudential
New Archive Centre		-	17,000	-	-	17,000	Grant
New Archive Centre		-	3,000	-	-	3,000	Prudential
Public Sector Decarbonisation Scheme - Phase 3		1,496	1,559	-	-	3,055	Grant
Public Sector Decarbonisation Scheme - Phase 3		-	449	-	-	449	Prudential
Causeway Green Primary School - Construction Phase		6,500	6,000	-	-	12,500	Grant
Causeway Green Primary School - Construction Phase		-	1,200	-	-	1,200	Prudential
LUF Round 3 - Grove Lane		-	-	18,063	-	18,063	Grant
LUF Round 3 - Grove Lane		-	-	2,007	-	2,007	Prudential
SCT - Residential Facility		800	-	-	-	800	Grant
SCT - Residential Facility		755	935	935	-	2,625	Prudential
Play Zones		750	-	-	-	750	Grant
Play Zones		250	-	-	-	250	Prudential

SMBC Funding Only							
Forge Mill Farm Shop, Toilet and Entrance		245	-	-	-	245	Prudential
Libraries: Self-Service Kiosks Phase 2		45	-	-	-	45	Prudential
Sandwell Valley Master Plan		505	2,437	4,914	-	7,856	Prudential
User Owned Fleet Replacement		263	-	-	-	263	Prudential
Fountain Court Kitchen		60	-	-	-	60	Prudential
Changing Places Facility - Stoney Lane		125	-	-	-	125	Prudential
Call Handling Terminals		28	-	-	-	28	Prudential
Digital Transformation		282	-	-	-	282	Prudential
Lap Tops		68	-	-	-	68	Prudential
PMA - Langley Library - Roof, Window & Other works		25	-	-	-	25	Prudential
PMA - Plas Gwynant - Roof works		50	-	-	-	50	Prudential
PMA - 160 Beeches Road - Roof works		250	-	-	-	250	Prudential
PMA - Wednesbury Town Hall - Roof works		60	-	-	-	60	Prudential
PMA - Brickhouse CC - Fire Alarm		5	-	-	-	5	Prudential
PMA - Fountain Court - Heating Replacement		200	-	-	-	200	Prudential
PMA - Fountain Court - Lighting Replacement		5	-	-	-	5	Prudential
PMA - Frank Chapman Centre - Fire Alarm		15	-	-	-	15	Prudential
PMA - Great Bridge Library - Fire Alarm		10	-	-	-	10	Prudential
PMA - Hadley Stadium - Fire Alarm		5	-	-	-	5	Prudential
PMA - Ingestre Hall - Re-wiring & Distribution Boards		200	-	-	-	200	Prudential
PMA - Ingestre Hall - Asbestos Removal		150	-	-	-	150	Prudential

PMA - King George V - Fire Alarm		12	-	-	-	12	Prudential
PMA - Langley Library - Fire Alarm		5	-	-	-	5	Prudential
PMA - Bromwich Hall - Fire Alarm		50	-	-	-	50	Prudential
PMA - Plas Gwynant - Boiler House Re-furbishment		200	-	-	-	200	Prudential
PMA - Sandwell Community PRU (Bridge Centre) - Fire Alarm		35	-	-	-	35	Prudential
PMA - Sandwell Community PRU (tidale Site) - Fire Alarm		10	-	-	-	10	Prudential
PMA - Tipton Sports Academy - Fire Alarm		5	-	-	-	5	Prudential
PMA - Victoria Park Skill Centre - Boiler Replacement		140	-	-	-	140	Prudential
PMA - West Bromwich Sure Start - Fire Alarm		10	-	-	-	10	Prudential
PMA - Wood Street Careers Centre - Boiler & Plant Replacement		60	-	-	-	60	Prudential
Allotment Site Fencing		62	-	-	-	62	Prudential

Adult Social Care		563	-	-	-	563	
Borough Economy		20,522	37,337	39,884	-	97,743	
Finance		1,216	-	-	-	1,216	
Children's Services		8,155	8,135	935	-	17,225	
Housing		-	-	-	-	-	
Law & Governance		1,625	-	-	-	1,625	
Regeneration & Growth		2,998	4,732	-	-	7,730	
TOTAL - Pipeline Capital Project Requests		35,079	50,204	40,819	-	126,102	

	2023/24	2024/25	2025/26	2026/27	2027/28	Total	
Service / Scheme	Revised Base Budget £000	Revised Base Budget £000	Revised Base Budget £000	Revised Base Budget £000	Revised Base Budget £000	£000	Funding Source
Pipeline Capital Project Requests - Financing							
Grant Funded Schemes		25,896	42,183	32,963	-	101,042	Grant
Prudential Funded Schemes		9,183	8,021	7,856	-	25,060	Prudential
Capital Receipts Funded Schemes		-	-	-	-	-	Capital Receipts
RCCO Funded Schemes		-	-	-	-	-	RCCO
Total - Pipeline Capital Project Requests Funding		35,079	50,204	40,819	-	126,102	
Approved Programme & Pipeline Capital Project Requests - Financing							
Grant Funded Schemes	49,165	119,412	88,437	54,302	21,339	332,655	Grant
Prudential Funded Schemes	25,977	21,504	13,016	10,851	2,995	74,343	Prudential
Capital Receipts Funded Schemes	-	-	2,100	2,100	2,100	6,300	Capital Receipts
RCCO Funded Schemes	147	3,560	-	-	-	3,707	RCCO
FUNDING GRAND TOTAL	75,289	144,476	103,553	67,253	26,434	417,005	

Housing Revenue Account (HRA) – Draft Budget 2024/25
– including HRA 30 Year Business Plan

Contents	Paragraph Number
Recommendations	1
Introduction	2
Council Tenant Rents and Housing Related Property Charges	7
Draft Housing Revenue Account (HRA) Budget 2024/25	10
HRA Reserves	14
Draft HRA Capital Programme	17
Establish Housing Transformation Programme	21
HRA Treasury Management Strategy	26
30 Year Business Plan	27
Report to Cabinet on 6 th December 2023 entitled 'The review of council tenant rents and housing related property charges'	Annex 1
30 Year HRA Business Plan	Annex 2

Recommendations

- 1 It is recommended that Cabinet:
 - i. Note that Full Council on 12th December 2023 approved recommendations of the report entitled 'The review of council tenant rents and housing related property charges', as outlined in paragraph 8 and Annex 1 of this report.
 - ii. Approve the HRA Revenue Budget for 2024/25 as set out in Table 2 of this report.
 - iii. Note the HRA estimated working balances in 2024/25 as set out in paragraph 15 of this report.
 - iv. Approve the investment principles for the HRA Capital programme as set out in paragraph 19 of this report.
 - v. Approve the HRA Capital Programme control totals as set out in Table 3 of this report.
 - vi. Approve the HRA Treasury Management Strategy as set out in paragraph 4 of this report.
 - vii. Approve the 30 Year HRA Business Plan as set out in Annex 2.

Introduction

2. The Housing Revenue Account (HRA) is the budget operated by the Council which contains the income and expenditure of services connected with the Council's Housing Landlord role. The main source of income into the HRA is the rental income from the properties let by the Council. These rents are calculated by reference to a Government formula which provides a target rent for the Council's properties to charge.
3. Since April 2012 the HRA has been operating in a system known as Self Financing for local authorities which operate an HRA. Self-Financing changed the way the Council's housing stock is funded by ending the previous subsidy-based regime. In principle, it gives more local accountability and responsibility for the operation of the Council's housing stock.
4. The key elements of Self Financing are:

- i. The Government calculated a level of debt based on a 30-year assessment on expenditure, which was transferred to the authority to compensate the Government for the ending of the subsidy scheme. For Sandwell, this resulted in a loan settlement of £504million, which involved taking on additional debt of over £25million).
 - ii. Councils have full responsibility for the maintenance and development of the housing stock and also the servicing of the debt.
 - iii. A sum for depreciation of the stock is required to be included in the accounts.
- 5 The setting of rents is achieved using Government guidelines. From 2020/21 the Government proposed that rents would increase by CPI + 1% for the next 5 years until 2024/25. This proposal offers stability and certainty to the HRA to fund investment in existing stock as well as building more homes for the future.
- 6 This report looks to provide information on the Draft HRA Budget for 2024/25 and forward financial forecast through to 2028/29 together with the Draft Housing Capital Programme control totals. It also provides an update on the 30-year Business Plan.

Council Tenant Rents and Housing Related Property Charges

- 7 The Government announced that from 2020/21 rents can revert to the previous policy and be increased by CPI (at September of the previous year) plus 1%. This allows for a more optimistic forecast of the resources available to the HRA and continues the ability to reduce the level of debt, CPI at September 2023 was 6.7% thus allowing for a 7.7% increase in rents from April 2024.
8. Full Council on 12 December 2023 agreed to authorise the Interim Director of Housing to adjust Council rents and housing related charges with effect from 1 April 2024 as follows:
- i. That the housing rental charges is increased by 7.7% which is the consumer price index 6.7% (September 2023) plus 1%, which is equivalent to a 7.7% increase.
 - ii. That the housing service charges increase by the consumer price index (CPI)+ 1%, equivalent to a 7.7% increase.
 - iii. That housing service charge is implemented on properties not currently being charged but are receiving the service in line with similar properties receiving the service provision, including heating, water and laundry facility following consultation with residents.
 - iv. That subject to consultation with the residents of the site, to increase rent at the traveller's pitch in Hills View, Tipton by 7.7%.
 - v. That properties managed by Riverside under the Private Finance Initiative (PFI) agreement receive a 7.7% rental increase and a 7.7% increase in service charges to match the council's rent and service charge increase.
 - vi. That the leaseholder annual management fee be increased by 7.7%, CPI + 1% in 2024/25 from £115.66 to £124.57.
 - vii. That the Director of Housing be authorised to implement adjustments to council rents and housing related charges as set out in this report with effect from 1 April 2024; and

- viii. That the Director of Housing be authorised to introduce associated service charges in respect of Building Safety Regulation requirements for Leasehold properties.
- 9 The rents and housing related charges for 2024/25 have therefore been increased in line with the recommendations approved by Full Council on 12th December 2023 (report attached as Annex 1). For 2025/26 to 2026/28 the treasury assumptions on CPI plus 1% has been used and then only CPI. These are outlined in Table 1.

Table 1: Council Tenant Rents and Housing Related Increases

2024/25	Treasury Assumptions for CPI plus 1%		Treasury Assumptions for CPI
	2025/26	2026/28	2028/29 Onwards (CPI only)
7.7%	3.5%	3.0%	2%

Draft Housing Revenue Account Budget 2024/25 to 2028/29

10. The Council own over 28,300 properties for rent (974 of which are within the PFI scheme at Harvills Hawthorn, and are managed externally) and the freehold on over 1,252 leasehold flats across the borough in addition to over 2,700 garages (that we manage) and other buildings. These properties are managed through our own Housing Services.
11. Table 2 sets out the Draft HRA budget for 2024/25 and the forecast for the following 4 years. The budget for 2025/26 to 2028/29 is balanced subject to housing transformation savings being scoped and delivered in the Repairs & Maintenance and Supervision & Management budgets.

Table 2: Housing Revenue Account Draft Budget 2024/25 to 2028/29

Housing Revenue Account	Estimated Budget 2024/25 £'000	Estimated Budget 2025/26 £'000	Estimated Budget 2026/27 £'000	Estimated Budget 2027/28 £'000	Estimated Budget 2028/29 £'000
Repairs and maintenance	47,741	50,132	52,642	57,907	63,698
Supervision and management	48,708	50,971	53,539	58,879	64,753
Rents, rates, taxes and other charges	1,319	1,387	1,458	1,531	1,607
Special services	7,441	8,014	9,609	10,569	11,626
HRA - Provision for bad debts	882	926	972	1,021	1,022
Depreciation Charges	18,369	18,369	18,369	18,369	18,369
Interest payable and similar charges	26,500	27,400	28,300	29,200	29,201
Savings required		(3,836)	(7,139)	(16,685)	(25,608)
Contribution to/from reserve	149	0	0		
Total Expenditure	151,109	153,363	157,750	160,791	164,668
Dwelling Rents	(138,868)	(141,016)	(145,246)	(148,152)	(151,856)
Dwelling Rents	(19)	(20)	(21)	(21)	(21)
Charges for Services and Facilities	(4,215)	(4,293)	(4,422)	(4,510)	(4,623)
Contributions towards expenditure	(2,294)	(2,320)	(2,348)	(2,395)	(2,455)
Government Grants	(5,713)	(5,713)	(5,713)	(5,713)	(5,713)
Total Income	(151,109)	(153,363)	(157,750)	(160,791)	(164,668)

Note – Budget at Outturn Prices

12. The Draft HRA budget for 2024/25 includes specific investment in respect of the following:
 - i. £47.7m in delivering repairs and maintenance.
 - ii. Contribution of £18.3m to the Major Repairs Reserve to fund the Decent Home Capital Programme.
 - iii. Provision to borrow £11m to fund the new build programme.
13. The introduction in 2012 of Housing Revenue Account Self-Financing has allowed decision making at a local level to drive planning for investment in housing stock and set spending priorities in line with local demand. The council will continue to consider:
 - i. Analysing our stock and the services we provide so that we can base our future plans on a robust and sustainable basis. To this end stock conditions surveys are being procured to bring our data up to date and to ensure that 20% of our stock is looked at every year on a rolling basis.
 - ii. Working up a range of plans for potential future investment in new homes which better match the needs of our communities.
 - iii. Thinking through how the new future for Council housing can help the borough to deliver our overall objectives.

HRA Reserves

14. The HRA working balance must continue to be managed so that it provides the flexibility to manage unexpected demands and pressures without destabilising the Council's overall financial position. The level of the Working Balance should provide a reasonable allowance for unquantifiable risks or one-off exceptional items of expenditure that are not covered within existing budgets.
15. The Working Balance can be used to correct inflation assumptions, increase capital spend, repay debt early or to fund new HRA capital projects. The estimated level of reserves in 2024/25 is £41.2m.
16. The Section 151 Officer has taken account the level of risk when advising on the level of balances that should be retained in the HRA.

Draft HRA Capital Programme

17. In line with regulatory standards it is essential to ensure that the stock is suitably maintained. The Capital Programme is a key input into the 30-year Business Plan, and both are reviewed annually. Modelling the resources available over a 30-year period demonstrates that the demands of the current and proposed programme can be fully met throughout the 30-year planning period.
18. The requirements placed on Landlords are changing significantly post Grenfell and the tragic death of Awaab Ishak with new standards being introduced for all Social Housing and more specifically around High Risk Residential Buildings such as Tower

Blocks. These details of these requirements are still evolving and secondary legislation is being introduced in the coming months so it is important that we retain the flexibility and financial capacity within the HRA to adjust our capital programmes as they emerge to ensure our stock is compliant to all regulatory standards.

19. Therefore, to ensure that the Capital Programme can be delivered within available resources for both new build and to invest in the current stock, investment principles have been established:
 - i. Prudential Borrowing to be prioritised for maximising delivery of New Build schemes (i.e. do not borrow to invest in current stock because there is no additional income to cover the debt charge). This will provide sufficient match funding to utilise the 1-4-1 receipts.
 - ii. The level of capital programming will not exceed the capital funding resources available in any year. These resources will include, RTB receipts (relevant portion), Major Repairs Reserve, Prudential Borrowing and Revenue Contributions.
 - iii. The level of reserves applied will be constrained in any one year in the interests of maintaining strategic resources in the medium term.
20. Accordingly, the control totals for the Draft Capital Programme is outlined in Table 3 which meet the criteria outlined in paragraph 18.

Table 3: HRA Capital Programme – Control Totals

Housing Revenue Account Capital Programme	Estimated Budget 2024/25	Estimated Budget 2025/26	Estimated Budget 2026/27	Estimated Budget 2027/28	Total
	£'000	£'000	£'000	£'000	£'000
New Build	28,945	27,857	25,541	21,086	103,429
Housing Improvements	30,000	30,000	30,000	30,000	120,000
Total Expenditure	58,945	57,857	55,541	51,086	223,429
Funding Source					
Grants	12,287	11,306	7,000	3,966	34,559
RTB (141) Receipts	5,658	5,551	7,541	6,120	24,870
MRR	18,369	18,369	18,369	18,369	73,476
Capital Receipts	4,000	4,000	4,000	4,000	16,000
Borrowing	18,631	18,631	18,631	18,631	74,524
Total Funding	58,945	57,857	55,541	51,086	223,429

Establish Housing Transformation Programme

21. There are a number of significant changes required within the Housing Directorate to ensure that it can continue to deliver the landlord services to meet the needs of tenants, leaseholders and regulatory requirements. To ensure that the changes are delivered in a structured, cost effective and well governed way we have established a Housing Transformation Programme with the Housing Transformation Board as its Steering Group and Corporate Oversight provided by The Corporate Transformation Board. The deliverables are spread amongst a number of workstreams listed below

22. The systems used by Housing either need updating or in some instances do not currently exist and need to be procured and implemented. The current systems are not sufficient to meet the requirements of the regulator.
23. As well as the data from the Stock Condition Surveys, there is a need for an exercise to establish what data sets are required to be able to evidence compliance and performance and an analysis of existing data quality to ensure that reporting is accurate and transparent.
24. A lot of the processes used within Housing are manual and involve updating spreadsheet trackers or a manual intervention to transfer data from one system to another. These are all points of failure that need to be replaced with automated processes as part of the system and data implementation work.
25. The Regulator of Social Housing has been given the powers to set minimum competency levels for anyone working in Social Housing. These standards will be announced soon and so we will need to have a structured learning and development workstream to establish current competency levels with our own staff and those employed by our supply chain and a training plan to ensure that we are only using competent staff to deliver landlord services.

Treasury Management Strategy and Annual Investment Strategy

26. Please refer to the Treasury Management Strategy and Annual Investment Strategy report appended as part of the overall report.

30 Year HRA Business Plan

27. As with the budget and Capital Programme the 30-year financial forecast is reviewed annually and amended where appropriate and this is set out in Annex 2
28. The Business Plan demonstrates that the HRA is sustainable over a 30-year term.
29. When budget proposals are made to the Council, the Section 151 Officer will take these issues into consideration in their advice on the level of balances that should be retained within the HRA.

Report to Cabinet

6 December 2023

Subject:	The review of council tenant rents and housing related property charges
Cabinet Member:	Cabinet Member for Housing Councillor Laura Rollins
Director:	Dean Epton Interim Director of Housing
Key Decision:	Yes
Contact Officer:	Nigel Collumbell Assistant Director of Housing

1 Recommendations

That Full Council be recommended to authorise the Interim Director of Housing to adjust council rents and housing related charges with effect from 1 April 2024 as follows:

- 1.1 That the housing rental charges is increased by 7.7% which is the consumer price index 6.7% (September 2023) plus 1%, which is equivalent to a 7.7% increase.
- 1.2 That the housing service charges increase by the consumer price index (CPI)+ 1%, equivalent to a 7.7% increase.
- 1.3 That housing service charge is implemented on properties not currently being charged but are receiving the service in line with similar properties receiving the service provision, including heating, water and laundry facility following consultation with residents.
- 1.4 That subject to consultation with the residents of the site, to increase rent at the traveller's pitch in Hills View, Tipton by 7.7%.
- 1.5 That rental charges for garage sites be increased by 7.7% in line with other council fees and charges agreed by Cabinet and Council.
- 1.6 That properties managed by Riverside under the Private Finance Initiative (PFI) agreement receive a 7.7% rental increase and a 7.7% increase in service charges to match the council's rent and service charge increase.
- 1.7 That properties that sit outside the Housing Revenue Account (including service tenants for Parks, Sandwell Valley and Caretaking) receive a 7.7% increase in rental charges and service charges equivalent to CPI plus 1%.

- 1.8 That the leaseholder annual management fee be increased by 7.7%, CPI + 1% in 2024/25 from £115.66 to £124.57.
- 1.9 That the Director of Housing be authorised to implement adjustments to council rents and housing related charges as set out in this report with effect from 1 April 2024; and
- 1.10 That the Director of Housing be authorised to introduce associated service charges in respect of Building Safety Regulation requirements for Leasehold properties.

2 Reasons for Recommendations

- 2.1 Each year council tenants, leaseholders and other residents are notified of the rent and other related housing charges to be set from the following April. The purpose of this report is to seek approval to implement these charges for the new financial year 2024/25.
- 2.2 The council has to achieve the right balance between supporting tenants to mitigate the continued cost of living pressures and protecting the Housing Revenue Account (HRA) to ensure we can continue to provide affordable social housing for our residents.

3 How does this deliver objectives of the Corporate Plan?

	<p>Quality homes in thriving neighbourhoods</p> <p>Rental income is a key component of the financial wellbeing of the Housing Revenue Account. Funds support the council's ambition to build more new and affordable council homes.</p>
	<p>Rental income contributes to the maintenance and repairs of existing housing stock to become a decent standard and meet the requirements of the Building Safety Act 2022.</p>



A strong and inclusive economy

Funds from rental and housing related charges will maintain / increase the capacity to build more affordable housing.

Implementing a rental increase below the rate of inflation has a significant impact on our ability to deliver on new build schemes and maintain the quality of our existing housing stock.

The requirements of the Building Safety Act will put pressures on the HRA. The significant of this will be identified when the stock condition surveys are complete.

We will have fewer financial resources to deliver proposals within the 30year business plan. Every 1% 'lost' from rental income equates to a reduction in next year's rental income, estimated at £1.34m in year 1 (due to a 53-week rent year) and £39.57m over 30 years, based on 52/53 week rent year cycles).

4 Context and Key Issues

Background

- 4.1 In line with the Welfare Reform and Work Act 2016, Sandwell Council reduced housing rents by 1% per year for four years, between 2016/2017 and 2019/20.
- 4.2 In 2019, the government set a rent policy for social housing that would permit rents to increase by up to CPI+1% per annum and made clear its intention to leave this policy in place until 2025.
- 4.3 From 2020 Sandwell Council has had control over its own rent setting in line with the Department for Levelling Up, Housing and Communities (DLUHC) Rents Standard, and Policy Statement on Rents for Social Housing.
- 4.4 In 2023, CPI was 10.1%, which would have permitted social landlords to increase rents by 11.1% (CPI+1%). However, the government amended the rent policy for 2023/2024 and imposed a rent cap of 7% for social housing. Sandwell made the decision to set rent at 5% to help support residents during the exceptional time of inflationary pressures and cost of living. Due to the rising supplier costs, other stock owned local authorities and social landlords took the decision to increase rents by the maximum 7%.
- 4.5 There is a recognition that the council needs to maintain the existing housing stock to a good standard and cover operational costs and to achieve the right balance between protecting our tenants, protecting tax payers (by limiting the welfare costs

associated with housing rents) and ensuring the council can deliver on its commitments to build new social homes.

- 4.6 For 2024/25, the government have not announced a rent cap, therefore the council are permitted to increase rents by CPI+1% in line with the Rent Standard and Policy Statement on Rents for Social Housing issued annually in April.

Rents

- 4.7 The Council applies two types of rents on its housing stock; Social Housing Rents (Formula) and Affordable Rent.

4.7.1 Formula rents take account various attributes such as post code area, type of property, local earnings and number of bedrooms; this ensures similar rents are charged for similar properties. The rents for new tenants letting existing stock are set using formula rent and it is proposed that this policy continues.

4.7.2 Affordable Rents are set at 80% of the market rent, inclusive of service charges. Affordable rent is charged on new builds under the affordable homes programme and any additional stock such as buy backs from previous Right to Buy or private acquisitions, or appropriated stock from the general fund. The proposal is to increase affordable rents by 7.7% in line with other rental increases.

- 4.7.3 Rents are charged for the following council properties and buildings:
- Council tenant properties
 - Properties managed by Riverside under the PFI
 - Travellers Pitch – Travellers at Hillside View, Tipton
 - There are a small number of properties that sit outside of the HRA and their income contributes to the General Fund

4.7.4 Appendix 1 sets out the proposed typical rent levels at 53 weeks for the main property types and sizes

4.7.5 It is estimated that 70% of our customers are full or partial benefits. This represents a mix of customers on Housing Benefit and Universal Credit.

Table 1 shows that 30% of our customers pay their rent in full.

Table 1 Customers in Receipt of Housing related benefits for Rents and Service Charges

Overall Summary	No. Customers	% Customers
Total properties	26,616	
Customers on full benefits (UC/HB)	12,112	45.5%
Customers on partial benefits	6,532	24.5%
Customers that pay full rent	7,972	30.0%

4.8 Customers who pay all of their rent and those on partial housing benefits will be impacted by a rental increase, however 45.5% of our customers who receive full benefits will be unaffected.

4.9 To demonstrate the impact a 7.7% rental increase would have, Table 2 below shows the financial impact for customers living in a 3-bedroom property in receipt of housing benefits for 20%, 50% or 70% of their rent.

For example, a customer living in a 3-bed house in receipt of 70% benefits would see a rental increase of £2.24 per week (example 3 below). Please see Appendix 2 for full details of all property types.

Table 2

Example 1 - Customers on 20% Housing Benefits - Impact of a 7.7% increase in rent (pays 80% of rent)

Bedrooms	Bungalow	Flat High Rise	Flat Low Rise/Medium Rise	House	Grand Total
3	£6.32	£5.18	£5.57	£5.98	£5.96

Example 2 - Customers on 50% Housing Benefits - Impact of a 7.7% increase in rent (pay 50% rent)

Bedrooms	Bungalow	Flat High Rise	Flat Low Rise/Medium Rise	House	Grand Total
3	£3.95	£3.24	£3.48	£3.74	£3.72

Example 3 - Customers on 70% Housing Benefits - Impact of a 7.7% increase in rent (pays 30% of rent)

Bedrooms	Bungalow	Flat High Rise	Flat Low Rise/Medium Rise	House	Grand Total
3	£2.37	£1.94	£2.09	£2.24	£2.23

Example 4 - Customers not in receipt of any benefits Impact of a 7.7% increase in rents (customers paying full rent)

Bedrooms	Bungalow	Flat High Rise	Flat Low Rise/Medium Rise	House	Grand Total
3	£7.90	£6.48	£6.96	£7.48	£7.45

4.10 The Income and Money Advice Service have implemented positive initiatives to support tenants that contribute towards their rental payment. The Welfare Rights Team assist the residents of Sandwell to claim the benefits that they are entitled to through benefit maximisation, representing clients where claims have failed.

- 4.11 The Housing Income and Money Advice Services actively promote and signpost customers to services provided through the partnership work with agencies such as; Citizens Advice Sandwell, SCVO, Think Sandwell Employment and Skills Team, Connexions Sandwell and proactive promotion of these services.
- 4.12 Additional funds have been sought through the Local Welfare Provision (LWP) to purchase furniture and white goods. Where customers are not eligible to be supported via the LWP, the HRA Hardship Fund will be utilised where customers are eligible for support. The current hardship fund available is £100k.
- 4.13 Proactive use of Discretionary Housing Payment (DHP) by applying to the Department of Levelling Up, Homes and Communities (DLUHC) to use funds from the HRA to off-set any shortfalls from the DHP fund for 2024/25. Sandwell's overall limit for 2023/24 is £1.786m.
- 4.14 The Council needs to get the right balance between protecting its tenants from rental increases and minimising lost income in order to achieve comments within the 30-year business plan.
- 4.15 The rental income is vital to the financial well-being of the Housing Revenue Account (HRA). Rental income offsets operational costs and financial charges, and the surplus is used to invest in capital improvements to the housing stock. This includes delivering the major works programme on our high-rise accommodation to meet the requirements of the Building Safety Act 2022 and provisions to fund the council's affordable homes new build scheme.
- 4.16 The additional income generated from a 7.7% increase of £11.93million will contribute to the upkeep of our existing stock as well as enabling us to build more high-quality housing to meet the needs of our residents. A rental increase lower than CPI+1% would have a detrimental impact on the council's ability to maintain and improve and increase our social housing stock.
- 4.17 As at 31 March 2023 there are 974 properties in Wednesbury currently managed by Riverside under the Private Finance Initiative (PFI) agreement. It is proposed that PFI property rents are increased by 7.7% and service charges are increased by CPI+1%. This is in line with properties managed by the council.
- 4.18 There are a small number of properties that sit outside the Housing Revenue Account and their rental income contributes to the council's general fund finances. This includes service tenants for Parks, Sandwell Valley and Caretaking. It is proposed that rent and service charges on these properties are increased by CPI+1% from April 2024. These properties are heavily discounted.

Service Charges

- 4.19 A decision was made to freeze service charges for council tenants during 2021/22. This was following the COVID pandemic as there was an interruption to some services provided.
- 4.20 Service charges were increase by CPI+1% in 2022/23 which was a 4.1% increase

- 4.21 Service charges were increased by CPI+1% in 2023/24 which was a 11.1% increase.
- 4.22 Analysis undertaken by Savills has highlighted a low level of service charge income in Sandwell (based on 2020/21 outturn) when benchmarking against other authorities.
- 4.23 The service charge freeze from previous years has had a detrimental impact on Sandwell's lower comparable service charges.
- 4.24 Service charges are outside of the government's legislative changes. The principle continues to be to recover the cost of service provision.
- 4.25 Service charges are charged to tenants living in flatted accommodation, and other properties having communal areas which require services such as:
- Cleaning - for internal and external cleaning of high and low-rise flatted accommodation
 - Security - for CCTV, Concierge and Door Entry
 - Aerials - for a digital aerial service
 - Heating, water and laundry services - relating specifically to some blocks, an estimated charge is set to recover costs but there may be retrospective adjustments between years to reflect actual costs
- 4.26 Service charges are annually reviewed, traditionally they have only been uplifted annually by inflation. The income generated from service charges contributes significantly to the HRA; however, the costs of service provision is subsidised by rental income as some charges do not cover actual costs.
- 4.27 A commitment was made in the Rent Review Cabinet Report in December 2021 to review all services charges to ensure charges applied cover the full cost of service delivery. This work has been completed; the review has identified a small number of properties are not being charged for the provision of services for heating and water where there is no independent metering for the property, and laundry facilities in a limited number of low and high-rise blocks. Consultation has commenced with residents and it is proposed that charges are implemented to these properties from 2023/24.
- 4.28 Cleaning charges relate to internal cleaning within blocks and other shared facilities, and the external cleaning of paths and gardens. There are higher costs associated with high rise blocks as they will receive more frequent inspections and cleaning.
- 4.29 Security charges are applicable in low and high-rise blocks. Most properties receive a secure door entry service with a fob key and intercom / buzzer link. Full provision includes CCTV at the entrance and around the block, a door entry service with a direct link to the 24/7 CCTV control room at Roway Lane. The block expansion project will increase this facility and ensure all residents in high-rise blocks benefit from the safety and security provided by a monitored CCTV system.

- 4.30 Aerial service charge relates to a digital aerial service provided to 10,163 properties. There is a contract to maintain and repair this service. The service charge contributes to a replacement fund for when these are renewed or replaced.
- 4.31 Other service charges for specific schemes include furniture costs, warden services and lifts. It is proposed that these charges increase by CPI+1% in line with other service charges.
- 4.32 Leaseholders are also charged service charges, in addition to services mentioned above there is a recharge for the management and administration functions.
- 4.33 The proposal is to increase service charges by CPI+1%. Appendix 3 shows how this will impact current charges. Customers who are in receipt of Housing Benefit or Universal Credit will largely not be affected by this increase.
- 4.34 In response to the requirements of the Building Safety Act 2022, additional services will be introduced to discharge new duties which can be recovered through the introduction of new service charges.

Garages

- 4.35 Garages are within the council's general fund property portfolio. As of October 2023, 62% of garages were rented by private home owners or by tenants with more than one garage.
- 4.36 Increased revenue from garage rental would support the general fund. Garages rented by customers that are not tenants or leaseholders will be charged a higher rate as VAT is applied as a requirement of His Majesty's Revenues and Customs (HMRC).
- 4.37 A large proportion of garage tenants use this facility as a much cheaper alternative to storage costs. It is recommended that the weekly garage rental is increased in line with the council's fees and charges approved annual by Cabinet.

Leaseholder Management fee

- 4.38 Leaseholders are charged a management fee to cover the resource costs of running the service. This includes employee costs, training, ICT costs, management of the billing process, repairs statements, printing and postage. The charge is currently £115.66 per annum.
- 4.39 It is proposed that the leaseholder annual fee be increase by CPI+1% in 2024/25 to £124.57. The council's leaseholder charges are significantly lower than neighbouring authorities; as a comparable, Dudley MBC increased their management fee from £140.00 per annum in 2022/23 to £230.00 per annum from 2023/24 following a review of the service provision to leaseholders.
- 4.40 A full review of the leasehold management fee will be undertaken during the next 12-18 months.

5 Alternative Options

- 5.1 It has been recommended from April 2024 to increase rents by 7.7% for tenants within the Riverside managed PFI estate of Wednesbury. The council does have the discretion to set PFI rent. It would be unfair and inconsistent for customers in council properties if PFI tenants did not receive the same increase.
- 5.2 Increasing rents below the rate of inflation creates financial pressures for the council to deliver key services. The provision of good quality Housing and Neighbourhoods are key to improving lives and life chances for our residents. Reducing the level of income to the HRA will seriously impact our 30-year business plans and less funding for maintenance of our own stock and funding for new homes.
- 5.3 An alternative would be to increase rents by a lower percentage. The budgetary pressures from this would significantly impact our ability to deliver key services and may result in reduced services where costs can't be met through operational budgets. The challenges presented through the Consumer Regulation Act and the Building Safety Act put financial pressures on the HRA to reshape our services to meet the requirements. Appendix 4 shows the rental impact on budgets.

6 Implications

<p>Resources:</p>	<p>Rent income is a key component of the HRA finances. As a ringfenced account, all costs must be met from this revenue source. This includes all day to day running costs and any financing costs associated with capital investment.</p> <p>In order to continue the investment in the Housing stock, rent increases are inevitably required. With increases in CPI and Building Cost Indices (BCI) and the current energy crises more pressure is being put on HRA finances to continue to deliver services to tenants and continue improvements to the stock to ensure high quality homes and services are provided to tenants.</p>
	<p>Government policy allows an increase of up to CPI plus 1%, current inflation figure is 6.7% Applying rent increases lower than the CPI+1% is a risk to the Council as this results in a significant income loss to the HRA of £1.34m for every 1% reduction.</p>

<p>Legal and Governance:</p>	<p>Local housing authorities are required by s.74 of the Local Government and Housing Act 1989 to keep a Housing Revenue Account (HRA) unless the Secretary of State has consented to their not doing so. The HRA identifies major elements of housing revenue expenditure, such as maintenance, administration and contributions to capital costs, and how they are funded by rents and other income.</p> <p>S.24 of the Housing Act 1985 gives local authorities the power to make reasonable charges for the tenancy or occupation of dwellings. Rent setting must be seen in the context of the statutory duty to set a balanced HRA budget.</p> <p>The Council is required to review from time to time that the rents and service charges that it charges for the tenancy or occupation of its dwellings are fair and reasonable. The review of rents is now subject to further restrictions arising from the provisions of the Welfare Reform and Work Act 2016. In October 2017, the Government confirmed details for future social rents and from 2020/21, providers are able to increase rents up to a limit of CPI plus 1% each year. This policy is designed to provide more certainty over rent levels.</p> <p>The Council may amend the rent for its tenants by giving at least 28-days notice. The notice period arises from s.102 (1)(b) of the Housing Act 1985 and in the terms of the Council's standard tenancy agreement.</p>
<p>Risk:</p>	<p>Appropriate measures will be put in place to mitigate any risks identified up to acceptable levels once a decision is made what increases are to be applied.</p>
<p>Equality:</p>	<p>Appropriate measures will be put in place to mitigate any risks identified up to acceptable levels once a decision is made what increases are to be applied.</p>

Health and Wellbeing:	There are no direct implications from this report but rent and service charge income will continue to be used to protect residents such as through the funding of support for the anti-social behaviour service, cleaning of estates, fire protection and building safety measures and CCTV.
Social Value:	There is not direct impact resulting from this report.
Climate Change:	The requirement to retro-fit properties to achieve net zero targets for our housing stock will require significant investment which the HRA currently doesn't have capacity to deliver. Any rent increases below the current levels of inflation will increase further the budget pressures on the HRA in future years putting at risk our ability to deliver on these targets.
Corporate Parenting:	The Council has a duty under the Children (Leaving Care) Act 2000, to ensure that children leaving care and entering adulthood are not isolated and are able to participate social an economically in society. The Council provides training flats for care leavers aged 16 to 18 and access to social housing register as a care leaver of Sandwell Children's Trust aged 25 or below. Apprentice opportunities are being successfully explored within Housing and the Income Management Team have successfully appointed the first care leaver into an apprentice role.

7. Appendices

- Appendix 1 – Impact of Rental Increase on Average Weekly Rents
- Appendix 2 – Impact of Rental Increase to Customers on Partial Housing Benefits
- Appendix 3 – Rental from Service charges and Impact on weekly charges
- Appendix 4 – Rental Increase and the Impact on Budgets

8. Background Papers

None.

Appendix 1 – Impact of rental increase on average weekly rents - varying property types and size

Average of Rent - 7.7% Increase

Bedrooms	Bungalow	Flat High Rise	Flat Low Rise/Medium Rise	House	Average
0	£73.61	£64.18	£68.75	£0.00	£67.41
1	£87.95	£74.78	£81.20	£85.77	£81.82
2	£109.04	£82.40	£90.07	£97.88	£91.32
3	£110.50	£90.61	£97.42	£104.58	£104.17
4	£125.89	£0.00	£0.00	£118.20	£118.22
5	£0.00	£0.00	£0.00	£137.33	£137.33
6	£0.00	£0.00	£0.00	£128.14	£128.14
7	£0.00	£0.00	£0.00	£287.47	£287.47
8	£0.00	£0.00	£0.00	£136.05	£136.05
Average	£90.66	£80.95	£84.73	£103.82	£94.71

Impact of 7.7% increase on weekly Rent

Bedrooms	Bungalow	Flat High Rise	Flat Low Rise/Medium Rise	House	Average
0	£5.26	£4.59	£4.92	£0.00	£4.82
1	£6.29	£5.35	£5.81	£6.13	£5.85
2	£7.80	£5.89	£6.44	£7.00	£6.53
3	£7.90	£6.48	£6.96	£7.48	£7.45
4	£9.00	£0.00	£0.00	£8.45	£8.45
5	£0.00	£0.00	£0.00	£9.82	£9.82
6	£0.00	£0.00	£0.00	£9.16	£9.16
7	£0.00	£0.00	£0.00	£20.55	£20.55
8	£0.00	£0.00	£0.00	£9.73	£9.73
Average	£6.48	£5.79	£6.06	£7.42	£6.77

Appendix 2 – Impact of Rental Increases for Customers on Partial Benefits

Impact of a 7.7% Increase

Example 1 - Customers on 20% Housing Benefits - Impact of a 7.7% increase in rent (pays 80% of rent)

Bedrooms	Bungalow	Flat High Rise	Flat Low Rise/Medium Rise	House	Average
0	£4.21	£3.67	£3.93	£0.00	£3.86
1	£5.03	£4.28	£4.64	£4.91	£4.68
2	£6.24	£4.71	£5.15	£5.60	£5.22
3	£6.32	£5.18	£5.57	£5.98	£5.96
4	£7.20	£0.00	£0.00	£6.76	£6.76
5	£0.00	£0.00	£0.00	£7.85	£7.85
6	£0.00	£0.00	£0.00	£7.33	£7.33
7	£0.00	£0.00	£0.00	£16.44	£16.44
8	£0.00	£0.00	£0.00	£7.78	£7.78
Average	£5.19	£4.63	£4.85	£5.94	£5.42

Example 2 - Customers on 50% Housing Benefits - Impact of a 7.7% increase in rent (pay 50% rent)

Bedrooms	Bungalow	Flat High Rise	Flat Low Rise/Medium Rise	House	Average
0	£2.63	£2.29	£2.46	£0.00	£2.41
1	£3.14	£2.67	£2.90	£3.07	£2.92
2	£3.90	£2.95	£3.22	£3.50	£3.26
3	£3.95	£3.24	£3.48	£3.74	£3.72
4	£4.50	£0.00	£0.00	£4.23	£4.23
5	£0.00	£0.00	£0.00	£4.91	£4.91
6	£0.00	£0.00	£0.00	£4.58	£4.58
7	£0.00	£0.00	£0.00	£10.28	£10.28
8	£0.00	£0.00	£0.00	£4.86	£4.86
Average	£3.24	£2.89	£3.03	£3.71	£3.39

Example 3 - Customers on 70% Housing Benefits - Impact of a 7.7% increase in rent (pays 30% of rent)

Bedrooms	Bungalow	Flat High Rise	Flat Low Rise/Medium Rise	House	Average
0	£1.58	£1.38	£1.47	£0.00	£1.45
1	£1.89	£1.60	£1.74	£1.84	£1.75
2	£2.34	£1.77	£1.93	£2.10	£1.96
3	£2.37	£1.94	£2.09	£2.24	£2.23
4	£2.70	£0.00	£0.00	£2.54	£2.54
5	£0.00	£0.00	£0.00	£2.95	£2.95
6	£0.00	£0.00	£0.00	£2.75	£2.75
7	£0.00	£0.00	£0.00	£6.17	£6.17
8	£0.00	£0.00	£0.00	£2.92	£2.92
Average	£1.94	£1.74	£1.82	£2.23	£2.03

Appendix 3 - Services Charges – Income and Charges

Income from Service Charges – Impact of Increases

Charge Description	Annual Income 2022/23	Current Income Est. (IE +11.1% Incr. Apr23)	Additional Income			
			5% Increase	7% Increase	7.7% Increase	9% Increase
Communal Cleaning	£1,290,532	£1,433,781	£71,689.07	£100,365	£110,401	£129,040
Security - CCTV/Concierge/Door entry	£1,159,765	£1,288,498	£64,424.92	£90,195	£99,214	£115,965
Aerial	£233,197	£259,082	£12,954	£18,136	£19,949	£23,317
Heating	£86,063	£95,616	£4,781	£6,693	£7,362	£8,605
Gap Service	£46,675	£51,856	£2,593	£3,630	£3,993	£4,667
Furniture	£71,043	£78,929	£3,946	£5,525	£6,078	£7,104
Willow Gardens	£95,950	£106,600	£5,330	£7,462	£8,208	£9,594
Communal Facility	£15,623	£17,357	£868	£1,215	£1,336	£1,562
Water (Walker Grange)	£9,179	£10,198	£510	£714	£785	£918
Lift Maintenance	£7,999	£8,887	£444	£622	£684	£800
Warden	£1,724	£1,915	£96	£134	£147	£172
Grounds Maintenance	£2,061	£2,290	£115	£160	£176	£206
Total	£3,019,811	£3,355,010	£167,751	£234,851	£258,336	£301,951

Average Weekly Charges – Impact of increases on weekly charges

Average Charges	Details	Charges 2023/24	5% Increase	5% Inc. Difference	7% Increase	7% Inc. Difference	7.7% Increase	7.7% Inc. Difference	9% Increase	9% Inc. Difference
Cleaning	High rise flats	£5.36	£5.63	£0.27	£5.74	£0.38	£5.77	£0.41	£5.84	£0.48
Cleaning	Low/med rise flats	£4.83	£5.07	£0.24	£5.17	£0.34	£5.20	£0.37	£5.26	£0.43
Cleaning	Supported Accommodation	£10.33	£10.85	£0.52	£11.05	£0.72	£11.13	£0.80	£11.26	£0.93
Communal cleaning	Medium rise	£0.73	£0.77	£0.04	£0.78	£0.05	£0.79	£0.06	£0.80	£0.07
Aerial	Charge	£0.49	£0.51	£0.02	£0.52	£0.03	£0.53	£0.04	£0.53	£0.04
Furniture		£10.18	£10.69	£0.51	£10.89	£0.71	£10.96	£0.78	£11.10	£0.92
Lift	Scribbans Place	£7.94	£8.34	£0.40	£8.50	£0.56	£8.55	£0.61	£8.65	£0.71
Water	Walker Grange	£4.07	£4.27	£0.20	£4.35	£0.28	£4.38	£0.31	£4.44	£0.37
Security - CCTV		£4.27	£4.48	£0.21	£4.57	£0.30	£4.60	£0.33	£4.65	£0.38
Security - Concierge & CCTV		£9.91	£10.41	£0.50	£10.60	£0.69	£10.67	£0.76	£10.80	£0.89
Security - Door entry and CCTV		£6.23	£6.54	£0.31	£6.67	£0.44	£6.71	£0.48	£6.79	£0.56
Security - security door		£1.97	£2.07	£0.10	£2.11	£0.14	£2.12	£0.15	£2.15	£0.18
Warden	Walker Grange	£0.94	£0.99	£0.05	£1.01	£0.07	£1.01	£0.07	£1.02	£0.08
<u>Willow Gardens</u>										
Furniture		£3.14	£3.30	£0.16	£3.36	£0.22	£3.38	£0.24	£3.42	£0.28

Guttering		£0.16	£0.17	£0.01	£0.17	£0.01	£0.17	£0.01	£0.17	£0.01
Management Fee		£8.55	£8.98	£0.43	£9.15	£0.60	£9.21	£0.66	£9.32	£0.77
Oven / Hob		£1.99	£2.09	£0.10	£2.13	£0.14	£2.14	£0.15	£2.17	£0.18
Utilities (communal)		£9.18	£9.64	£0.46	£9.82	£0.64	£9.89	£0.71	£10.01	£0.83
Windows		£0.78	£0.82	£0.04	£0.83	£0.05	£0.84	£0.06	£0.85	£0.07
Grounds		£3.71	£3.90	£0.19	£3.97	£0.26	£4.00	£0.29	£4.04	£0.33
Cleaning		£9.93	£10.43	£0.50	£10.63	£0.70	£10.69	£0.76	£10.82	£0.89
Cleaning materials		£0.89	£0.93	£0.04	£0.95	£0.06	£0.96	£0.07	£0.97	£0.08
Lift		£0.50	£0.53	£0.03	£0.54	£0.04	£0.54	£0.04	£0.55	£0.05
<u>Other service charges</u>										
Gap	Gap	£33.24	£34.90	£1.66	£35.57	£2.33	£35.80	£2.56	£36.23	£2.99
Grounds	Parkside/ Scribbans Place	£1.20	£1.26	£0.06	£1.28	£0.08	£1.29	£0.09	£1.31	£0.11
Grounds	Norma Close	£0.62	£0.65	£0.03	£0.66	£0.04	£0.67	£0.05	£0.68	£0.06
Heating	Selby House	£6.89	£7.23	£0.34	£7.37	£0.48	£7.42	£0.53	£7.51	£0.62
Heating	Selby House	£7.34	£7.71	£0.37	£7.85	£0.51	£7.91	£0.57	£8.00	£0.66
Leaseholder charges	Per annum	£115.66	£121.44	£5.78	£123.76	£8.10	£124.57	£8.91	£126.07	£10.41

Appendix 4 – Budgeted Rental Income and Impact of Increasing rents

	Annual Income 2024/25 (53 weeks)	Additional Annual Income PA (53 weeks)
Rental Income 52 weeks (2024/24 full year forecast)	£122,086,330	
6% Increase (53 weeks)	£131,900,193	£9,813,863
7% Increase (53 weeks)	£133,144,534	£11,058,204
7.7% Increase (53 weeks)	£134,015,573	£11,929,243
8% Increase (53 weeks)	£134,388,876	£12,302,546
9% Increase (53 weeks)	£135,633,217	£13,546,887



Housing Revenue Account Business Plan Review

FINAL

Report v1
9 January 2024



HRA Business Plan Review

Contents

1. Introduction	1
1.1. Background	1
1.2. Factors the Sector is Facing	1
1.3. Approach.....	2
2. Business plan model	3
2.1. Introduction	3
2.2. Overview of methodology and assumptions	3
2.3. HRA Business Plan projections	6
3. Sensitivity Modelling	9
3.1. Sensitivity Modelling	9
4. Summary	Error! Bookmark not defined.
Appendix 1 Key Assumptions	12
Appendix 2 Financial Tables	13

1. Introduction

1.1. Background

Sandwell Metropolitan Borough Council (SMBC, the Council) have appointed Savills to support officers in the production of the annual Housing Revenue Account (HRA) Business Plan model.

This builds upon the work that officers have undertaken in previous years in establishing a refreshed HRA Business Plan. However, to add value, SMBC have now adopted the Savills HRA Business Plan platform for ease of operation and scenario testing. SMBC, like many authorities, need to adopt a new approach to setting out the financial capacity and capability of the HRA to deliver on its objectives towards refurbishment, investment, and new supply. Consideration of a new approach is also consistent with the requirement for the publication of Prudential Indicators specific to the HRA following their reintroduction alongside the abolition of the debt cap.

Savills have therefore worked with officers to update the HRA Business Plan that was produced in 2022.23, in respect of projected rent increases, uplifts to repair costs, and costs of new build schemes that are currently being and scheduled to be undertaken. Officers have also provided both the short-term investments levels in the stock but longer-term estimates are purely averages of these in the absence of the ongoing stock condition survey results.

This plan is based on the draft 2024.25 budget and the following four years that form the Councils Medium Term Financial Strategy.

Given that the results of the stock condition survey will be delivered in the coming months, this plan will be refreshed to take account of this but also any other national or local policy changes.

1.2. Factors the Sector is Facing

When considering the HRA business plan and its current resources, we must be mindful of the current and future challenges that the social housing sector faces.

The following areas are not exclusive, but are the key ones that will impact upon both staffing and financial resources.

Building Safety

Since the tragic consequences of Grenfell Tower, steps have been made by Government to ensure that building and fire safety is at the forefront of social housing investment and delivery. This has increased the amount of reporting that is required and where the point of responsibility over how and what data is held. For SMBC this has meant implementing new fire safety measures, which not only adds to capital investment but requires ongoing monitoring and maintenance. Recovery for these costs is also difficult from leaseholders due to current lease arrangements. Furthermore additional revenue resource is required in relation to ensuring compliance.

Enhanced Regulation and Tenant Satisfaction Measures

The Social Housing (Regulation) Act has introduced enhanced powers for the Regulator for Social Housing to monitor compliance with a refreshed set of consumer standards, and has also introduced statutory collections and reporting for Tenant Satisfaction Measures. For all local authorities with stock, Sandwell will in future be subject to an inspection by the Regulator which will provide a grading as to the compliance the Council is achieving against these standards.

1.3. Approach

This report sets out the work we have undertaken as follows:

1. The results of the latest HRA business plan model in the light of market conditions, policy initiatives and other factors.
2. Outputs from financial modelling and sensitivity testing (where appropriate) to establish alternative an alternative delivery scenario for the business plan.

2. Business plan model

2.1. Introduction

Our latest version of the HRA Business Plan model has been provided and populated in liaison with officers and forms the basis of this report.

It will continue to have revisits in respect of updates to the asset management strategy and any other amendments as further details become available from those included within this plan.

2.2. Overview of methodology and assumptions

Overall

The plan is based on the following overarching principles:

- Balanced to the 5 years (revenue) medium term financial strategy and then assumptions as to the following 25 years of projections
- Core inflation projected at 2.0% beyond 2022²⁸ thereafter with exceptions as detailed below:
- Rents increasing at CPI per annum only – a prudent assumption given recent interventions and the absence of a long-term national social rent policy
- Service charges increase in line with rents.
- Depreciation at fixed stock levels.
- Repairs increase by CPI only with adjustments to reflect
 - Stock losses through right to buy
 - Newly arising repair liabilities from new developments
 - An increase to reflect liabilities for when the PFI contract ceases in 2030.
- Management Costs increase in line with CPI with no adjustments for right to buy sales, new developments of PFI related properties. The PFI contract ceases at the end of 2030³¹ and both the government grant and contract liabilities have been excluded from the plan thereafter.
- Maintenance of the existing tenanted stock (subject to Inflation and Right to Buy sales) is modelled at a total of £900million over the 30 years from 2024²⁵.
- Provision of £103.429million new build programmes (with subsidy contributions of c£54.650million) delivering 378 homes.
- The inclusion of 34 loans directly attributable to the HRA, that are at fixed interest rates for varying periods.

The overall methodology within the plan is also founded on net rental income servicing the operational expenditure, interest charges, and where required, additional borrowing to finance investment to the stock and loan refinancing when existing loan facilities mature.

The following paragraphs provide more detail on the key elements of the plan.

Rents

The rents contained within the modelling are consistent with the current social rent policy where the increase applied to April 2024 is restricted to 7.7% (September CPI of 6.7% + 1%).

Rent levels, as an average for 2024.25, will be £93.74 per week on a 52 week basis and £130.55 for the 751 tenancies on affordable rents.

The rent policy moving forward will be consulted on by government during 2024 in respect of providing more certainty of rent increases for April 2025 and beyond. At this stage we have made the prudent assumption that rents increase as per the medium-term financial strategy for April 2025 to 2028 and beyond this will increase by CPI only.

Void rates of c1.5% and Bad Debt provision of c0.66% have been modelled throughout the plan.

Other Income

As stated the annual Government grant for the PFI scheme will conclude in 2030.31. All other income, including service charges will increase by CPI only period the medium-term financial strategy.

Management

We have made comparisons with other metropolitan (non-London) authorities for financial year 2021.22. In summary:

- SMBC Cost Per Unit 2024.25: £2,043 (Net £1,606 after service charges and other income)
- Average for peer group 2021.22: £1,320 (Net £1,033)
- Average for regional group 2021.22: £1,213 (Net £879)
- Average National position 2021.22: £1,888 (Net £1,211)

This demonstrates that SMBC's budgets for 2024.25 are higher than average benchmarks for 3 years ago. Obviously part of this will be due to inflation but also factors such as:

- PFI contractual payment
- TMO payments

In order for the medium term financial strategy to balance in each year amendments have been made to the overall management budget in respect of the savings required.

Repairs

We have made comparisons with other metropolitan (non-London) authorities for financial year 2021.22. In summary:

- SMBC Cost Per Unit 2024.25: £1,703
- Average for peer group 2021.22: £1,165
- Average for regional group 2021.22: £1,137
- Average National position 2021.22: £1,234

This demonstrates that SMBC's budgets for 2024.25 are higher than average benchmarks from 3 years ago. However the sector has since large inflationary increases with regards to repairs and also the impact of compliance, building safety and dis-repair claims is likely show that SMBC's will be more in line with average costs once our national database has been updated.

In order for the medium term financial strategy to balance in each year amendments have been made to the overall management budget in respect of the savings required.

Right to Buy sales volumes

The level of sales is modelled at 150 per annum which accounts for a stock loss of 16% over the plan period. It might be expected that SMBC will see further reductions in sale volumes on account of instability with house prices but also the availability and affordability of mortgages for prospective purchasers, but the approach taken is prudent. We have made adjustments to both rents, repairs and future investment expenditure to reflect these stock losses.

The HRA is modelled to benefit from the receipts from right to buy sales and also those ring-fenced for new delivery. This approach, will also be subject to annual review in respect of considering alternative uses.

Capital Works to Existing Properties

As already commented upon the early years capital investment in existing stock is based on the medium-term financial plan. Beyond this an average programme of £30million per annum has been modelled with allowances for inflation, stock losses but also new developments. This equates to an

average investment of c£32,136 per property over 30 years. This is lower than levels we have recently seen for other local authorities and therefore this level of investment must be viewed with caution. In addition it would not be normal to have a 'flat' annual investment expenditure.

SMBC are awaiting the results of the recently commissioned stock condition survey and this will form the basis for updating this plan.

Interest Rates

The opening debt (HRA Capital Financing Requirement or HRACFR) is estimated at £558.584million (excluding the PFI liability). It is currently financed by 34 fixed loans totalling £327.8million with varying interest rates and maturity dates. The average interest rate for these loans is c5.0%. Internal borrowing between the Council's General Fund and HRA is utilised to fund the £173.7million difference and with a lower level of interest is charged, offset by interest receivable on reserve balances. This position may well change as the Council annually reviews its treasury management strategy.

A long-term rate of 3.5% has been assumed for future borrowing and refinancing post 5 years, but rates of 5.0% reducing to 3.75% during the first 5 years of the plan have been modelled for new borrowing and refinancing of existing loans.

2.3. HRA Business Plan projections

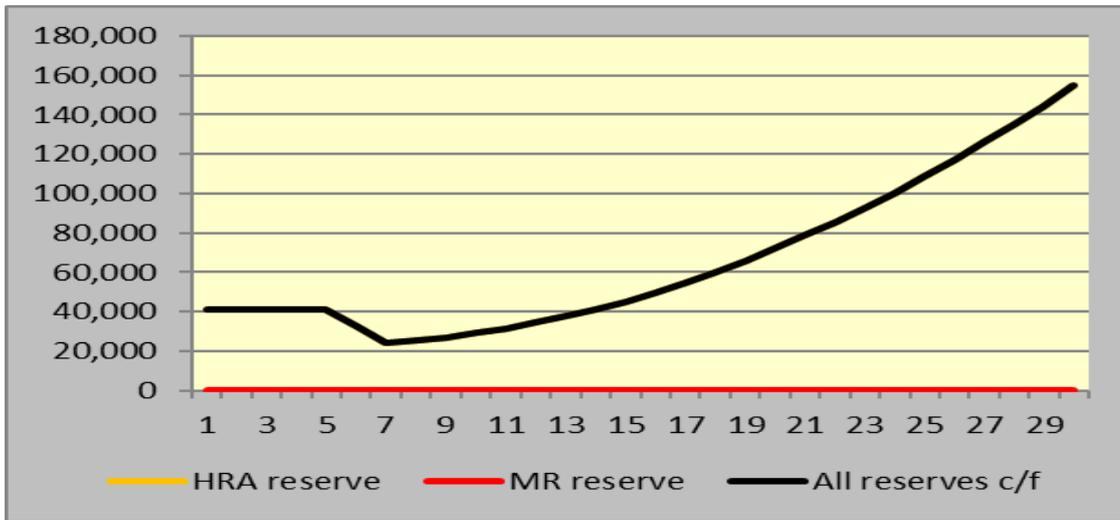
As a starting position for financial forecasting an agreed set of assumptions relating to inflation and interest rates and other cost and income adjustments are factored in. SMBC currently do not set a minimum reserve balance.

Various methodologies can be applied for arriving at a minimum balance such as:

- Equivalent to a period of gross expenditure with 1.5 months typically set as a basis
- A percentage of turnover is also adopted at other local authorities where limits are set at 10%
- Finally a straightforward allowance per unit is used.

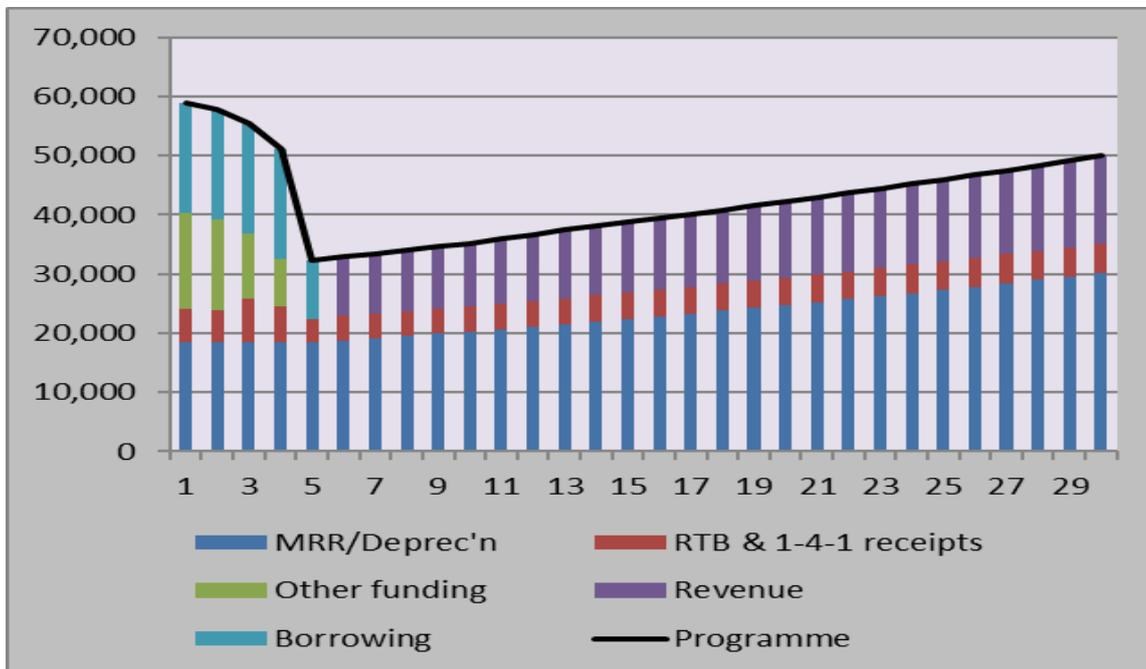
Therefore, SMBC should consider its minimum reserve levels moving forward, but we have adopted the 10% of turnover for the purposes of this plan. Year 1 of the plan relates to 2024.25.

Chart 2.1 – Projected HRA balances



The above graph demonstrates that from year 5 of the plan the reserves reduce, on account of funding the capital programme. Beyond this the HRA produces sufficient surpluses to continue to contribute towards capital expenditure and to begin to accrue reserves to the point of holding c£155million by year 30.

Chart 2.2 – Projected capital expenditure and financing



Capital expenditure is fully funded throughout the 30 years, demonstrated by the horizontal black line. There is a significant increase in projected expenditure in the early years to meet the requirements of the new build programme.

In order to part finance this, additional borrowing is required, which in turn results in additional interest charges.

Inflation has been included within the above projections, with the exception of years 1 to 4.

Chart 2.3 – Projected Capital Expenditure (By Category)

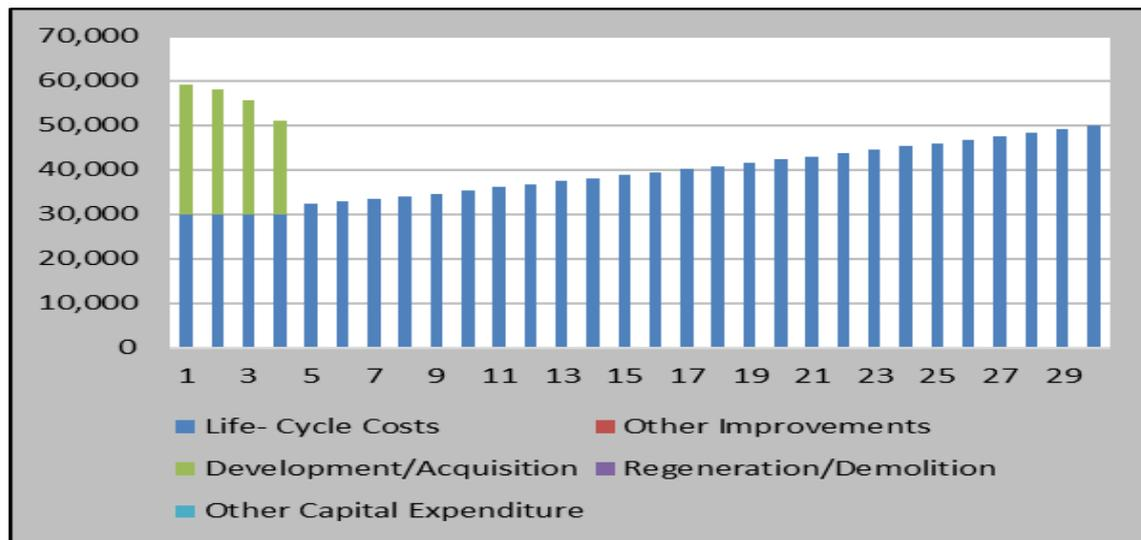
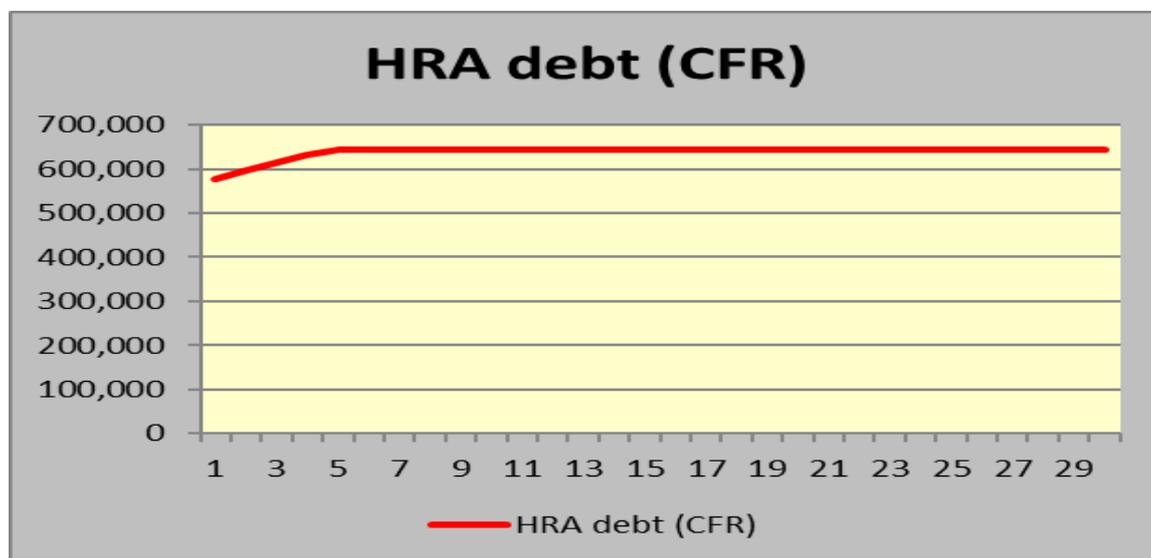


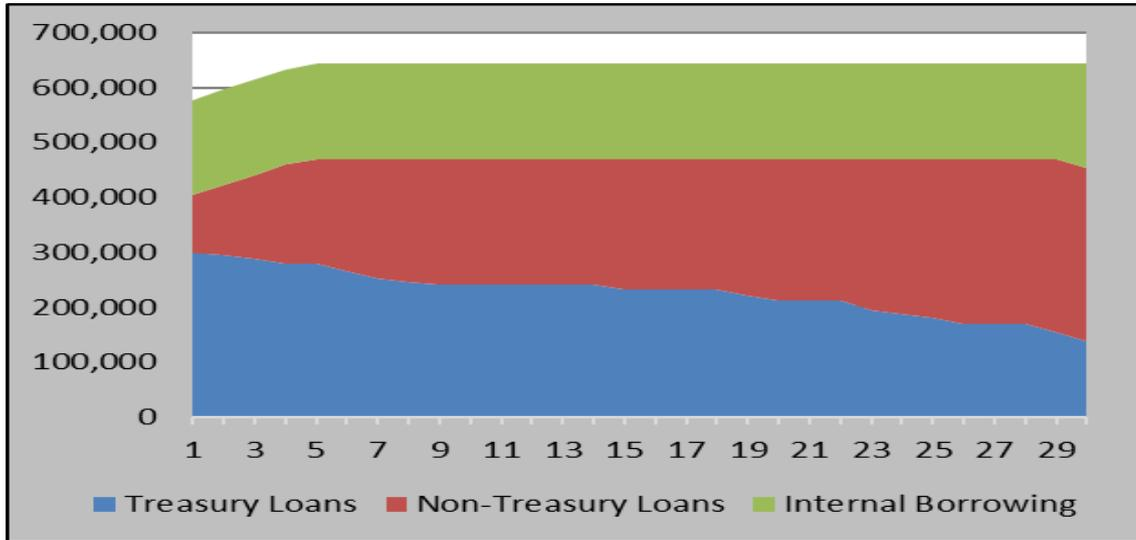
Chart 2.4 – Projected debt profile (HRACFR)



Borrowing is projected to initially peaks in year 4 at £643.0million from an opening position of £558.6million and remains at this level throughout the remainder of the plan.

All of the existing loan facilities that mature during the period of the plan are refinanced (as non-treasury loans) as demonstrated in the chart below.

Chart 2.5 – Projected Debt Analysis (HRACFR)



The blue shaded areas represent the existing loan portfolio that was allocated to the HRA in 2012 and any borrowing since then, whereas the red area represents a new pool of loans that are effectively a revolver type facility at an interest rate projected across all years at 3.5%, with the exception of higher rates in the earlier years.

3. Sensitivity Modelling

3.1. Sensitivity Modelling

We have modelled a range of scenarios that demonstrate the impact to the plan, which can be considered more externally influenced, as per the table below.

Table 3.1 -Sensitivity Table

Sensitivity £'m	HRA Bal Yr 30	Debt Yr 30
BASE	155	643
Inflation +0.5% pa	227	643
Inflation -0.5% pa	90	643
Interest -0.25% pa	183	643
Rents CPI +1% all years	977	643
Rent Freeze (Yr 2 – 2025.26)	25	713
Capital Expenditure +5%	103	645
Capital Expenditure +30%	25	953
Repairs Expenditure +5%	66	662
Right to Buys (Reduced by 50%)	283	645
Voids +0.5% Bad Debts +1%	83	647

The plan shows a varied impact to both positive and negative sensitivities. Areas of concern will more in respect of reserve balances and residual debt that the HRA has at year 30, although there is no statutory requirement for repayment, and the reduction in borrowing headroom.

4. Summary

1. The HRA business plan forecast as set out in our modelling for Sandwell Metropolitan Borough shows the current projected financial position.
2. The projections show that reserve balances begin to accrue whilst debt levels remain static. Whilst there is currently no requirement to repay debt, the accumulated reserves demonstrate the potential to do so.
3. The plan provides an initial basis on which to consider the investment plans, ahead of the results of the stock condition survey.
4. The Council can affect future operating surpluses above those modelled through effective cost management and this would increase borrowing capacity. Similarly, increases in inflation and in particular in rent inflation would add significantly to future capacity.
5. This report should provide a basis for the Council to inform its future approach to establishing a decision making framework for its HRA investment and development strategies, and also inform the work to be undertaken to adopt Prudential Indicators for the HRA. However, this needs to be considered in the context of Sandwell's treasury management strategy.

Simon Smith

Savills

January 2024

Appendix 1 Key Assumptions

	Assumption	Notes
Dwelling Rent	7.7% Increase 2024.25 then as per the Medium Term Financial Strategy (MTFS) then CPI only thereafter	
Void rates / Bad Debt Provision	1.5% / 0.66%	
Service Charges	As per rents beyond the MTFS	
Other Income	PFI contract ceasing in 2030.31 results in loss of grant	
Major Works Leaseholder Contributions	Linked to Capital Programme	
Repairs and Maintenance Costs	CPI only increases Beyond MTFP with adjustments for right to buys, new build and PFI contract	Efficiency savings modelled to balance to MTFS
Management Costs	CPI only increases beyond MTFP. Cessation of the PFI contract in 2030.31	Efficiency savings modelled to balance to MTFS
Interest rate on borrowings	Based on Existing actual rates c5.0% then long-term average of 3.5% (internal borrowing 4.5%)	
Depreciation	Straight Line Basis over life of Assets	

Capital Strategy
2023/24 to 2027/28

Introduction

1. Sandwell Metropolitan Borough Council's Capital Strategy considers the Council's long-term aspirations, corporate objectives, affordability criteria and available resources to guide capital investment decisions over the next five years. Capital expenditure relates to long-term investment in assets and differs completely from the Council's revenue budget as set out in the Council's Medium Term Financial Strategy. The Council receives capital grants and external funding contributions, and can raise capital finances either by selling property and other assets that are no longer needed, or by borrowing funds to support long-term investment in assets.
2. The Prudential Code for Capital Finance in local authorities sets out the requirement that authorities should have in place a Capital Strategy and governance procedures for the setting and revising of the strategy and prudential indicators.
3. The Section 151 Officer is responsible for ensuring that all matters required to be taken into account are reported to the decision-making body for consideration and for establishing procedures to monitor performance. Under the Prudential Code guide, a Capital Strategy needs to demonstrate that the local authority takes capital expenditure and investment decisions in line with service objectives and properly takes account of stewardship, value for money, prudence, sustainability and affordability.
4. This version of the Capital Strategy details the forecast outturn position for 2023/24 and the currently approved Capital Programme covering the period 2023/24 to 2027/28. It also summarises future proposed, but currently unapproved, capital schemes, anticipated to commence over the same period.

Recommendations

5. It is recommended that Cabinet approves the Capital Strategy 2023/24 to 2027/28.

Current Capital Programme – General Fund

6. The current projected Capital Programme for the General Fund (GF) is shown below in summary, with the full detailed programme included as Appendix E. It includes all projects that have proceeded to approval stage, either via delegated powers or full Cabinet and Council recommendation approvals. It also includes estimates for capital grants for 2023/24 and beyond where there is an expectation that grant funding will continue, such as Highways Maintenance and School Maintenance Grants. The profiling of expenditure between financial years is as per the latest forecast, which was presented within the Council's 2023/24 Quarter 2 Budget Monitoring Report.

Table 1 – Approved Capital Programme (GF), with Latest Forecast Profiled Expenditure

Service Area	2023/24 (£000)	2024/25 (£000)	2025/26 (£000)	2026/27 (£000)	2027/28 (£000)	Total (£000)
Adult Social Care	329	763	0	0	0	1,092
Borough Economy	25,661	19,852	26,284	8,334	8,334	88,465
Finance	9,305	2,428	1,200	1,200	1,200	15,333
Children's Services	7,732	12,300	10,000	10,000	10,000	50,032
Housing	5,512	13,716	4,800	4,800	4,800	33,628
Law & Governance	197	3,610	0	0	0	3,807
Regeneration	26,553	56,728	11,065	2,100	2,100	98,546
Total	75,289	109,397	53,349	26,434	26,434	290,903

7. As shown in Table 1, in the period 2023/24 to 2027/28, total approved capital expenditure is £291m for the General Fund. Reprofiting of expenditure between financial years is likely to continue to take place, particularly following completion of the 2023/24 capital closedown procedure when final figures are established, which may result in further reprofiling of budgets from 2023/24 into 2024/25 and beyond. Reprofiting of budgets takes place when expenditure in any year is more or less than the allocated budget for the year, in which case the remaining project budget is redistributed across the remaining project period, in accordance with the estimated profile of expenditure. This is standard practice across local authority capital programmes.
8. The Council may also receive additional grant notifications throughout the financial year or if bids are submitted for additional grant funding as the year progresses. These changes will be reported as part of the quarterly reporting of Capital budget monitoring.

Future General Fund Schemes

9. The main objective for the introduction of the Capital Strategy requirement was in response to the major expansion of local authority investment activity into the purchase of non-financial investments, particularly property. The Capital Strategy, therefore, requires local authorities to assess investments over the long-term as opposed to the three years that planning was previously conducted over.
10. Table 1 summarises the current approved capital programme for the 5 years to 2027/28. The projects included within this programme have progressed through the governance process and are deemed to have been assessed fully to ascertain the outcomes of the project against criterion of risk and reward.
11. In order to comply with the requirement to consider capital expenditure over a medium to long-term period and to determine the financial sustainability of the authority, focusing on the affordability of the capital programme, the Council has compiled a planned programme of capital schemes that have been agreed in principal by Cabinet but have yet to complete the full due diligence process. These are described as “pipeline schemes” and are summarized in Table 2 below and detailed in Appendix E.

Table 2 – Capital Programme (Pipeline Schemes)

Service Area	2023/24 (£000)	2024/25 (£000)	2025/26 (£000)	2026/27 (£000)	2027/28 (£000)	Total (£000)
Adult Social Care	0	563	0	0	0	563
Borough Economy	0	20,522	37,337	39,884	0	97,743
Finance	0	1,216	0	0	0	1,216
Children's Services	0	8,155	8,135	935	0	17,225
Housing	0	0	0	0	0	0
Law & Governance	0	1,625	0	0	0	1,625
Regeneration	0	2,998	4,732	0	0	7,730
Total	0	35,079	50,204	40,819	0	126,102

12. As shown above, in the period 2023/24 to 2027/28, total capital expenditure on pipeline schemes yet to be approved is expected to be in the region of £126m for the General Fund. The total scheme costs detailed in Table 2 are initial estimates only and these are likely to change as more work is undertaken to develop robust business cases on an individual project basis including full options appraisal and detailed costings.

Capital Investment Plans

13. This Capital Strategy sits alongside the Medium-Term Financial Strategy and feeds into the annual revenue budget as part of an integrated revenue and capital financial strategy. The ongoing implications for the revenue budget strategy are fully considered before any capital funding decisions are confirmed.

14. Sandwell Council has a range of ambitious, affordable capital investment plans designed to achieve the objectives set out in the corporate plan and 2030 Vision.

15. There are currently over 100 General Fund schemes that are included within the 5 year programme covering a wide range of developments. The main areas of investment include the following:

Towns Fund (Regeneration & Growth)

16. There are currently 15 active projects within the Towns Fund programme totaling £55m. These cover the areas of Rowley Regis, Smethwick and West Bromwich. The major schemes relate to:
- Rowley Regis - Satellite Education Hub (£8.5m)
 - Smethwick - Midland Met Learning Campus (£11.3m)
 - West Bromwich – Retail Diversification Programme (£7.8m)
 - West Bromwich – Town Hall Quarter (£6.2m)

Levelling Up Partnership (Regeneration & Growth)

17. There are currently 5 projects due to start in 2024/25 totaling £20m, with the main scheme relating to the development of the Friar Park Urban Village (£11.5m).

Levelling Up Fund (Borough Economy)

18. £22m has recently been included within the programme for the development of Haden Hill Leisure Centre.

Oracle Fusion (Finance)

19. The programme includes £7.7m for the introduction of a new ERP system to transform Finance and HR support.

Highways (Borough Economy)

20. The programme includes a variety of schemes aimed at maintaining and developing the Council's Highways network. This totals £56.9m and includes the development of Birchley Island (£5.9m).

Schools (Children's Services)

21. There is a budget provision of around £50m for investment in schools over the next 5 years.

Disabled Facilities Grants (Housing & Assets)

22. £31.7m is included within the programme to provide grants to help private homeowners to adopt their properties to accommodate disabled needs.

West Bromwich Cemetery (Law & Governance)

23. The construction of a new cemetery in West Bromwich is due to be completed in 2024/25 at a cost of £3.6m.

Key (Pipeline) Projects

24. The largest value projects proposed to be added into the programme are as follows. These schemes have been agreed in principal but have yet to complete the full due diligence process:

- LUF Round 3 – Grove Lane (Regeneration and Growth): £20m
- New Archive Centre (Borough Economy): £20m
- City Region Sustainable Transport Settlements – Smethwick to Birmingham Growth Corridor (Borough Economy): £19m
- Causeway Green Primary School (Children's Services): £14m
- City Region Sustainable Transport Settlements – A461 WCB Corridor (Borough Economy): £13m
- City Region Sustainable Transport Settlements – Wednesbury to Brierly Hill Sustainable Access Measures (Borough Economy): £8m
- Sandwell Valley Master Plan (Borough Economy): £8m

Sandwell 2030 Vision

25. A continuous review of the capital programme is essential to ensure that resources are aligned to the corporate plan and 2030 Vision at all times. The 10 ambitions which make up the Sandwell 2030 Vision are listed in the table below:-

Table 3 – Sandwell 2030 Vision - Ambitions

Ambition 1	Raising Aspirations & Resilience
Ambition 2	Healthier for longer & safer
Ambition 3	Young People have skills for the future
Ambition 4	Raising the quality of Schools
Ambition 5	Lowering Crime & ASB
Ambition 6	Excellent public transport to the region & beyond
Ambition 7	Major new housing along major transport routes & employment sites
Ambition 8	Create environments in the 6 towns where people choose to live
Ambition 9	Hosting industries of the future
Ambition 10	National reputation for getting things done

26. The following sections detail how capital investment at a service level is being targeted to meet these ambitions.

Housing – Ambitions 1,2,5 & 7

27. One in 20 new council houses built in England in 2018 were built in Sandwell, and the Council plans to continue to deliver good quality, affordable housing for the people of Sandwell over

the next 5 year period using grant funding from Homes England as well as other sources of funding. The capital investment in existing stock provides the opportunity to raise standards of design, quality and sustainability across the Borough Housing and improve the quality of the neighbourhood.

28. The Council is also working on a number of energy efficiency upgrades to heating systems and boilers across council properties in order to help reduce fuel poverty across Sandwell. The HRA business plan includes £3 million annually for these improvements and a further £3 million annually for disabled adaptations to council homes.
29. This investment sits alongside a major programme of refurbishment in council housing stock. The investment recognises Sandwell's responsibility to invest in housing assets within the Borough to promote wellbeing and help people live healthy lives - this will continue to create mixed and sustainable communities and help residents maintain their independence for longer.

Schools – Ambitions 3 & 4

Primary Schools

30. Sandwell has 95 primary schools located across its 6 towns. 29 of these primary schools are now academies with 1 maintained and 1 foundation trust school scheduled to convert in this academic year. Like many parts of the country Sandwell has seen huge increases in its birth rate with Reception cohorts growing significantly. Additionally, the Council has seen increased in-year migration which has affected all primary year groups, with a levelling off experienced since School Capacity 2019, and most secondary year groups.
31. The total Reception capacity in 2010 was 4,246 with an overall primary capacity of 29,336. However, with Sandwell's pupil numbers in the primary sector increasing quickly and significantly, the total Reception capacity increased to 5,070 in September 2017 and has since reduced to the current figure of 4,950 for September 2023. This offers an overall primary capacity of 35,056 and a projected Reception surplus of 10.26%.
32. The projected overall primary surplus for September 2023 will be 4.66%. Although the cohort starting Reception in September 2017 saw the highest numbers since the mid-1970s, previous expansions meant that only an additional 3 temporary bulge expansions were required in Sandwell with one additional permanent form of entry introduced for Smethwick in 2018. A two forms of entry primary free school opened in September 2019 which has provided 420 additional places across the town of Smethwick, a town that had continued to attract considerable demand in all year groups.
33. No additional primary provision is anticipated to be required in Reception for the foreseeable future.
34. The Published Admission Numbers at 2 primary schools in Smethwick have this year been reduced by a form of entry at each school (60 places in total), and a third school in West Bromwich will reduce by a form of entry (30 places) with effect from September 2025 in response to the reducing demand for Reception places.

Secondary Schools

35. There are 22 secondary schools in Sandwell made up of 1 Voluntary Aided School, 2 Foundation Trust Schools, 18 Academies and 1 University Technology College (11-18 years). The overall secondary capacity is 24,294 and a projected year 7 surplus of 5.75%. The projected overall secondary surplus for September 2023 will be 3.40%.
36. It is projected that secondary numbers will increase by 969 across all year groups between 2023 and 2027 as larger cohorts move up from the primary sector and inward migration

continues to occur at similar levels. Based on the planned capacity for Year 7 in 2024 of 5,176, the borough wide PAN will be just sufficient to meet demand in 2024 with limited surplus.

37. Both Windsor Olympus Academy and Shireland CBSO Academy finally opened in September 2023 delivering 900, and 750 new places respectively. It has been projected that there will be a need for an additional 60 Year 7 places in Sandwell's secondary sector for the 2024/25 academic year to address local demand pressures in the Rowley Regis and Tipton areas, and in-year applications. The projections may need to revise if inward migration continues to increase at current levels.

Special Schools

38. During 2023 the Local Authority has started a major review for SEND provision, the 'Inclusion Transformation Programme' which, in part, is due to a continuing significant increase in the number of children and young people with a confirmed Education, Health and Care plan (EHCP). Over the past 2 years the total number of EHCPs has risen from 2,503 to 3,400 as at end June 2023. Such an increase has created significant pressure on the availability of suitable specialist places.
39. Two new schools, High Point Academy and Elm Tree Primary Academy have opened in the last 3 years to help with demand.
40. The Authority is supporting the expansion of The Brades Lodge to provide new places, and to further ease pressure on places, proposals are being considered to establish a new special school following an unsuccessful bid to the DfE to secure a new all through SEMH school through the Special Free School Programme.
41. There is an ongoing commitment to continue with locally based solutions such as expansion of well-established Focus Provision Units to complement mainstream special school provision.

Adult Social Care & Health – Ambition 2

42. The capital resources available to Adult Social care will be used in three main areas:
- The completion of a new £14m Social Care & Health Centre in Rowley Regis.
 - To support the ongoing development of the social care business system; and
 - To fund a range of ICT related expenditure to support mobile working, an integral element in the adult social care customer journey.

Transport – Ambitions 6,8 & 10

43. In a recent survey considering the importance of a "Connected and Accessible Sandwell", residents identified "Maintaining Roads and Pavements" as the most valued service (72% to 78% agreed) followed by "Improving Transport Options and Transport Links" (47% to 53% agreed). Capital investment in the delivery of Highway Maintenance, Highway Network Improvement and Road Safety Programmes, and Traffic Management related services, continue to generate significantly higher levels of public satisfaction than the Council's benchmarking peers.
44. The Council has approved a capital programme of maintenance work for 2023/24 and 2024/25, in line with Highway Infrastructure policy, that supplements the external capital grants from the Department for Transport (DfT) with additional capital resource. In addition to the DfT capital allocation of £5.4M, The Council has approved £3.6m of capital funding for 2023/24 and a further £4.9m in 2024/25.

45. In summer 2024 Highway Services will be reviewing the condition of Sandwell's highway infrastructure to identify capital budget requirements for 2025/26 and 2026/27.
46. Capital investments in Road Safety strategies, initiatives and programmes of work are maintaining a 22 year trend in the reduction of road casualties and continue to prioritise vulnerable groups identified within the Sandwell Strategic Road Safety Plan 2024-2030. Capital investment in traffic management and road improvement schemes support the related sustainable benefits of encouraging active travel and modal shift, improving air quality and addressing climate change.
47. The Council is leading the delivery of the Birchley Island transport scheme at Junction 2 of the M5 in Oldbury along with developing a bid for a future improvement at M5 Junction 1.
48. The Council is a partner in Wednesbury- Brierley Hill West Midlands Metro Corridor (£450million investment) which is the largest light rail project in Europe and is coming to Wednesbury in 2024 creating a strategic link to Dudley and through West Bromwich to Birmingham.
49. The Council is also committed to enabling people to get around in a healthy and sustainable way which supports its health and wellbeing and its climate change strategies. The Council aims to make sure that all public transport options available locally are as green as possible, and will lobby for clean green buses for the borough as well as delivering bus priority measures on the West Midlands Core Bus Network. The Council is bringing forward a programme of schemes to develop the West Midlands Cycle Network in Sandwell along with more local cycling facilities and improvements for pedestrians. These will be predominantly segregated links that are part of the highway network.
50. The Council will also continue to make use of its extensive canal network as a means for cycling and walking and invest in green infrastructure as part of the successful delivery of the Local Transport Plan.
51. In addition, partnership work with the Canal and River Trust will enable the Council to make the best use of the borough's waterways.

Parks and Green Spaces – Ambitions 2 & 8

52. Sandwell has 543 green spaces, covering around 24% of the borough. Green spaces include 1,200 hectares of unrestricted green space including 32 parks and gardens, 22 green corridors, 211 amenity green spaces, 10 nature reserves, and 69 play areas. The Council is proud to have 14 green flag sites and will maintain this standard, as well as improving the quality and value of all its green spaces.
53. The Council approved a new green spaces strategy in June 2022, with a set of objective for three years to improve the quality and value scores for its green spaces. The Council has now completed 202 green space improvement plans, and will be bringing to Cabinet in March 24 a safer green spaces strategy, an allotments review and strategy. The Council has also implemented education and volunteering programmes in its green spaces. The Council's revised trees strategy and planting plan was approved by Cabinet in February 23, and set out how the Council plans to meet its commitment to plant 15,000 new trees by 2030 and to manage and protect its tree stock.
54. The Council has benefited from several capital investment projects, including:
 - The completion of £5.2m of National Lottery Heritage Fund and Sandwell Council funding for heritage and landscape improvements and a new Pavilion at West Smethwick Park.
 - The start of a £2.2m Town's Fund and Sandwell Council funding for heritage and landscape improvements, and new facilities at Britannia Park due to be completed in 2024.

- A smaller capital investment into Black Patch Park from the Levelling Up Fund of £86,000 to develop a master plan and improvements.
- A new Sandwell Valley Urban Bike Track, with £600,000 from Sport England, Birmingham Council, and Sandwell Council funding due to be completed in Summer 2023.

55. Sandwell Valley is a jewel in Sandwell's Crown and is currently seeing developments in Forge Mill Farm and at Sandwell Valley Visitor Centre. The Council is currently finalising a Master Plan for Sandwell Valley to become a sub-regional visitor destination, which is due for presentation and consideration in March 2024.

Leisure Facilities – Ambitions 1,2,9 & 10

56. The Council has developed an estate of modern leisure facilities within the borough. 2023 saw the opening of Sandwell Aquatics Centre as a community venue following the post-Commonwealth Games legacy works. Over the last 10 years the Council has now opened new leisure centres in Smethwick, Tipton, Oldbury, West Bromwich, and Wednesbury.
57. In 2023 the Council secured £20m funding from LUF2 to replace the ageing Haden Hill Leisure Centre. Subject to sign-off by LUF and Sport England, the centre will close in 2024 for a rebuild / refurbishment – to re-open in 2026.
58. With the opening of Sandwell Aquatics Centre, Langley and Smethwick Swimming Centres closed. The long-term future of some of the older leisure sites will need to be considered as part of the Capital Strategy to 2028.

Climate Change – Ambition 8

59. Sandwell Council is now actively pursuing capital investments to deliver its climate change agenda, including Heat Networks, Heat Pump Technology and Electric Vehicle (EV) Charging Points.

Revenue Implications of Capital Investment

60. The council takes into consideration the ongoing revenue implications of capital investment and has a consolidated revenue and capital budget setting process. The Cabinet receives all reports and information about the council's revenue and capital strategies and expenditure plans. The merging of the two processes allows the council to fully consider the implications on revenue of any capital schemes (whether savings or increased costs) and also places it in a position to consider the impact of the Prudential Framework in the future.
61. The cost of borrowing over the medium term expressed through the Minimum Revenue Provision is fully incorporated into the revenue budget setting process to ensure prudence and affordability.
62. The appraisal forms submitted when requesting a scheme to be included within the capital programme highlights both the financing of borrowing costs that the council may need to incur in pursuing the scheme together with the ongoing revenue costs of 'running' the asset once it is operational. The inclusion of these costs allows decisions to be taken with full consideration of the impact on the revenue position of the council. The Council has a robust process in place to test and consider all capital investment proposals with the underlying requirement that all decisions taken are affordable.

Allocating Resources to Capital Projects - The Capital Appraisal Process

63. The Council has a comprehensive project appraisal process, based on HM Treasury's best practice principles, as a means of assessing the merits and identifying the risks of individual capital schemes and the evaluation and comparison of such schemes for selection in times of limited resources. The appraisal process considers available external funding, any funding required by the Council and the resulting revenue implications of any such Council funding.
64. Project appraisals are the basis for formal monitoring and reporting on any capital schemes which are approved.
65. The level of appraisal and the route of approval that each scheme will follow is summarised in table 3 below:

Table 3 – Capital Appraisals - Approval Process

Total Project Costs	Short Appraisal	Full Appraisal	Capital Asset Management Board Approval	S151 Approval	Cabinet Member Approval	Cabinet Approval
----------------------------	------------------------	-----------------------	------------------------------------------------	----------------------	--------------------------------	-------------------------

Under
£0.100m

71. These reports are also presented to the Budget and Corporate Services Scrutiny Management board for consideration.
72. Project Officers are consulted monthly to ensure capital forecast expenditure is accurate. Expenditure is monitored and analysed to ensure it is in accordance with the nature of the project and can be applied to the relevant asset register.
73. Re-profiling of capital resources into future years is reflected where necessary.
74. Capital grant claims are completed in accordance with grant terms and conditions to ensure all expenditure is financed.
75. Regular Capital Asset Management Board meetings are held to ensure that the capital programme is managed effectively.
76. Capital receipts are analysed monthly to ensure that all projects are financed correctly.

PFI

77. The Council has previously pursued the use of Public Private Partnerships and Private Finance Initiatives as a means of funding the investment identified through the Capital Strategy and Capital Programme. The council will continue to consider future opportunities as they arise but is no longer actively pursuing this funding option.

Commercial Activity

78. The Council currently holds commercial properties that generate significant revenue income to the authority. At present, the authority is not actively pursuing new investment in commercial assets for the sole purpose of providing income streams to aid the future funding of services. However, any new schemes will be evaluated to ensure that Members are fully informed of the risks and rewards of such investments

Asset Management

79. Sandwell Council is committed to proactive management of its assets, as reflected in the rolling programme of investment in buildings and ICT infrastructure. A 5-year programme of refurbishment of Sandwell Council House is now complete and will now secure this key asset for the longer-term but, alongside this investment, the Council will continue to rationalize its office accommodation to reduce ongoing costs to the council as it reaps the benefits of new, more agile ways of working.
80. The next year will see the Council's biggest ever investment in its ICT infrastructure as the Council implements a major upgrade to Oracle e-business suite; delivers technology modernization programme; and continues to roll out an expanding digital offer.

Knowledge and Skills

81. Sandwell Council has built up a significant pool of internal expertise and has a well-earned reputation for delivering projects on time and within budget. However, the Council will also buy in additional capacity and expertise as required.

Delivering the Strategy

82. The Capital Programme is revised annually as part of the budget setting process, and approved by Cabinet and Council. Any significant in-year variations to the programme require Cabinet approval.

83. Performance of the Capital Programme is part of the monthly financial monitoring process.

Review

84. The Capital Strategy will be reviewed annually to ensure it remains fit for purpose and enables the Council to make the investments necessary to deliver its strategic aims.

Capital Financing Strategy
2023/24 to 2027/28

Introduction

1. The Capital Financing Strategy is intended to give a high-level overview of how capital expenditure within Council's General Fund and Housing Revenue Account Capital Programmes will be funded.
2. The total approved Capital Programme for the General Fund is as shown in Table 1 below and for the Housing Revenue Account is as shown in Table 4 below.

Recommendations

3. It is recommended that Cabinet approves the Capital Financing Strategy.

Sources of Capital Funding

4. There are several sources of funding that the Council can use to finance its Capital Programme. The Current Programme is primarily funded from the following sources:
 - Capital Receipts
 - Prudential Borrowing
 - Revenue Contributions
 - Capital Grants

Capital Receipts

5. Capital Receipts come from the sale of the Council's assets. If the disposal is Housing Revenue Account land or property, then the whole receipt is not available to support the capital programme as a percentage must be paid over to the Department of Levelling Up, Homes and Communities (DLUHC). Where the sale of an asset leads to the requirement to repay grant, the capital receipt will be utilised for this purpose. Once this liability has been established and provided for, capital receipts will be available to support the capital programme as a corporate resource. Where the asset has been funded from prudential borrowing a review will be undertaken to determine whether the most cost-effective option is to utilise the receipt to repay debt, considering the balance sheet position of the authority.

HRA Right to Buy Receipts

6. In most cases there will be no ring fencing of capital receipts to specific projects. One exception to this is the retained Right to Buy (RTB) receipts held by the Council under the agreement signed in June 2012 and amended in June 2013. Under this agreement any retained RTB receipts, which are not used for the specific purpose of providing replacement affordable housing, must be returned to DLUHC.

Prudential Borrowing

7. The Council will investigate opportunities to resource capital projects using prudential borrowing where plans are sustainable, affordable, and prudent. Full appraisal will take place to ensure that, where appropriate, sufficient revenue returns are generated to cover the cost of borrowing.
8. Where it is considered that prudential borrowing is the appropriate method of funding, but it requires additional revenue financing, the cost will be built into the revenue budget planning process.

9. The term Prudential Borrowing above does not automatically lead to external borrowing as the Council may be able to use cash it holds in reserves and as working capital which is usually termed internal borrowing. The decision to borrow externally or to use existing cash will be made at an operational level when the relevant cash outflows take place, but over the course of a financial year as a whole, borrowing should be in line with the Council's Treasury Management Strategy.
10. The revenue implications of Prudential Borrowing are interest costs, if external borrowing takes place, and minimum revenue provision (MRP), which is a charge to the General Fund even if the Council does not borrow externally and chooses instead to use existing cash resources.

Revenue Contributions

11. Subject to affordability, an element of the revenue budget can be set aside to fund the Capital Programme (Direct Revenue Financing). However, with increasing General Fund revenue pressures these opportunities are reducing.

Capital Grants: Government Grants

12. Capital resources from the Government can be split into two categories:
 - i). *Non-ring fenced* - resources which are delivered through grant that can be utilised on any project (albeit that there may be an expectation of use for a specific purpose). This now encompasses the vast majority of Government funding and the Council will initially allocate these resources to a general pool from which prioritised schemes can be financed.
 - ii). *Ring-fenced* - resources which are ring fenced to particular areas and therefore have restricted uses, specified by the funder.

Non-Government Contributions

13. Where there is a requirement to make an application to an external agency to receive external funding, and when appropriate to commit Council resources as matched funding to any bid for external resources, a business case should first be presented for consideration to the Capital Asset Management Board. The business case must demonstrate how the project aligns to Council's priorities and how matched funding and any revenue consequences can be managed within the context of the capital and revenue budget.

Current Capital Programme

General Fund

14. As per the Capital Strategy (Appendix G), the current projected Capital Programme for the General Fund is shown below in summary, with the full detailed programme included as Appendix E. The profiling of expenditure between financial years is as per the latest forecast, which was presented within the Council's 2023/24 Quarter 2 Budget Monitoring Report.

Table 1 – Approved Capital Programme (General Fund), with Latest Forecast Profiled Expenditure

Service Area (General Fund)	2023/24 (£000)	2024/25 (£000)	2025/26 (£000)	2026/27 (£000)	2027/28 (£000)	Total (£000)
Adult Social Care	329	763	0	0	0	1,092
Borough Economy	25,661	19,852	26,284	8,334	8,334	88,465
Finance	9,305	2,428	1,200	1,200	1,200	15,333
Children's Services	7,732	12,300	10,000	10,000	10,000	50,032
Housing	5,512	13,716	4,800	4,800	4,800	33,628
Law & Governance	197	3,610	0	0	0	3,807
Regeneration	26,553	56,728	11,065	2,100	2,100	98,546
Total	75,289	109,397	53,349	26,434	26,434	290,903

15. It is currently proposed that this expenditure will be financed as follows:

Table 2 – Capital Financing (General Fund)

Funding Source	2023/24 (£000)	2024/25 (£000)	2025/26 (£000)	2026/27 (£000)	2027/28 (£000)	Total (£000)
Grants	49,165	93,516	46,254	21,339	21,339	231,613
Capital Receipts	0	0	2,100	2,100	2,100	6,300
Revenue Contributions	147	3,560	0	0	0	3,707
Prudential Borrowing	25,977	12,321	4,995	2,995	2,995	49,283
Total	75,289	109,397	53,349	26,434	26,434	290,903

16. As shown in Table 2, the main source of funding for the existing General Fund programme is Capital grants, which accounts for 80% of the programme funding required.
17. The second most significant funding source is borrowing, which accounts for 17% of funding required. Borrowing is required to fund all programmed expenditure that is not being funded from external funding (largely capital grants), capital receipts or revenue contributions.
18. The Council has a limited amount of capital receipts to fund the current capital programme. Capital receipts generation is dependent on the sale of assets. A prudent estimate of the value of capital receipts that may be available in future years has been included within Table 2. The corresponding values are subject to change, and will be revised as the Council's asset management strategy progresses. At present, capital receipts account for 2% of the funding of the existing programme, with a further 1% of funding coming from revenue contributions.
19. The resulting revenue impact of the prudential borrowing required to fund the existing General Fund Capital Programme is shown in Table 3 below.

Table 3 – Revenue Impact of Prudential Borrowing Required for Existing Programme

Revenue Implications	2023/24 (£000)	2024/25 (£000)	2025/26 (£000)	2026/27 (£000)	2027/28 (£000)	Total Over 5 Years (£000)
Prudential Borrowing Required	25,977	12,321	4,995	2,995	2,995	49,283
Total Annual Revenue Impact (MRP and	2,079	3,065	3,442	3,661	3,880	16,127

Interest Costs) of Prudential Borrowing						
-----------------------------------------	--	--	--	--	--	--

20. All borrowing costs in 2024/25 are included within 2024/25 revenue budgets and borrowing costs in future years are incorporated into the Council's Medium Term Financial Strategy as per Appendix A.

Housing Revenue Account (HRA)

21. The current projected capital programme for the Housing Revenue Account is shown below in Table 4.

Table 4 – Approved Capital Programme (HRA)

Service Area (HRA)	2023/24 (£000)	2024/25 (£000)	2025/26 (£000)	2026/27 (£000)	2027/28 (£000)	Total (£000)
New Build	36,708	28,945	27,857	25,541	21,086	140,137
Housing Improvements	56,129	30,000	30,000	30,000	30,000	176,129
Total	92,837	58,945	57,857	55,541	51,086	316,266

22. As shown in Table 4, in the period 2023/24 to 2027/28, total approved capital expenditure is expected to be in the region of £316m, and it is currently proposed that this expenditure will be financed as follows:

Table 5 – Capital Financing (HRA)

Funding Source	2023/24 (£000)	2024/25 (£000)	2025/26 (£000)	2026/27 (£000)	2027/28 (£000)	Total (£000)
Grants	2,190	12,287	11,306	7,000	3,966	36,749
RTB (141) Receipts	6,000	5,658	5,551	7,541	6,120	30,870
MRR	17,490	18,369	18,369	18,369	18,369	90,966
Reserves	4,200	0	0	0	0	4,200
Revenue Contributions	5,875	0	0	0	0	5,875
Capital Receipts	0	4,000	4,000	4,000	4,000	16,000
Borrowing	57,082	18,631	18,631	18,631	18,631	131,606
Total	92,837	58,945	57,857	55,541	51,086	316,266

23. The major sources of financing for the HRA Capital Programme are prudential borrowing and the Major Repairs Reserve (MRR).

Future General Fund (Pipeline) Schemes

24. As per the General Fund Capital Strategy (Appendix G), a summary of proposed pipeline schemes is as follows:

Table 6 – Capital Programme (Pipeline Schemes)

Service Area (General Fund)	2023/24 (£000)	2024/25 (£000)	2025/26 (£000)	2026/27 (£000)	2027/28 (£000)	Total (£000)
Adult Social Care	0	563	0	0	0	563
Borough Economy	0	20,522	37,337	39,884	0	97,743
Finance	0	1,216	0	0	0	1,216
Children's Services	0	8,155	8,135	935	0	17,225
Housing	0	0	0	0	0	0
Law & Governance	0	1,625	0	0	0	1,625
Regeneration	0	2,998	4,732	0	0	7,730
Total	0	35,079	50,204	40,819	0	126,102

25. As shown in Table 6, in the period 2023/24 to 2027/28, total capital expenditure on pipeline schemes yet to be approved is expected to be in the region of £126m for the General Fund, and it is currently proposed that this expenditure will be financed as follows:

Table 7 – Capital Financing (Pipeline Schemes)

Funding Source	2023/24 (£000)	2024/25 (£000)	2025/26 (£000)	2026/27 (£000)	2027/28 (£000)	Total (£000)
Grants	0	25,896	42,183	32,963	0	101,042
Prudential Borrowing	0	9,183	8,021	7,856	0	25,060
Capital Receipts	0	0	0	0	0	0
Revenue Contributions	0	0	0	0	0	0
Total	0	35,079	50,204	40,819	0	126,102

26. As shown in Table 7, the major sources of financing for the pipeline schemes are Capital grants (80%) and prudential borrowing (20%). No other sources of funding are likely to be available to fund these schemes. A small proportion of grant funding for the pipeline schemes has already been secured, but the majority of external funding contributions required are prospective at this time and are subject to confirmation.
27. The resulting revenue impact of the borrowing forecast to be required is shown in Table 8 below. Taking a prudent approach, estimates assume that all borrowing would be external borrowing.

Table 8 – Revenue Impact of Prudential Borrowing Required to Fund Pipeline Schemes

Revenue Implications	2024/25 (£000)	2025/26 (£000)	2026/27 (£000)	2027/28 (£000)	Total Over 4 Years (£000)
Prudential Borrowing Required	9,183	8,021	7,856	0	25,060
Annual Revenue Impact (MRP and Interest Costs) of 2024/25 Prudential Borrowing	735	735	735	735	2,940
Annual Revenue Impact (MRP and Interest Costs) of 2025/26 Prudential Borrowing	0	606	606	606	1,818
Annual Revenue Impact (MRP and Interest Costs) of 2026/27 Prudential Borrowing	0	0	573	573	1,146
Total Annual Revenue Impact (MRP and Interest Costs) of Prudential Borrowing	735	1,341	1,914	1,914	5,904

28. The additional revenue budget required to fund the borrowing costs from 2024/25 is considered to be affordable, taking into consideration all other revenue budget pressures forecast, and the corresponding additional revenue budget required has been incorporated into the Medium Term Financial Strategy, as per Appendix A.

General Fund Total Programme

29. The existing programme, together with the pipeline schemes, gives a total programme value of £417m for the General Fund, which is scheduled in principle to be funded as follows:
- £333m is to be funded from Capital Grants (80%)
 - £74m from Borrowing (18%)
 - £6m from Capital Receipts (1%)
 - £4m from Revenue Contributions (1%)

Affordability of Borrowing

30. The revenue costs associated with the prudential borrowing required to fund the General Fund Capital Programme represented as a percentage of the Council's net revenue budget are as follows:
- 2023/24 – 4.7%
 - 2024/25 – 6.0%
 - 2025/26 – 6.3%
 - 2026/27 – 5.6%
 - 2027/28 – 5.7%
31. These percentages are well within expected tolerances and provide further assurance that the prudential borrowing required to fund the programme is at an appropriate level.

Next Steps

32. The Council's Treasury Management Strategy sets out medium and long term cash flow planning to ensure that the Council can meet its capital expenditure plans.

Investment Strategy 2024/25

Introduction

1. Sandwell Metropolitan Borough Council's Investment Strategy sits alongside the Capital Strategy and the Capital Financing Strategy and considers the non-treasury investments (industrial units and various commercial premises) that the Council holds in addition to cash investments which are discussed as part of the Treasury Management Strategy.
2. In general, non-treasury investments are held (a) to enhance and facilitate regeneration policy initiatives and (b) where this is so to ensure assets are held on a VFM basis such that suitable inflow of commercial rentals are received for the letting of such premises.

Context and Background

3. In October 2019, HM Treasury increased Public Works Loan Board (PWLB) rates by 1% on the back of concerns that councils were borrowing from the PWLB in order to invest in commercial investments (retail, offices, industrial parks, land etc) purely for a yield on that investment. This does not form part of this Council's operations in the past nor looking forward.
4. The 1% increase was reversed in November 2020 following the end of a consultation, and implemented new restrictions on borrowing to ensure that councils are not acquiring assets (land or buildings) primarily for yield. The Council should not have any proposals to invest primarily for yield in its Capital Programme as this would impair access to flows of capital funding from PWLB.
5. There are no proposals within the Capital Programme for acquiring new assets for yield and this is in line with relevant guidance.
6. The portfolio of investment assets was last valued at approximately £77m (source: Draft Statement of Accounts 2021/22) and for the period 2019/20 to 2021/22 has generated an average gross revenue yield of 4.6% and average net revenue yield of 3.9% per annum.

Equity Investments

7. The Council holds an equity investment in Birmingham Airport; this is a historic and long term investment undertaken with the 7 West Midlands District Councils to oversee the development of Birmingham Airport which is a major regional asset for the West Midlands conurbation. Accordingly, this investment is held as a long term policy initiative the driver of which is regenerative in character.

8. Sandwell Metropolitan Borough Council own 5.6% of the total Ordinary share allocation with a nominal value of 1 penny per share; this equates to a nominal value of £182,000 (i.e. the initial cost of investment). Sandwell MBC, along with the other councils in the West Midlands holds 49% of the issued Ordinary share capital for the Airport.
9. The Council also holds 11.5% of the preference shares issued to the councils at a nominal value 1 pence per share. This equates to £1.766m for Sandwell MBC.
10. The total nominal value of the share holdings in Birmingham Airport are approximately £1.95m and represents the amount of expenditure the Council incurred in purchasing this equity investment.
11. The Council is required to hold the shares at Fair Value (i.e. open market valuation basis) and independent experts are appointed through Solihull Metropolitan Borough Council to conduct an annual valuation on behalf of all the councils investing in Birmingham Airport.
12. As at the end of 2019/20 the fair value of these shares equated to £17.32m which, although significantly more than the original cash cost to the Council, was a large decrease in value from the previous year's estimate of £28.41m. This reflected the impact of the Covid-19 pandemic and the restrictions on air travel on share prices in UK airports. During 2020/21 and 2021/22 the valuation remained stable as the economy began the slow recovery post pandemic. However, as air travel restrictions were fully lifted and there has been a general return to air travel (275% increase in 2022 compared to 2021), the last formal valuation as at March 2023 has seen the fair value of Sandwell's holdings increase to £32.55m.
13. The valuation is an estimate taking into consideration market conditions and the financial status of Birmingham Airport and is required for financial reporting in accordance with financial reporting standards and is not intended to identify the amount that might be realised from a disposal of shares.

Strategy

14. In the future, the Council is clear that it will not be seeking to invest in properties for yield but will only do so where the major driver is to achieve regeneration goals and where the ownership of additional commercial assets is a by-product of such endeavour. This strategy will ensure that the Council can maintain access to PWLB borrowing in future to support capital investment across the whole Council asset base, including investment in the Housing Revenue Account.
15. As with infrastructure assets (which fall outside of this Investment Strategy) the Council will undertake a periodic and cyclical review to ensure that the policy drivers which led to the original acquisition are still current and that the commercial returns represent VFM for the Council.

Treasury Management Strategy Statement, Policy and Minimum Revenue Provision Policy
2024/25

Introduction

1. This Treasury Management Strategy Statement provides a comprehensive view of the Council's treasury position and its projected Treasury and Prudential Indicators having taken into consideration the proposed capital programmes for both the General Fund and the Housing Revenue Account.
2. The statutory indicators and limits are explained and included throughout this document and are summarised at Annex 6.
3. Annexes included within this Strategy:

Annex 1	Glossary
Annex 2	Economic Background
Annex 3	Credit and Counterparty Risk Management
Annex 4	Approved Countries for Investment
Annex 5	Treasury Management Role of the Section 151 Officer
Annex 6	Summary of Treasury and Prudential Indicators

Recommendations

4. Cabinet are requested to approve the Treasury Strategy Statement for onward submission to Full Council for adoption including:
 - i) The Borrowing and Investment Strategy for 2024/25
 - ii) The Minimum Revenue Provision Policy Statement for 2024/25
 - iii) The Treasury and Prudential Indicators for 2024/25 to 2026/27 summarised at Annex 6
 - iv) Expected new net borrowing of £40.4m in 2024/25

Background

5. The Council is required to operate a balanced budget, which broadly means that cash raised during the year will meet cash expenditure. Part of the Treasury Management operation is to ensure that this cash flow is adequately planned, with cash being available when it is needed. Surplus monies are invested in low risk counterparties or instruments commensurate with the Council's low risk appetite, prioritising adequate liquidity and security of capital funds before considering investment return.
6. The second main function of the Treasury Management service is the funding of the Council's capital programme. These capital plans provide a guide to the borrowing need of the Council, essentially the longer-term cash flow planning, to ensure that the Council can meet its capital spending obligations. This management of longer-term cash may involve arranging long or short-term loans or using longer-term cash flow surpluses. On occasion, when it is prudent and economic, any debt previously drawn may be restructured to meet Council risk or value for money objectives.

7. The contribution the Treasury Management function makes to the Council is of critical importance, as the balance of debt and investment operations ensure liquidity or the ability to meet spending commitments as they fall due, either on day-to-day revenue or for larger capital projects. The treasury operations will see a balance of the interest costs of debt and the investment income arising from cash deposits affecting the available budget. Since cash balances generally result from reserves and balances, it is paramount to ensure adequate security of the sums invested, as a loss of principal will in effect result in a loss to the General Fund Balance.
8. CIPFA defines Treasury Management as:

“The management of the local authority’s borrowing, investments and cash flows, its banking, money market and capital market transactions; the effective control of the risks associated with those activities; and the pursuit of optimum performance consistent with those risks.”

Reporting Requirements

Capital Strategy

9. The CIPFA 2021 Prudential and Treasury Management Codes require all local authorities to prepare a capital strategy report which will provide the following:
 - i) a high-level long-term overview of how capital expenditure, capital financing and Treasury Management activity contribute to the provision of services
 - ii) an overview of how the associated risk is managed
 - iii) the implications for future financial sustainability
10. The aim of the capital strategy is to ensure that all elected members fully understand the overall long-term policy objectives and resulting capital strategy requirements, governance procedures and risk appetite.
11. The capital strategy is included as a separate document within the budget report.

Treasury Management Reporting

12. Full council is required to receive and approve, as a minimum, three main treasury reports each year, which incorporate a variety of policies, estimates and actuals:
 - i). Prudential and Treasury Indicators and Treasury Strategy (this report) – The first, and most important report is forward looking and covers:
 - a. The capital plans (including prudential indicators)
 - b. A minimum revenue provision (MRP) policy (how residual capital expenditure is charged to revenue over time)
 - c. The Treasury Management Strategy (how the investments and borrowings are to be organised), including treasury indicators
 - d. An Annual Investment Strategy (the parameters on how investments are to be managed).

- ii). A Mid-Year Treasury Management report – This is primarily a progress report and will update members on the capital position, amending prudential indicators as necessary, and whether any policies require revision.
- iii). An Annual Treasury report – This is a backward-looking review document and provides details of a selection of actual prudential and treasury indicators and actual treasury operations compared to the estimates within the strategy.

Treasury Management Strategy for 2024/25

13. The strategy for 2024/25 covers two main areas:

Capital Issues

- i). The capital expenditure plans and the associated prudential indicators;
- ii). The Minimum Revenue Provision (MRP) policy.

Treasury Management Issues

- i) The current treasury position;
- ii) Treasury indicators which will limit the treasury risk and activities of the council;
- iii) Prospects for interest rates;
- iv) The borrowing strategy;
- v) Policy on borrowing in advance of need;
- vi) Debt rescheduling;
- vii) The investment strategy;
- viii) Creditworthiness policy; and
- ix) Policy on use of external service providers.

14. These elements cover the requirements of the Local Government Act 2003, DLUHC Investment Guidance, DLUHC MRP Guidance, the CIPFA Prudential Code and the CIPFA Treasury Management Code.

Training

15. The CIPFA Treasury Management Code requires the responsible officer to ensure that Elected Members with responsibility for treasury management receive adequate training in Treasury Management. This especially applies to members responsible for scrutiny.
16. Furthermore, the Code states that they expect “all organisations to have a formal and comprehensive knowledge and skills or training policy for the effective acquisition and retention of Treasury Management knowledge and skills for those responsible for management, delivery, governance and decision making.
17. The scale and nature of this will depend on the size and complexity of the organisation’s Treasury Management needs. Organisations should consider how to assess whether Treasury Management staff and board/ council members have the required knowledge and skills to undertake their roles and whether they have been able to maintain those skills and keep them up to date.
18. As a minimum, authorities should carry out the following to monitor and review knowledge and skills:

- Record attendance at training and ensure action is taken where poor attendance is identified.
 - Prepare tailored learning plans for Treasury Management officers and board/council members.
 - Require Treasury Management officers and board/council members to undertake self-assessment against the required competencies (as set out in the schedule that may be adopted by the organisation).
 - Have regular communication with officers and board/council members, encouraging them to highlight training needs on an ongoing basis.”
19. It is anticipated that formal training will be provided to the cabinet during 2024/25 to ensure compliance with the Code’s requirements.
20. The training needs of Treasury Management officers are periodically reviewed with officers attending training sessions and economic/strategy updates throughout the year as and when they are provided by the councils treasury consultants.
21. A formal record of the training received by officers central to the Treasury function and members will be maintained by the Head of Technical Finance, Capital and Strategy.

Treasury Management Advisors

22. The council uses Link Group, Treasury Solutions as its external Treasury Management advisors. The council understands that responsibility for Treasury Management decisions remains with the organisation at all times and will ensure that undue reliance is not placed upon the services of our external service providers. All decisions will be undertaken with regards to all available information, including, but not solely, our treasury advisers.
23. The Council also recognises that there is value in employing external providers of Treasury Management services in order to acquire access to specialist skills and resources. The council will ensure that the terms of their appointment and the methods by which their value will be assessed are properly agreed and documented and subjected to regular review.

The Capital Prudential Indicators 2024/25 – 2026/27

24. The council’s capital expenditure plans are the key driver of Treasury Management activity. The output of the capital expenditure plans is reflected in prudential indicators, which are designed to assist member’s overview and confirm capital expenditure plans.

Capital Expenditure and Financing

25. This prudential indicator is a summary of the Council's capital expenditure plans, both those agreed previously, and those forming part of this budget cycle. Members are being asked to approve the capital expenditure forecasts as part of the 2024/25 Budget framework:

Capital expenditure £m	2022/23 Actual	2023/24 Estimate	2024/25 Estimate	2025/26 Estimate	2026/27 Estimate
Non-HRA	65.681	75.289	144.476	103.553	67.253
HRA	55.043	92.837	58.945	57.857	55.541
Total Indicator	120.724	168.126	203.421	161.410	122.794

26. The table below summarises how these plans are being financed by capital or revenue resources. Any shortfall of resources results in a funding borrowing need.

Financing of capital expenditure £m	2022/23 Actual	2023/24 Estimate	2024/25 Estimate	2025/26 Estimate	2026/27 Estimate
Capital receipts	1.677	6.000	9.658	11.651	13.641
Capital grants and Contributions	45.105	51.355	131.699	99.743	61.302
Major Repairs Reserve	16.834	17.490	18.089	18.000	17.950
Revenue Contributions	6.010	10.222	3.560	-	-
Net financing need for the year	51.098	83.059	40.415	32.016	29.901
<i>Non-HRA amounts</i>	<i>19.265</i>	<i>25.977</i>	<i>21.504</i>	<i>13.016</i>	<i>10.851</i>
<i>HRA amounts</i>	<i>31.833</i>	<i>57.082</i>	<i>18.911</i>	<i>19.000</i>	<i>19.050</i>

27. Other long-term liabilities - The above financing need excludes other long-term liabilities, such as PFI and leasing arrangements that already include borrowing instruments.

The Council's Borrowing Need (the Capital Financing Requirement)

28. The second prudential indicator is the council's Capital Financing Requirement (CFR). The CFR is simply the total historic outstanding capital expenditure which has not yet been paid for from either revenue or capital resources. It is essentially a measure of the council's indebtedness and so its underlying borrowing need. Any unfinanced capital expenditure as shown above will increase the CFR.
29. The CFR does not increase indefinitely, as the minimum revenue provision (MRP) is a statutory annual revenue charge which broadly reduces the borrowing need in line with each asset's life and so charges the General Fund budget with a notional amount which represents the economic consumption of capital assets as they are used.
30. The CFR includes any other long-term liabilities such as PFI schemes and finance leases. Whilst these increase the CFR, and therefore the council's borrowing requirement, these types of scheme include a borrowing facility and so the council is not required to separately borrow for these schemes. The council currently has

£65.477m of such schemes within the CFR as at 31 March 2023 and is forecast to reduce to £61.569m by 31 March 2024.

31. The council is asked to approve the CFR projections below:

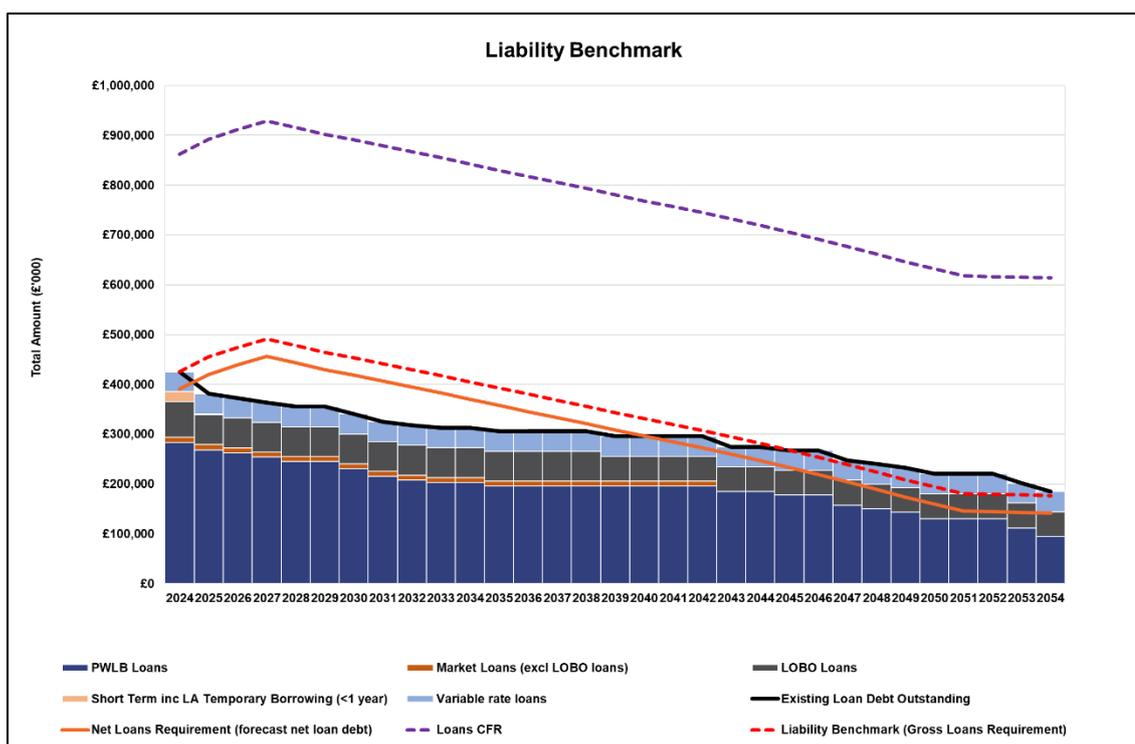
£m	2022/23 Actual	2023/24 Estimate	2024/25 Estimate	2025/26 Estimate	2026/27 Estimate
Capital Financing Requirement					
Non-HRA	334.348	350.655	357.949	355.941	350.686
Housing	517.908	573.601	591.089	608.465	623.985
Total CFR	852.256	924.256	949.038	964.406	974.671
Movement in CFR	41.457	72.000	24.782	15.368	10.265

Movement in CFR represented by					
Net financing need for the year	51.098	83.059	40.415	32.016	29.901
Less MRP/VRP	(6.593)	(7.151)	(11.477)	(12.211)	(12.881)
Other financing movements (i.e. PFI)	(3.048)	(3.908)	(4.156)	(4.437)	(6.755)
Movement in CFR	41.457	72.000	24.782	15.368	10.265

The revenue implications of increases in the CFR due to the additional financing requirement are included in the budget proposals for General Fund and Housing Revenue Account.

Liability Benchmark

32. The council is required to estimate and measure the Liability Benchmark for the forthcoming financial year and the following two financial years, as a minimum.
33. There are four components to the Liability Benchmark: -
1. Existing loan debt outstanding: the council's existing loans that are expected to still be outstanding in future years.
 2. Loans CFR: this is calculated in accordance with the loans CFR definition in the Prudential Code and projected into the future based on approved prudential borrowing and planned MRP.
 3. Net loans requirement: this will show the Authority's gross loan debt less Treasury Management investments at the last financial year-end, projected into the future and based on its approved prudential borrowing, planned MRP and any other major cash flows forecast.
 4. Liability benchmark (or gross loans requirement): this equals net loans requirement plus short-term liquidity allowance.



Core funds and expected investment balances

34. Whilst not a formal Treasury or Prudential Indicator, it is prudent to be mindful of the cash resources available to the Council for investment purposes. This ensures that there are sufficient resources to meet expenditure needs and also to manage the Council's under-borrowing position and debt refinancing risk. The application of resources (capital receipts, reserves etc.) to either finance capital expenditure or other budget decisions to support the revenue budget will have an ongoing impact on investments unless resources are supplemented each year from new sources (asset sales etc.). Detailed below are estimates of the year-end balances for each resource and anticipated day-to-day cash flow balances.

Year End Resources £m	2023/24 Estimate	2024/25 Estimate	2025/26 Estimate	2026/27 Estimate
Fund balances / reserves	243.072	243.072	228.072	218.072
Capital receipts	16.000	14.000	12.000	10.000
Grants unapplied	46.000	44.000	43.000	42.000
Provisions	17.000	17.000	18.000	18.000
Other	-	-	-	-
Total core funds	322.072	318.072	301.072	288.072
Working capital*	21.748	14.271	19.060	19.179
Under/over borrowing	(308.820)	(297.343)	(285.132)	(272.251)
Expected investments	35.000	35.000	35.000	35.000

* Working capital balances shown are estimated year-end; these may be lower or higher mid-year

Minimum Revenue Provision (MRP) Policy Statement

35. Regulation 27 of the Local Authorities (Capital Finance and Accounting) (England) Regulations 2003 ('the 2003 Regulations') requires local authorities to 'charge to a revenue account a minimum revenue provision (MRP) for that year'. The minimum revenue provision is an annual amount set aside from the General Fund to meet the cost of capital expenditure that has not been financed from available resources, namely: grants, developer contributions (e.g. s.106 and community infrastructure levy) revenue contributions, earmarked reserves or capital receipts.
36. MRP is sometimes referred to as the mechanism for setting aside monies to repay external borrowing. In fact, the requirement for MRP set aside applies even if the capital expenditure is being financed from the Council's own cash resources and no new external borrowing or other credit arrangement has been entered into.
37. Regulation 28 of the 2003 Regulations requires full Council to approve a Minimum Revenue Provision (MRP) Statement setting out the policy for making MRP and the amount of MRP to be calculated which the Council considers to be prudent. This statement is designed to meet that requirement.
38. In setting a prudent level of MRP local authorities must "have regard" to guidance issued from time to time by the Secretary of State for Housing, Communities and Local Government. The latest version of this guidance (version four) was issued by Ministry of Housing, Communities and Local Government (as it then was) in February 2018.
39. In setting a level which the Council considers to be prudent, the Guidance states that the broad aim is to ensure that debt is repaid over a period reasonably commensurate with that over which the capital expenditure provides benefits to the Council.
40. The Guidance sets out four "possible" options for calculating MRP, as set out below,

<u>Option</u>	<u>Calculation Method</u>	<u>Applies to</u>
1: Regulatory Method	Formulae set out in 2003 Regulations (later revoked)	Expenditure incurred before 1 April 2008
2: CFR Method	4% of Capital Financing Requirement	Expenditure incurred before 1 April 2008
3: Asset Life Method	Amortises MRP over the expected lift of the asset	Expenditure incurred after 1 April 2008
4: Depreciation Method	Charge MRP on the same basis as depreciation	Expenditure incurred after 1 April 2008

41. Two main variants of Option 3 are set out in the 2018 Guidance: (i) the equal instalment method and (ii) the annuity method. The annuity method weights the MRP charge towards the later part of the asset's expected useful life and is increasingly becoming the most common MRP option for local authorities.
42. The 2018 Guidance also includes specific recommendations for setting MRP in respect of finance leases, investment properties and revenue expenditure which is statutorily defines

as capital expenditure under the 2003 Regulations (also referred to as revenue expenditure funded by capital under statute or REFCUS). Examples of REFCUS include capitalised redundancy costs, loans or grants to third parties for capital purposes, and the purchase of shares in limited companies.

43. Other approaches are not ruled out however they must meet the statutory duty to make prudent MRP provision each financial year.
44. Looking forward, DLUHC is consulting on changes to the current guidance and statutory requirement for MRP. To date however no definitive announcement has been made. Members will be kept abreast of these changes, and any implications for the Council locally, as and when they take place.

Minimum Revenue Provision (MRP) Policy Statement for 2024/25

45. Having regard to the current 2018 Guidance on MRP issued by DLUHC and the “options” outlined in that Guidance (the MRP Guidance), the Council is recommended to approve the following MRP Statement to take effect from 1 April 2024, on the basis that this represents “a prudent provision” in line with Regulation 28.

<u>MRP Stream</u>	<u>Policy</u>	<u>Explanation</u>
Capital Expenditure incurred before 1 st April 2008	MRP will be calculated on the remaining un-financed balance at 1 April 2024 using an amortisation basis over 25 years from 2024/25 through to 2048/49 inclusive. (25 years remaining) The discount rate to be applied will be the 25 year PWLB annuity rate as at 1 April 2024.	Utilising an amortisation basis for MRP ensures that the full balance is repaid in 25 years whereas Options 1 and 2 never repay the debt as they both work on a reducing balance method. This is a deviation from Options 1 and 2 of the guidance.
All General Fund operational capital expenditure after 1 st April 2008	MRP will be calculated on an amortised basis using the expected asset lives of the assets (Option 3 asset life), subject to a maximum useful asset life of 50 years. The balance for the purpose of the MRP calculation will be remaining un-financed balance as at 1 April 2024 and amortised over the remaining life of the asset. The discount rate to be applied will be the PWLB annuity rate applicable on 1 April in the year of expenditure.	The use of the annuity method complies with Option 3 as set out in para 35(b) of the MRP Guidance. The MRP Guidance does not suggest with discount rate(s) to use. By specifying the PWLB new loan annuity rate at 1 April of year of expenditure provides a clearly evidenced trail to the discount rate to be used.

<u>MRP Stream</u>	<u>Policy</u>	<u>Explanation</u>
Expenditure capitalised by virtue of a capitalisation direction under section 16(2)(b) of the Local Government Act 2003	<p>MRP on any expenditure capitalised by way of a direction will be charged over 20 years using the asset-life method annuity approach.</p> <p>The balance for the purpose of the MRP calculation will be remaining un-financed balance as at 1 April 2024 and amortised over the remaining balance of the 20 year period.</p> <p>The discount rate to be applied will be the PWLB annuity rate applicable on 1 April in the year of expenditure.</p>	<p>The 20 year life is the period specified in para 47 of the MRP Guidance.</p> <p>The use of the annuity method complies with Option 3 as set out in para 35(b) of the MRP Guidance.</p>
MRP for service concession contracts	The amount of MRP charge will be equal to the amount by which the balance sheet liability is written down by the unitary charge (i.e. the principal element of the unitary charge)	This complies with para 43 of the MRP Guidance.
Loans to third parties	<p>MRP will be calculated on an annuity basis over the expected useful life for which the loan is to be used and adjusted by any loan principal repayments by the third party. Any residual balance will be charged to the General Fund Revenue Account, subject to the amount not being less than nil (i.e. a credit to the revenue account).</p> <p>The discount rate to be applied will be the PWLB annuity rate applicable on 1 April in the year the loan was issued.</p>	<p>This approach complies with Option 3 of the MRP Guidance and the useful life is that set out in para 47 of the MRP Guidance.</p> <p>At the time of writing the application of loan repayments from the third party can be applied to reduce the CFR and therefore the outstanding unfinanced capital expenditure which is used for MRP calculations but is subject to review as part of the consultation and therefore has potential to be changed.</p>

Asset Lives used for MRP calculations will be determined by the Council's capital team (using RICS registered valuers where appropriate) and will be consistent with the depreciation policies set out in the Council's annual Statement of Accounts. If no life can

be reasonably attributed to an asset, such as freehold land, the estimated useful life will be taken to be a maximum of 50 years. This complies with para 42 of the MRP Guidance.

MRP commencement – MRP should normally begin in the financial year following the one in which the expenditure was incurred. However, in accordance with the statutory MRP Guidance, commencement of MRP may be deferred until the financial year following the one in which the asset becomes operational. This approach complies with para 41 of the MRP Guidance.

The above MRP Policy statement is considered to represent a prudent charge to the General Fund for the provision of repayment of unfinanced capital expenditure and will ensure that all unfinanced capital expenditure is funded through the MRP charge in line with the life expectancies of the assets underpinning the CFR balance.

There is no requirement on the HRA to make an MRP charge, but there is a requirement for a charge to be made for depreciation.

West Midlands Combined Authority: Collective Investment Fund

46. The agreed Combined Authority Devolution Deal proposes the establishment of a Collective Investment Fund to support investment in the region. It is possible that some of this investment may be delivered by individual districts and funded from prudential borrowing.
47. MRP on investments in Equities will be made on an annuity profile over 20 years, as recommended by Government guidance.

Borrowing

48. The capital expenditure plans set out in Section 2 provide details of the service activity of the council. The Treasury Management function ensures that the Council's cash is organised in accordance with the relevant professional codes, so that sufficient cash is available to meet this service activity and the council's capital strategy. This will involve both the organisation of the cash flow and, where capital plans require, the organisation of appropriate borrowing facilities. The strategy covers the relevant treasury / prudential indicators, the current and projected debt positions and the annual investment strategy.

Portfolio Position at 31 December 2023

49. The overall Treasury Management portfolio as at 31 March 2023 and for the position as 31 December 2023 are shown below for both borrowing and investments:

Treasury Portfolio	31 March 2023		31 December 2023	
	Balance £m	Interest Rate	Balance £m	Interest Rate
Treasury Investments				
Specified Investments:				
Bank/ Building Society (Fixed Rate)	10.000	4.34%	5.000	5.62%
Bank/ Building Society (Variable Rate)	0.620	1.00%	15.671	3.25%
Money Market Funds (Variable Rate)	19.834	4.16%	70.502	5.34%
Total Specified	30.454	4.16%	91.173	5.00%
Total Investments	30.454	4.16%	91.173	5.00%
Treasury External Borrowings				
Other Local Authorities	41.498	3.02%	16.498	5.37%
PWLB	295.482	5.07%	290.904	5.02%
LOBO	82.000	4.08%	72.000	4.01%
Market	10.000	4.50%	15.000	4.62%
Temporary Loans	39.933	3.16%	41.306	4.79%
Interest Free	1.895	0.00%	1.895	0.00%
Total External Debt	470.808	4.52%	437.603	4.81%
Net Debt Position	440.354		346.430	

Treasury External Borrowings (Non HRA / HRA apportionment)	31 March 2023		31 December 2023	
	Balance £m	Interest Rate	Balance £m	Interest Rate
Non-HRA	143.006	3.65%	122.752	4.65%
HRA	327.802	4.91%	314.851	4.87%
Total External Debt	470.808	4.52%	437.603	4.81%

50. The council's forward projections for borrowing are summarised below. The table shows the actual external debt, against the underlying capital borrowing need, (the Capital Financing Requirement – CFR), highlighting any over or under borrowing.

£m	2022/23 Actual	2023/24 Estimate	2024/25 Estimate	2025/26 Estimate	2026/27 Estimate
External Debt					
Debt at 1 April	475.588	470.808	553.867	594.282	626.298
Expected change in Debt	(4.780)	83.059	40.415	32.016	29.901
Other long-term liabilities (OLTL) at 1 April - PFI	68.525	65.477	61.569	57.413	52.976
Expected change in OLTL	(3.048)	(3.908)	(4.156)	(4.437)	(6.755)
Actual gross debt at 31 March	536.285	615.436	651.695	679.274	702.420
The Capital Financing Requirement	852.256	924.256	949.038	964.406	974.671
Over/ (Under) Borrowing	(315.971)	(308.820)	(297.343)	(285.132)	(272.251)

51. Within the range of prudential indicators, there are several key indicators to ensure that the Council operates its activities within well-defined limits. One of these is that the Council needs to ensure that its gross debt, does not, except in the short term, exceed the total of the CFR in the preceding year plus the estimates of any additional CFR for 2024/25 and the following two financial years. This allows some flexibility for limited early borrowing for future years but ensures that borrowing is not undertaken for revenue purposes or speculative purposes.
52. The Director of Finance (Section 151 Officer) confirms that the Council complied with this prudential indicator in the current year and does not envisage difficulties for the future. This view considers current commitments, existing plans, and the proposals in this budget report. For example, actual gross debt at 31st March 2025 (£651.7m) is expected to be less than both the CFR for the previous year (£924.3m) and the CFR at 31st March 2027 (£974.7m).

Treasury Indicators: Limits to Borrowing Activity

The Operational Boundary

53. The Operational Boundary is the limit beyond which external debt would not normally be expected to exceed. In most cases, this would be a similar figure to the CFR, but may be lower or higher depending on the levels of actual debt and the ability to fund under-borrowing by other cash resources.

Operational Boundary £m	2023/24 Estimate	2024/25 Estimate	2025/26 Estimate	2026/27 Estimate
Debt	553.867	594.282	626.298	656.199
Other long-term liabilities (PFI)	65.477	61.569	57.413	52.976
Total	619.344	655.851	683.711	709.175

The Authorised Limit

54. The Authorised Limit for external debt is a key prudential indicator, which represents control over the maximum level of debt. This represents a legal limit beyond which external debt is prohibited and this limit needs to be set or revised by the full council. It reflects the level of external debt which, while not desired, could be afforded in the short term, but is not sustainable in the longer term.
55. This is the statutory limit determined under section 3 (1) of the Local Government Act 2003. The Government retains an option to control either the total of all councils' plans, or those of a specific council, although this power has not yet been exercised.
56. The council is recommended to approve the following Authorised Limit:

Authorised Limit £m	2023/24 Estimate	2024/25 Estimate	2025/26 Estimate	2026/27 Estimate
Debt	901.718	931.842	952.343	967.780
Other long-term liabilities (PFI)	85.477	81.569	77.413	72.976
Total	987.195	1,013.411	1,029.756	1,040.756

Prospects for Interest Rates

57. The Council has appointed Link Group as its treasury advisor and part of their service is to assist the Authority to formulate a view on interest rates. Link provided the following forecasts on 07 November 2023. These are forecasts for Bank Rate, average earnings and PWLB certainty rates, gilt yields plus 80 basis points (0.80%)

Link Group Interest Rate View		07.11.23											
	Dec-23	Mar-24	Jun-24	Sep-24	Dec-24	Mar-25	Jun-25	Sep-25	Dec-25	Mar-26	Jun-26	Sep-26	Dec-26
BANK RATE	5.25	5.25	5.25	5.00	4.50	4.00	3.50	3.25	3.00	3.00	3.00	3.00	3.00
3 month ave earnings	5.30	5.30	5.30	5.00	4.50	4.00	3.50	3.30	3.00	3.00	3.00	3.00	3.00
6 month ave earnings	5.60	5.50	5.40	5.10	4.60	4.10	3.60	3.40	3.10	3.10	3.10	3.10	3.10
12 month ave earnings	5.80	5.70	5.50	5.20	4.70	4.20	3.70	3.50	3.30	3.30	3.30	3.30	3.30
5 yr PWLB	5.00	4.90	4.80	4.70	4.40	4.20	4.00	3.80	3.70	3.60	3.50	3.50	3.50
10 yr PWLB	5.10	5.00	4.80	4.70	4.40	4.20	4.00	3.80	3.70	3.70	3.60	3.60	3.50
25 yr PWLB	5.50	5.30	5.10	4.90	4.70	4.50	4.30	4.20	4.10	4.10	4.00	4.00	4.00
50 yr PWLB	5.30	5.10	4.90	4.70	4.50	4.30	4.10	4.00	3.90	3.90	3.80	3.80	3.80

Additional notes by Link on this forecast table: --

58. Our central forecast for interest rates was previously updated on 25 September and reflected a view that the MPC would be keen to further demonstrate its anti-inflation credentials by keeping Bank Rate at 5.25% until at least H2 2024. We expect rate cuts to start when both the CPI inflation and wage/employment data are supportive of such a move, and that there is a likelihood of the overall economy enduring at least a mild recession over the coming months, although most recent GDP releases have surprised with their on-going robustness.
59. Naturally, timing on this matter will remain one of fine judgment: cut too soon, and inflationary pressures may well build up further; cut too late and any downturn or recession may be prolonged.
60. In the upcoming months, our forecasts will be guided not only by economic data releases and clarifications from the MPC over its monetary policies and the Government over its fiscal policies, but also international factors such as policy development in the US and Europe, the provision of fresh support packages to support the faltering recovery in China as well as the on-going conflict between Russia and Ukraine, and Gaza and Israel.
61. On the positive side, consumers are still anticipated to be sitting on some excess savings left over from the pandemic, which could cushion some of the impact of the above challenges and may be the reason why the economy is performing somewhat better at this stage of the economic cycle than may have been expected. However, as noted previously, most of those excess savings are held by more affluent households whereas lower income families already spend nearly all their income on essentials such as food, energy and rent/mortgage payments.

PWLB Rates

62. Gilt yield curve movements have broadened. The short part of the curve has not moved far but the longer-end continues to reflect inflation concerns. At the time of writing there is 60 basis points difference between the 5 and 50 year parts of the curve.

The balance of risks to the UK economy

63. The overall balance of risks to economic growth in the UK is to the downside mostly due to:

- i) Labour and supply shortages depressing economic activity
- ii) Perception that the Bank of England has increased Bank Rate too fast and too far which would subsequently bring about a deeper and longer UK recession
- iii) UK/ EU trade arrangements having a major impact on trade flows due to complications or lack of co-operation in fixing and remaining significant issues.

64. However, the possible upside risks to current forecasts could be:

- i) A view that the Bank of England increases have been too timid and inflationary pressures remain for a longer period.
- ii) A weakening of the pound due to a lack of confidence in the UK Governments fiscal policies.

Borrowing and Investment Advice

65. The long-term (beyond 10 years) forecast for Bank Rate has increased from 2.75% to 3% and reflects Capital Economics' research that suggests AI and general improvements in productivity will be supportive of a higher neutral interest rate. As all PWLB certainty rates are currently significantly above this level, borrowing strategies will need to be reviewed in that context. Overall, better value can generally be obtained at the shorter end of the curve and short-dated fixed LA to LA monies should be considered. Temporary borrowing rates will remain elevated for some time to come but may prove the best option whilst the market continues to wait for inflation, and therein gilt yields, to drop back later in 2024. Target borrowing rates are set two years forward (as rates are expected to fall back) and the current PWLB (certainty) borrowing rates are set out below:

PWLB debt	Current borrowing rate as at 6 Nov 23 p.m.	Target borrowing rate (from Q3 2025)	Target borrowing rate previous (end of Q3 2025)
5 years	5.02%	3.80%	3.90%
10 years	5.15%	3.80%	3.80%
25 years	5.61%	4.20%	4.10%
50 years	5.38%	4.00%	3.90%

66. The suggested budgeted earnings rates for investments up to about three months' duration in each financial year are rounded to the nearest 10bps and set out below. You will note that investment earnings have been revised somewhat higher for all years from 2025/26 as Bank Rate remains higher for longer.

Average earnings in each year	Now	Previously
2023/24 (residual)	5.30%	5.30%
2024/25	4.70%	4.70%
2025/26	3.20%	3.00%
2026/27	3.00%	2.80%
2027/28	3.25%	3.05%
Years 6 to 10	3.25%	3.05%
Years 10+	3.25%	3.05%

Borrowing Strategy

67. The Council is currently maintaining an under-borrowed position. This means that the capital borrowing need, (the Capital Financing Requirement), has not been fully funded with loan debt as cash supporting the Council's reserves, balances and cash flow has been used as a temporary measure. This strategy is prudent as medium and longer dated borrowing rates are expected to fall from their current levels once prevailing inflation concerns are addressed by tighter near-term monetary policy
68. Against this background and the risks within the economic forecast, caution will be adopted with the 2024/25 treasury operations. The Director of Finance (Section 151 Officer) will monitor interest rates in financial markets and adopt a pragmatic approach to changing circumstances:
- i) If it was felt that there was a significant risk of a sharp FALL in borrowing rates, then borrowing will be postponed.
 - ii) If it was felt that there was a significant risk of a much sharper RISE in borrowing rates than that currently forecast, fixed rate funding will be drawn whilst interest rates are lower than they are projected to be in the next few years
69. Any decisions will be reported to the appropriate decision making body at the next available opportunity.
70. Despite the above, it is highly likely that there will be a requirement to take loan debt during 2024/25 to cover capital financing needs and cash flow requirements. Therefore the strategy in this instance would be to acquire short dated borrowing due to the borrowing rates expected to be temporarily elevated in the short term. As borrowing rates decrease, and as these loans mature, they would be replaced with longer dated debt at more affordable levels.

Policy on Borrowing In Advance of Need

71. The council will not borrow more than or in advance of its needs purely in order to profit from the investment of the extra sums borrowed. Levels of short-term cash based investments are generally low and expected to remain so during 2024/25. Any decision to borrow in advance will be within forward approved Capital Finance Requirement estimates and will be considered carefully to ensure that value for money can be demonstrated and that the council can ensure the security of such funds.
72. Borrowing in advance will be made within the constraints that it will be limited to no more than 20% of the expected increase in borrowing need (CFR) over a three-year planning period.
73. Risks associated with any borrowing in advance activity will be subject to prior appraisal and subsequent reporting through the mid-year or annual reporting mechanism.

Debt Rescheduling

74. Rescheduling of current borrowing in our debt portfolio is unlikely to occur as there is still a large difference between premature redemption rates and new borrowing rates.
75. If rescheduling was done, it will be reported to the council at the earliest meeting following its action.

New Financial Institutions (as a source of borrowing or types of borrowing)

76. Currently the PWLB Certainty Rate is set at gilts + 80 basis points for both HRA and non-HRA borrowing however, consideration may still need to be given to sourcing funding from the following sources for the following reasons:
 - i) Local authorities (primarily shorter dated maturities out to 3 years or so – still cheaper than the certainty rate).
 - ii) Financial institutions (primarily insurance companies and pension funds but also some banks, out of forward dates where the objective is to avoid “cost of carry” or to achieve refinancing certainty over the next few years)
77. Our advisors will keep us informed as to the relative merits of each of these alternative funding sources.

Annual Investment Strategy

Investment policy – management of risk

78. The Department of Levelling Up, Housing and Communities and CIPFA have extended the meaning of ‘investments’ to include both financial and non-financial investments. This report deals solely with treasury (financial) investments, (as managed by the Treasury Management team). Non-financial investments, essentially the purchase of income yielding assets, are covered in the Investment Strategy, (a separate report).
79. The council’s investment policy has regard to the following: -
 - i) DLUHC’s Guidance on Local Government Investments (“the Guidance”)

- ii) CIPFA Treasury Management in Public Services Code of Practice and Cross Sectoral Guidance Notes 2021 (“the Code”)
 - iii) CIPFA Treasury Management Guidance Notes 2021
80. The Council’s investment priorities will be security first, portfolio liquidity second and then yield (return). The council will aim to achieve the optimum return (yield) on its investments commensurate with proper levels of security and liquidity and with the council’s risk appetite.
81. In the current economic climate, it is considered appropriate to maintain a degree of liquidity to cover cash flow needs but to also consider “laddering” investments for periods up to 12 months with high credit rated financial institutions, whilst investment rates remain elevated, as well as wider range fund options.
82. The above guidance from the DLUHC and CIPFA place a high priority on the management of risk. This council has adopted a prudent approach to managing risk and defines its risk appetite by the following means: -
- i). Minimum acceptable credit criteria are applied to generate a list of highly creditworthy counterparties. This also enables diversification and thus avoidance of concentration risk. The key ratings used to monitor counterparties are the short term and long-term ratings.
 - ii). Other information: ratings will not be the sole determinant of the quality of an institution; it is important to continually assess and monitor the financial sector on both a micro and macro basis and in relation to the economic and political environments in which institutions operate. The assessment will also take account of information that reflects the opinion of the markets. To achieve this consideration the council will engage with its advisors to maintain a monitor on market pricing such as “credit default swaps” and overlay that information on top of the credit ratings.
 - iii). Other information sources used will include the financial press, share price and other such information pertaining to the banking sector in order to establish the most robust scrutiny process on the suitability of potential investment counterparties.
 - iv) This Council has defined the list of types of investment instruments that the Treasury Management team are authorised to use. There are two lists in Annex 3 under the categories of ‘specified’ and ‘non-specified’ investments.
 - Specified investments are those with a high level of credit quality and subject to a maturity limit of one year or have less than a year left to run to maturity, if originally they were classified as being non-specified investments solely due to the maturity period exceeding one year.
 - Non-specified investments are those with less high credit quality, may be for periods in excess of one year, and/or are more complex instruments which require greater consideration by members and officers before being authorised for use.
 - Non-specified investments limit. The council has determined that it will limit the maximum total exposure to non-specified investments as being 30% of the total investment portfolio.

- Lending limits, (amounts and maturity), for each counterparty will be set through applying the matrix table in paragraph 89.
- Transaction limits are set for each type of investment in paragraph 89.
- This council will set a limit for the amount of its investments which are invested for longer than 365 days, (see paragraph 102).
- Investments will only be placed with counterparties from countries with a specified minimum sovereign rating, (see paragraph 93).
- This council has engaged external advisors, (see paragraph 22), to provide expert advice on how to optimise an appropriate balance of security, liquidity and yield, given the risk appetite of this authority in the context of the expected level of cash balances and need for liquidity throughout the year.
- All investments will be denominated in sterling.
- As a result of the change in accounting standards under IFRS 9, this authority will consider the implications of investment instruments which could result in an adverse movement in the value of the amount invested and resultant charges at the end of the year to the General Fund. (In November 2018, the MHCLG, concluded a consultation for a temporary override to allow English local authorities time to adjust their portfolio of all pooled investments by announcing a statutory override to delay implementation of IFRS 9 for five years ending 31 March 2023 which has subsequently been extended for a further two years to 31 March 2025.
- If considering 'Property Funds' or other 'Diversified Income Funds' in the future, the Council may look to use externally appointed fund managers.

83. However, this Council will also pursue value for money in Treasury Management and will monitor the yield from investment income against appropriate benchmarks for investment performance, (see paragraph 104). Regular monitoring of investment performance will be carried out during the year.

Creditworthiness policy

84. This Council applies the creditworthiness service provided by the Link Group. This service employs a sophisticated modelling approach utilising credit ratings from the three main credit rating agencies - Fitch, Moody's and Standard & Poor's. The credit ratings of counterparties are supplemented with the following overlays: -

- i) "watches" and "outlooks" from credit rating agencies;
- ii) CDS spreads that may give early warning of changes in credit ratings;
- iii) sovereign ratings to select counterparties from only the most creditworthy countries.

85. This modelling approach combines credit ratings, and any assigned Watches and Outlooks, in a weighted scoring system which is then combined with an overlay of CDS spreads. The end-product of this is a series of colour coded bands which indicate the relative creditworthiness of counterparties. These colour codes are used by the Authority to determine the suggested duration for investments. The Authority will, therefore, use counterparties within the following durational bands:

Yellow	5 years*
Dark pink	5 years for Ultra-Short Dated Bond Funds with a credit score of 1.25
Light pink	5 years for Ultra-Short Dated Bond Funds with a credit score of 1.5
Purple	2 years
Blue	1 year (only applies to nationalised or semi nationalised UK Banks)
Orange	1 year
Red	6 months
Green	100 days
No colour	not to be used

86. The Link creditworthiness service uses a wider array of information other than just primary ratings. Furthermore, by using a risk weighted scoring system, it does not give undue preponderance to just one agency's ratings.
87. Typically, the minimum credit ratings criteria the council uses will be a short-term rating (Fitch or equivalents) of F1 and a long-term rating of A-. There may be occasions when the counterparty ratings from one rating agency are marginally lower than these ratings but may still be used. In these instances, consideration will be given to the whole range of ratings available, or other topical market information, to support their use.
88. All credit ratings will be monitored weekly as a minimum. However, the council is alerted to changes to ratings of all three agencies through its use of the Link creditworthiness service as and when they occur so adjustments to the counterparty list would be made at each event.
- if a downgrade results in the counterparty / investment scheme no longer meeting the council's minimum criteria, its further use as a new investment will be withdrawn immediately.
 - in addition to the use of credit ratings the council will be advised of information in movements in Credit Default Swap spreads against the iTraxx European Senior Financials benchmark and other market data on a daily basis via its Passport website, provided exclusively to it by Link. Extreme market movements may result in downgrade of an institution or removal from the council's lending list.
89. Sole reliance will not be placed on the use of this external service. In addition, this council will also use market data and market information, as well as information on any external support for banks to help support its decision-making process.

Y	Pi1	Pi2	P	B	O	R	G	N/C
1	1.25	1.5	2	3	4	5	6	7
Up to 5yrs	Up to 5yrs	Up to 5yrs	Up to 2yrs	Up to 1yr	Up to 1yr	Up to 6mths	Up to 100days	No Colour

	Colour (and long-term rating where applicable)	Institution Financial Limit	Time Limit
Banks/ Building Societies *	Yellow	£20m	5 yrs
Banks/ Building Societies	Purple	£20m	2 yrs
Banks/ Building Societies	Orange	£20m	1 yr
Banks – part nationalised	Blue	£20m	1 yr
Banks/ Building Societies	Red	£15m	6 mths
Banks/ Building Societies	Green	£10m	100 days
Banks/ Building Societies	No Colour	Not to be used	
Limit 3 category – Authority’s banker (where “No Colour”)	n/a	£5m	1 day
DMADF	UK sovereign rating	unlimited	6 months
Local authorities	n/a	£10m	5 yrs
Housing associations	Colour bands	£5m	As per colour band
	Fund rating**	Institution Financial Limit	Time Limit
Money Market Funds CNAV	AAA	£20m	liquid
Money Market Funds LVNAV	AAA	£20m	liquid
Money Market Funds VNAV	AAA	£10m	liquid
Ultra-Short Dated Bond Funds with a credit score of 1.25	Dark Pink / AAA	£10m	liquid
Ultra-Short Dated Bond Funds with a credit score of 1.50	Light Pink / AAA	£10m	liquid

* *The yellow colour category is for UK Government debt, or its equivalent, money market funds and collateralised deposits where the collateral is UK Government debt.*

** *“Fund ratings” are different to individual counterparty ratings, coming under either specific “MMF” or “Band Fund” rating criteria.*

90. In addition to the above counterparty selection criteria where credit ratings have been issued, the council will also include a number of other non-rated organisations where investments may be placed for service or strategic purposes. These will be classified as Non-Specified investments and details of those counterparties are included in Annex 3 to this report.
91. Creditworthiness - Significant levels of downgrades to Short and Long-Term credit ratings have not materialised since the crisis in March 2020. In the main, where they did change, any alterations were limited to Outlooks. Nonetheless, when setting minimum sovereign debt ratings this Council will not set a minimum for the UK.

92. CDS prices - Although bank CDS prices, (these are market indicators of credit risk), spiked upwards during the days of the Truss/Kwarteng government, they have returned to more average levels since then. However, sentiment can easily shift, so it will remain important to undertake continual monitoring of all aspects of risk and return in the current circumstances. Link monitor CDS prices as part of their creditworthiness service to local authorities and the Council has access to this information via its Link-provided Passport portal.

Limits

93. Due care will be taken to consider the exposure of the council's total investment portfolio to non-specified investments, countries, groups and sectors.
- i) Non-specified Treasury Management investment limit. The council has determined that it will limit the maximum total exposure of Treasury Management investments to non-specified Treasury Management investments as being 30% of the total Treasury Management investment portfolio.
 - ii) Country limit. The council has determined that it will only use approved counterparties from the UK and from countries with a minimum sovereign credit rating of AA- from Fitch (*or equivalent*). The list of countries that qualify using this credit criteria are shown in Annex 4. This list will be added to, or deducted from, by officers should ratings change in accordance with this policy.

Other limits. In addition: -

- no more than £10m will be placed with any non-UK country at any time;
- limits in place above will apply to a group of companies/institutions;
- sector limits will be monitored regularly for appropriateness.

Investment Strategy

In-house funds

94. Investments will be made with reference to the core balance and cash flow requirements and the outlook for short-term interest rates (i.e. rates for investments up to 12 months). Greater returns are usually obtainable by investing for longer periods. The current shape of the yield curve suggests that is the case at present, but there is the prospect of Bank Rate having peaking in the second half of 2023 and possibly reducing as early as the second half of 2024 so an agile investment strategy would be appropriate to optimise returns.
95. Accordingly, while most cash balances are required in order to manage the ups and downs of cash flow, where cash sums can be identified that could be invested for longer periods, the value to be obtained from longer-term investments will be carefully assessed.

Investment returns expectations

96. The current forecast shown in paragraph 57 includes a forecast for Bank Rate to have peaked at 5.25% in Q4 2023.

97. The suggested budgeted investment earnings rates for returns on investments placed for periods up to about three months during each financial year are as follows:

Average earnings in each year	
2023/24 (residual)	5.30%
2024/25	4.70%
2025/26	3.20%
2026/27	3.00%
2027/28	3.25%
Years 6 to 10	3.25%
Years 10+	3.25%

98. As there are so many variables at this time, caution must be exercised in respect of all interest rate forecasts.

99. For its cash flow generated balances, the council will seek to utilise its business reserve instant access and notice accounts, money market funds and short-dated deposits, (overnight to 100 days), in order to benefit from the compounding of interest.

WM Combined Authority

100. The council will be prepared to lend to the Combined Authority. Such lending may be as part of arrangements agreed with the Combined Authority and other constituent authorities.

Investment treasury indicator and limit

101. These are the total principal funds invested for greater than 365 days. These limits are set with regard to the council’s liquidity requirements and to reduce the need for early sale of an investment and are based on the availability of funds after each year-end.

102. The council is asked to approve the treasury indicator and limit:

Upper limit for principal sums invested for longer than 365 days			
£m	2023/24	2024/25	2025/26
Principal sums invested for longer than 365 days	15.000	15.000	15.000

103. As at 31 December 2023 no treasury investments were for periods greater than 365 days.

Investment Performance

104. This council will use an investment benchmark to assess the investment performance of its investment portfolio of the 7 day compounded SONIA.

End of year investment report

105. At the end of the financial year, the council will report on its investment activity as part of its Annual Treasury Report.

Money Market Funds

106. A large proportion of the council's funds are currently managed on a discretionary/pooled basis by the following institutions:
- Aberdeen Standard Liquidity Fund (Lux) – Sterling Fund (Class 1)
 - Aviva Investors Sterling Liquidity Fund (Class 3)
 - BlackRock Institutional Sterling Liquidity Fund (Heritage)
 - BNP Paribas Insticash Sterling (Institutional)
 - CCLA – The Public Sector Deposit Fund (Class 4)
 - Federated Short-Term Sterling Prime Fund (Class 3)
 - Fidelity Institutional Liquidity Sterling Fund (Class A)
 - Invesco Sterling Liquidity Portfolio (Institutional)
 - Goldman Sachs Sterling Liquid Reserves (Institutional)
107. The Council fully appreciates the importance of monitoring the activity and resultant performance of its appointed external fund managers. In order to aid this assessment, the council is provided with a suite of regular reporting from its managers via both the Institutional Cash Distributions (ICD) Portal and the fund managers themselves.

The Capital Prudential and Treasury Indicators 2024/25 – 2026/27

108. The council's capital expenditure plans are the key driver of Treasury Management activity. The output of the capital expenditure plans is reflected in the prudential indicators, which are designed to assist members' overview and confirm capital expenditure plans.

Capital Expenditure

Capital expenditure £m	2022/23 Actual	2023/24 Estimate	2024/25 Estimate	2025/26 Estimate	2026/27 Estimate
Non-HRA	65.681	75.289	144.476	103.553	67.253
HRA	55.043	92.837	58.945	57.857	55.541
Total	120.724	168.126	203.421	161.410	122.794

Affordability Prudential Indicators

109. The previous sections cover the overall capital and control of borrowing prudential indicators, but within this framework prudential indicators are required to assess the affordability of the capital investment plans. These provide an indication of the impact of the capital investment plans on the councils overall finances. The council is asked to approve the following indicators:

Ratio of Financing Costs to Net Revenue Stream

110. This indicator identifies the trend in the cost of capital (borrowing and other long-term obligation costs net of earnings from investment income) against the net revenue stream (council tax, business rates and HRA rent/ service charge income)

%	2022/23 Actual	2023/24 Estimate	2024/25 Estimate	2025/26 Estimate	2026/27 Estimate
Non-HRA	2.7%	2.4%	3.1%	3.3%	3.3%
HRA	17.6%	20.6%	18.5%	18.9%	18.9%
Total	7.0%	7.5%	7.7%	7.9%	8.0%

111. The estimates of financing costs include current commitments and the proposals in this budget report.

HRA Ratios

	2022/23	2023/24	2024/25	2025/26	2026/27
HRA CFR £m	517.908	573.601	591.089	608.465	623.985
Number of HRA dwellings	28,139	28,006	28,030	27,989	27,889
CFR per dwelling £	18,405	20,481	21,088	21,739	22,374
HRA debt charges £m	20.451	25.695	26.500	27.400	28.300
Number of HRA dwellings	28,139	28,006	28,030	27,989	27,889
Debt cost per dwelling £	727	917	945	979	1,015

Maturity Structure of Borrowing

112. Maturity structure of borrowing. These gross limits are set to reduce the council's exposure to large fixed rate sums falling due to refinancing and are required for upper and lower limits.
113. The council is asked to approve the following treasury indicators and limits:

Maturity structure of fixed interest rate borrowing 2024/25		
	Lower	Upper
Under 12 months	0%	40%
12 months to 2 years	0%	30%
2 years to 5 years	0%	20%
5 years to 10 years	0%	25%
10 years to 20 years	0%	30%
20 years to 30 years	0%	40%
30 years to 40 years	0%	50%
40 years to 50 years	0%	70%
50 years plus	0%	90%

114. The limits for under 12 months and up to 2 years have been increased from 2023/24 limits to allow for short term fixed rate debt to be taken during this current period of high interest borrowing rates. This will allow the Council to refinance for longer periods (subject to interest rates having fallen to acceptable levels) at the time of maturity.

Glossary

The following list is to assist members in the terminology and acronyms referred to within this report.

Authorised Limit	-	This is the statutory borrowing limit determined under section 3 (1) of the Local Government Act 2003. Central Government retains an option to control either the total of all councils' plans, or those of a specific council, although this power has not yet been exercised.
Capital Financing Requirement	CFR	Amounts of historic capital spend funded through borrowing that has yet to be charged to revenue through either a Minimum/ Voluntary Revenue Provision or by set aside of capital receipts.
Chartered Institute of Public Finance and Accountancy	CIPFA	Accountancy body dedicated to public financial management and is responsible for setting of accounting standards for local authorities.
Investment Counterparty	-	The organisations responsible for repaying the councils investment upon maturity and for making interest payments
Credit Default Swap	CDS	A specific kind of counterparty agreement which allows the transfer of third party credit risk from one party to the other. One party in the swap is a lender and faces credit risk from a third party, and the counterparty in the credit default swap agrees to insure this risk in exchange for regular periodic payments (essentially an insurance premium). If the third party defaults, the party providing insurance will have to purchase from the insured party the defaulted asset. In turn, the insurer pays the insured the remaining interest on the debt, as well as the principal.
Credit Rating	-	This is a scoring system that rating agencies issue organisations with, to determine how credit worthy they are with AAA being the highest rating.
Internal Borrowing	-	Amounts of Capital Financing Requirement that have not been funded by actual external borrowing (e.g. PWLB) but through temporary use of cash resources thereby reducing investment income potential offset by savings in external debt interest.

Lenders Option Borrowers Option	LOBO	A form of loan which has a clause where the lender can invoke a change in interest rate at fixed points (lenders option). The borrower (i.e. the council) can then choose to exercise their option and repay the loan without penalty if it is determined that the change in rate is not in the council's interest (borrowers option).
Minimum Revenue Provision	MRP	A statutory charge to the General Fund to set funds aside for repayment of capital expenditure not yet funded from revenue or capital resources (i.e. historic expenditure funded by borrowing)
Monetary Policy Committee	MPC	Interest rates are set by the Bank's Monetary Policy Committee. The MPC sets an interest rate it judges will enable the inflation target to be met. Their primary target (as set by the Government) is to keep inflation at or around 2%.
Money Market Fund	MMF	A pooled investment vehicle (typically AAA rated) for placement of liquid investments. It is managed by external fund managers and is usually instant access.
Operational Boundary	-	The expected level of external debt the council is expected to hold each year.
Other Long Term Liabilities	OLTL	Outstanding amounts of finance relating to finance leases or PFI contracts.
Public Works Loans Board	PWLB	Branch of HM Treasury responsible for lending to local authorities.
Sterling Overnight Index Average	SONIA	Interest rate based on actual transactions and reflects the average of the interest rates that banks pay to borrow sterling overnight from other financial institutions and other institutional investors.
Working Capital		Cash and other liquid assets needed to finance the everyday running of a business such as the payment of salaries and purchases.
Yield		The annual rate of return on an investment, expressed as a percentage.

Economic Background

The first half of 2023/24 saw:

- Interest rates rise by a further 100bps, taking Bank Rate from 4.25% to 5.25% and, possibly, the peak in the tightening cycle.
- Short, medium and long-dated gilts remain elevated as inflation continually surprised to the upside.
- CPI inflation falling from 8.7% in April to 6.7% in September, its lowest rate since February 2022, but still the highest in the G7.
- Core CPI inflation declining to 6.1% in September from 7.1% in April and May, a then 31 years high.
- A cooling in labour market conditions, but no evidence yet that it has led to an easing in wage growth (as the 3myy growth of average earnings rose by 7.8% for the period June to August, excluding bonuses).

The registering of 0% GDP for Q3 suggests that underlying growth has lost momentum since earlier in the year. Some of the weakness in July was due to there being almost twice as many working days lost to strikes in July (281,000) than in June (160,000). But with output falling in 10 out of the 17 sectors, there is an air of underlying weakness.

The fall in the composite Purchasing Managers Index from 48.6 in August to 46.7 in September left it at its lowest level since COVID-19 lockdowns reduced activity in January 2021. At face value, it is consistent with the 0% q/q rise in real GDP in the period July to September, being followed by a contraction in the next couple of quarters.

The 0.4% m/m rebound in retail sales volumes in August is not as good as it looks as it partly reflected a pickup in sales after the unusually wet weather in July. Sales volumes in August were 0.2% below their level in May, suggesting much of the resilience in retail activity in the first half of the year has faded.

As the growing drag from higher interest rates intensifies over the next six months, we think the economy will continue to lose momentum and soon fall into a mild recession. Strong labour demand, fast wage growth and government handouts have all supported household incomes over the past year. And with CPI inflation past its peak and expected to decline further, the economy has got through the cost-of-living crisis without recession. But even though the worst of the falls in real household disposable incomes are behind us, the phasing out of financial support packages provided by the government during the energy crisis means real incomes are unlikely to grow strongly. Higher interest rates will soon bite harder too. We expect the Bank of England to keep interest rates at the probable peak of 5.25% until the second half of 2024. Mortgage rates are likely to stay above 5.0% for around a year.

The tightness of the labour market continued to ease, with employment in the three months to July falling by 207,000. The further decline in the number of job vacancies from 1.017m in July to 0.989m in August suggests that the labour market has loosened a bit further since July. That is the first time it has fallen below 1m since July 2021. At 3.0% in July, and likely to have fallen to 2.9% in August, the job vacancy rate is getting closer to 2.5%, which would be consistent with slower wage growth. Meanwhile, the 48,000 decline in the supply of workers in the three months to July offset some of the loosening in the tightness of the labour market. That was due to a 63,000 increase in inactivity in the three months to July as more people left the labour market due to long term sickness or to enter education. The supply of labour is still 0.3% below its pre-pandemic February 2020 level.

But the cooling in labour market conditions still has not fed through to an easing in wage growth. The headline 3my rate rose 7.8% for the period June to August, which meant UK wage growth remains much faster than in the US and in the Euro-zone. Moreover, while the Bank of England's closely watched measure of regular annual average total pay growth for the private sector was 7.1% in June to August 2023, for the public sector this was 12.5% and is the highest total pay annual growth rate since comparable records began in 2001. However, this is affected by the NHS and civil service one-off non-consolidated payments made in June, July and August 2023. The Bank of England's prediction was for private sector wage growth to fall to 6.9% in September.

CPI inflation declined from 6.8% in July to 6.7% in August and September, the lowest rate since February 2022. The biggest positive surprise was the drop in core CPI inflation, which declined from 6.9% to 6.1%. That reverses all the rise since March.

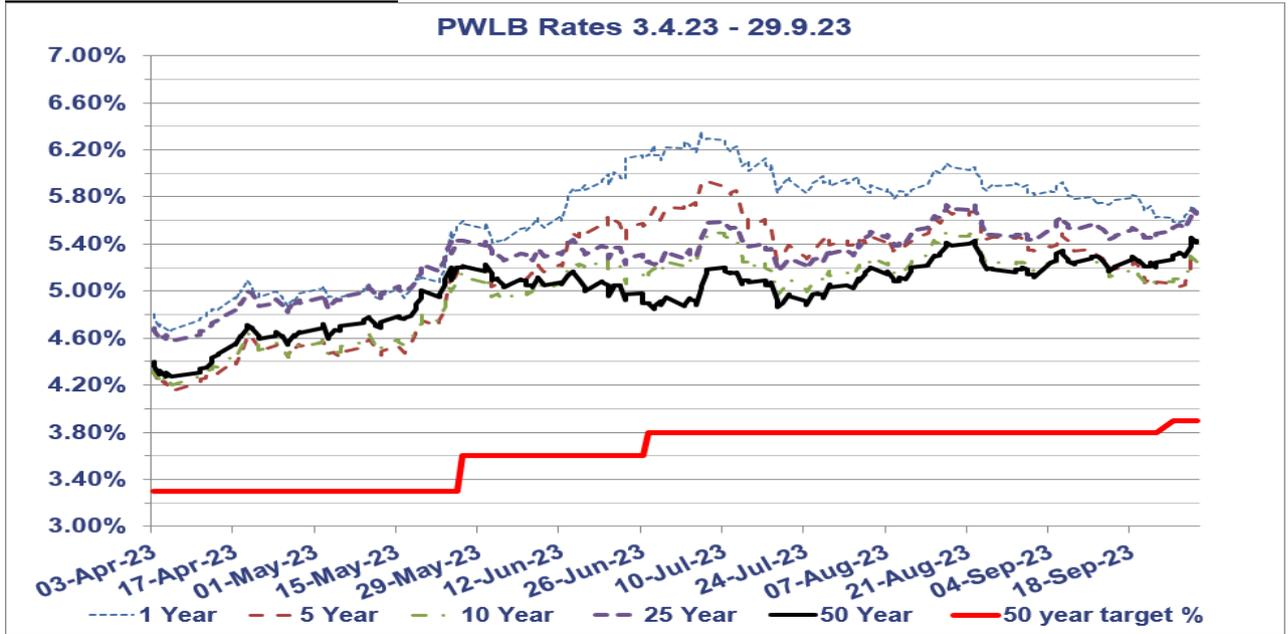
In its latest monetary policy meeting on 06 November, the Bank of England left interest rates unchanged at 5.25%. The vote to keep rates on hold was a split vote, 6-3. It is clear that some members of the MPC are still concerned about the stickiness of inflation.

Like the US Fed, the Bank of England wants the markets to believe in the higher for longer narrative. In terms of messaging, the Bank once again said that "further tightening in monetary policy would be required if there were evidence of more persistent inflationary pressures", citing the rise in global bond yields and the upside risks to inflation from "energy prices given events in the Middle East". So, like the Fed, the Bank is keeping the door open to the possibility of further rate hikes. However, it also repeated the phrase that policy will be "sufficiently restrictive for sufficiently long" and that the "MPC's projections indicate that monetary policy is likely to need to be restrictive for an extended period of time". Indeed, Governor Bailey was at pains in his press conference to drum home to markets that the Bank means business in squeezing inflation out of the economy.

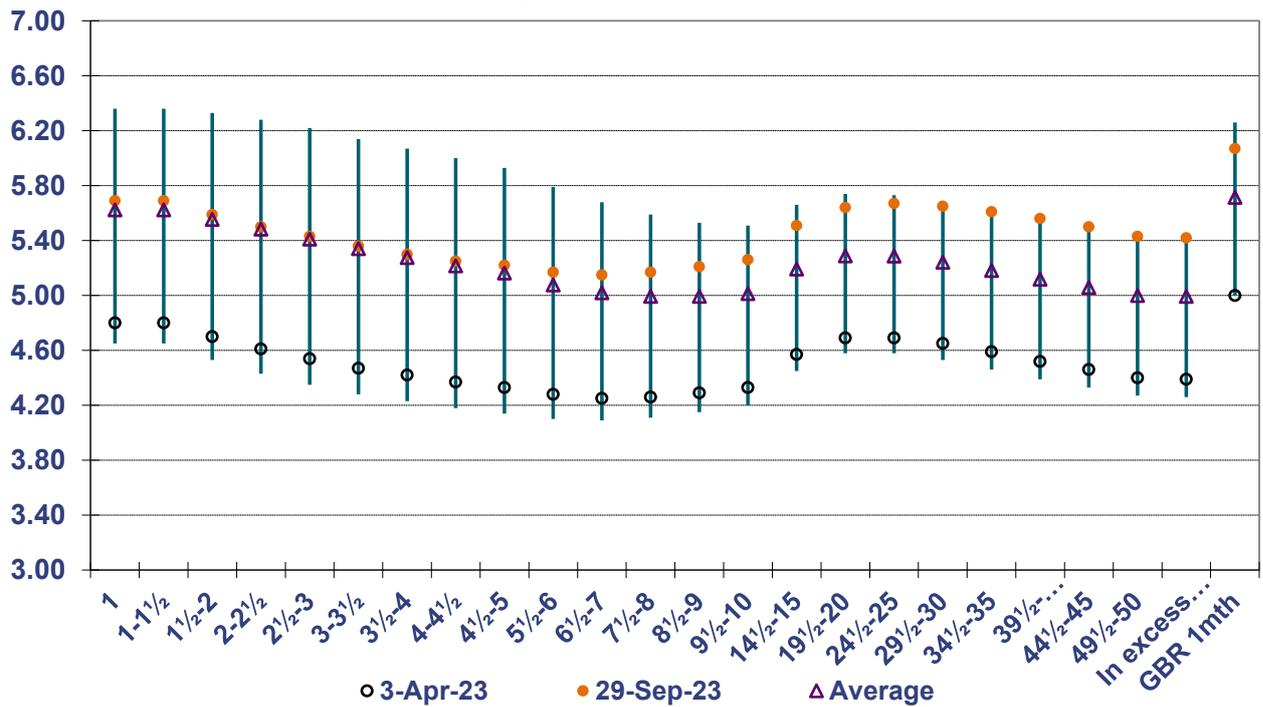
This narrative makes sense as the Bank of England does not want the markets to decide that a peak in rates will be soon followed by rate cuts, which would loosen financial conditions and undermine its attempts to quash inflation. The language also gives the Bank of England the flexibility to respond to new developments. A rebound in services inflation, another surge in wage growth and/or a further leap in oil prices could conceivably force it to raise rates in the future.

In the table below, the rise in gilt yields across the curve as a whole in 2023/24, and therein PWLB rates, is clear to see.

PWLB RATES 01.04.23 - 29.09.23



PWLB Certainty Rate Variations 3.4.23 to 29.9.23



HIGH/LOW/AVERAGE PWLB RATES FOR 01.04.23 – 29.09.23

	1 Year	5 Year	10 Year	25 Year	50 Year
Low	4.65%	4.14%	4.20%	4.58%	4.27%
Date	06/04/2023	06/04/2023	06/04/2023	06/04/2023	05/04/2023
High	6.36%	5.93%	5.51%	5.73%	5.45%
Date	06/07/2023	07/07/2023	22/08/2023	17/08/2023	28/09/2023
Average	5.62%	5.16%	5.01%	5.29%	5.00%
Spread	1.71%	1.79%	1.31%	1.15%	1.18%

The peak in medium to longer dated rates has generally arisen in August and September and has been primarily driven by continuing high UK inflation, concerns that gilt issuance may be too much for the market to absorb comfortably, and unfavourable movements in US Treasuries.

The S&P 500 and FTSE 100 have struggled to make much ground through 2023.

CENTRAL BANK CONCERNS

Currently, the Fed has pushed up US rates to a range of 5.25% to 5.5%, whilst the MPC followed by raising Bank Rate to 5.25%. EZ rates have also increased to 4% with further tightening a possibility.

Ultimately, however, from a UK perspective it will not only be inflation data but also employment data that will mostly impact the decision-making process, although any softening in the interest rate outlook in the US may also have an effect (just as, conversely, greater tightening may also).

Treasury Management Practice (TMP1) – Credit and Counterparty Risk Management

Specified Investments: All such investments will be sterling denominated, with maturities up to a maximum of 1 year, meeting the minimum 'high' quality criteria where applicable. (Non-specified investments which would be specified investments apart from originally being for a period longer than 12 months, will be classified as being specified once the remaining period to maturity falls to under twelve months.)

Non-Specified Investments: These are any investments which do not meet the specified investment criteria. A maximum of 30% will be held in aggregate in non-specified investment.

A variety of investment instruments will be used, subject to the credit quality of the institution, and depending on the type of investment made, it will fall into one of the above categories.

The criteria, time limits and monetary limits applying to 'high' rated institutions or investment vehicles that could be classified as either Specified Investments or Non-Specified Investments (i.e. where maturities are more than 12 month) are detailed in the table below:

	Minimum credit criteria / colour band	Max % of total investments / £ limit per institution	Max. maturity period **
DMADF – UK Government	Yellow	100%	6 months (max. is set by the DMO *)
UK Gilts	Yellow	£10m	5 years
UK Treasury Bills	Yellow	£10m	364 days (max. is set by the DMO*)
Bonds issued by multilateral development banks	Yellow	20% / £10m	5 years
Money Market Funds CNAV	AAA	100%/ £20m	Liquid
Money Market Funds LNAV	AAA	100%/ £20m	Liquid
Money Market Funds VNAV	AAA	50%/ £10m	Liquid
Ultra-Short Dated Bond Funds with a credit score of 1.25	AAA	50% / £10m	Liquid
Ultra-Short Dated Bond Funds with a credit score of 1.5	AAA	50% / £10m	Liquid
Local Authorities	Yellow	100%/ £10m	5 years

	Minimum credit criteria / colour band	Max % of total investments / £ limit per institution	Max. maturity period **
Term Deposits with Housing Associations	Blue Orange Red Green No Colour	75% / £10m	12 months 12 months 6 months 100 days Not for use
Term Deposits with Banks and Building Societies	Blue Orange Red Green No Colour	75% / £10m	12 months 12 months 6 months 100 days Not for use
CDs or Corporate Bonds with Banks and Building Societies	Blue Orange Red Green No Colour	75% / £10m	12 months 12 months 6 months 100 days Not for use
Gilt Funds	UK sovereign rating	£10m	

* DMO is the Debt Management Office of HM Treasury

** maturities within 12 months would be deemed Specified Investments. All other periods would be classified as Non-Specified Investments.

The table below lists counterparties and limits for non-rated institutions that would be deemed Non-Specified Investments regardless of time until maturity.

Non-Specified Investment Category	Limit
The council's own banker if it fails to meet the basic credit criteria. In this instance balances will be minimized as far as is possible.	£15m
Building Schools for the Future Local Education Partnership. Whilst this is not a usual investment counterparty, the council is likely to invest a small amount as part of the wider Building Schools for the Future project.	£1m
Sandwell Inspired Partnership Services. Whilst this is not a usual investment counterparty, the council is likely to invest a small amount for the organisation to be use as working capital in its infancy.	£1.5m
Bond funds this Authority will seek further advice on the appropriateness and associated risks with investments in these categories.	£10m

Property funds the use of these instruments can be deemed to be capital expenditure and as such will be an application (spending) of capital resources. This council will seek guidance on the status of any fund it may consider using.	£10m
------------------------------------------------------------------------------------------------------------------------------------------------------------------------------------------------------------------------------------------	------

Accounting treatment of investments. The accounting treatment may differ from the underlying cash transactions arising from investment decisions made by this council. To ensure that the council is protected from any adverse revenue implications, which may arise from these differences, we will review the accounting implications of new transactions before they are undertaken.

Approved Countries for Investment

This list is based on those countries which have sovereign ratings of AA- or higher as at 19 December 2023, (we show the lowest rating from Fitch, Moody's and S&P) and also, (except - at the time of writing - for Hong Kong and Luxembourg), have banks operating in sterling markets which have credit ratings of green or above in the Link creditworthiness service.

Based on lowest available rating

AAA

- Australia
- Denmark
- Germany
- Netherlands
- Norway
- Singapore
- Sweden
- Switzerland

AA+

- Canada
- Finland
- U.S.A.

AA

- Abu Dhabi (UAE)

AA-

- Belgium
- France
- Qatar
- U.K.

Although this list includes all countries that have a credit rating above the approved minimum rating, ethical considerations will also be taken into account before a country is included in the final approved list.

The Treasury Management role of the Section 151 Officer

The S151 officer is responsible for:

- recommending clauses, Treasury Management policy/practices for approval, reviewing the same regularly, and monitoring compliance;
- submitting regular Treasury Management policy reports;
- submitting budgets and budget variations;
- receiving and reviewing management information reports;
- reviewing the performance of the Treasury Management function;
- ensuring the adequacy of Treasury Management resources and skills, and the effective division of responsibilities within the Treasury Management function;
- ensuring the adequacy of internal audit, and liaising with external audit;
- recommending the appointment of external service providers.

Summary of Treasury and Prudential Indicators

Prudential Indicator - Capital Expenditure and Financing:

Capital expenditure £m	2022/23 Actual	2023/24 Estimate	2024/25 Estimate	2025/26 Estimate	2026/27 Estimate
Non-HRA	65.681	75.289	144.476	103.553	67.253
HRA	55.043	92.837	58.945	57.857	55.541
Total	120.724	168.126	203.421	161.410	122.794

Financing of capital expenditure £m	2022/23 Actual	2023/24 Estimate	2024/25 Estimate	2025/26 Estimate	2026/27 Estimate
Capital receipts	1.677	6.000	9.658	11.651	13.641
Capital grants and Contributions	45.105	51.355	131.699	99.743	61.302
Major Repairs Reserve	16.834	17.490	18.089	18.000	17.950
Revenue Contributions	6.010	10.222	3.560	-	-
Net financing need for the year	51.098	83.059	40.415	32.016	29.901
<i>Non-HRA amounts</i>	<i>19.265</i>	<i>25.977</i>	<i>21.504</i>	<i>13.016</i>	<i>10.851</i>
<i>HRA amounts</i>	<i>31.833</i>	<i>57.082</i>	<i>18.911</i>	<i>19.000</i>	<i>19.050</i>

Prudential Indicator - Capital Financing Requirement (CFR) Projections:

£m	2022/23 Actual	2023/24 Estimate	2024/25 Estimate	2025/26 Estimate	2026/27 Estimate
Capital Financing Requirement					
Non-HRA	334.348	350.655	357.949	355.941	350.686
Housing	517.908	573.601	591.089	608.465	623.985
Total CFR	852.256	924.256	949.038	964.406	974.671
Movement in CFR	41.457	72.000	24.782	15.368	10.265

Movement in CFR represented by					
Net financing need for the year	51.098	83.059	40.415	32.016	29.901
Less MRP/VRP	(6.593)	(7.151)	(11.477)	(12.211)	(12.881)
Other financing movements (i.e. PFI)	(3.048)	(3.908)	(4.156)	(4.437)	(6.755)
Movement in CFR	41.457	72.000	24.782	15.368	10.265

Prudential Indicator – Gross debt projections compared to CFR:

£m	2022/23 Actual	2023/24 Estimate	2024/25 Estimate	2025/26 Estimate	2026/27 Estimate
External Debt					
Debt at 1 April	475.588	470.808	553.867	594.282	626.298
Expected change in Debt	(4.780)	83.059	40.415	32.016	29.901
Other long-term liabilities (OLTL) at 1 April - PFI	68.525	65.477	61.569	57.413	52.976
Expected change in OLTL	(3.048)	(3.908)	(4.156)	(4.437)	(6.755)
Actual gross debt at 31 March	536.285	615.436	651.695	679.274	702.420
The Capital Financing Requirement	852.256	924.256	949.038	964.406	974.671
Over/ (Under) Borrowing	(315.971)	(308.820)	(297.343)	(285.132)	(272.251)

Treasury Indicators - Operational Boundary and Authorised Limit:

Operational Boundary £m	2023/24 Estimate	2024/25 Estimate	2025/26 Estimate	2026/27 Estimate
Debt	553.867	594.282	626.298	656.199
Other long-term liabilities (PFI)	65.477	61.569	57.413	52.976
Total	619.344	655.851	683.711	709.175

Authorised Limit £m	2023/24 Estimate	2024/25 Estimate	2025/26 Estimate	2026/27 Estimate
Debt	901.718	931.842	952.343	967.780
Other long-term liabilities (PFI)	85.477	81.569	77.413	72.976
Total	987.195	1,013.411	1,029.756	1,040.756

Treasury Indicator - Investment limits for periods greater than 365 days:

Upper limit for principal sums invested for longer than 365 days			
£m	2023/24	2024/25	2025/26
Principal sums invested for longer than 365 days	15.000	15.000	15.000

Note: current treasury amounts invested for periods greater than 365 days is nil

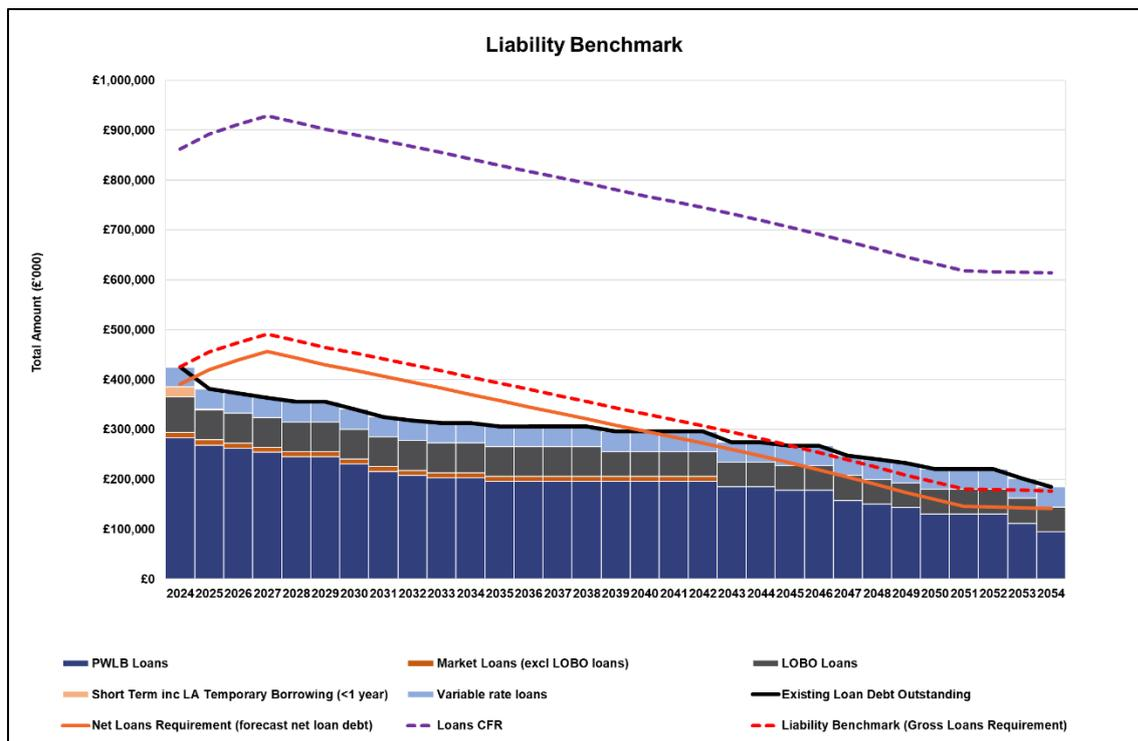
Prudential Indicator - Ratios of financing costs to net revenue stream:

%	2022/23 Actual	2023/24 Estimate	2024/25 Estimate	2025/26 Estimate	2026/27 Estimate
Non-HRA	2.7%	2.4%	3.1%	3.3%	3.3%
HRA	17.6%	20.6%	18.5%	18.9%	18.9%
Total	7.0%	7.5%	7.7%	7.9%	8.0%

Treasury Indicator - Maturity structure for fixed rate debt:

Maturity structure of fixed interest rate borrowing 2024/25		
	Lower	Upper
Under 12 months	0%	40%
12 months to 2 years	0%	30%
2 years to 5 years	0%	20%
5 years to 10 years	0%	25%
10 years to 20 years	0%	30%
20 years to 30 years	0%	40%
30 years to 40 years	0%	50%
40 years to 50 years	0%	70%
50 years plus	0%	90%

Prudential Indicator - Liability Benchmark



Revenues and Benefits Policy Framework

2024/25

Recommendations

1. For the reasons set out in the report it is recommended that Cabinet endorse and recommend to Full Council that -
 - i) approval be given for the Revenues and Benefits Policy Framework for 2024-25 comprising the policies set out at Annexes 1 to 9 of this report;
 - ii) approval be granted for the Council Tax Award of Discount Policy (Annex 2), Council Tax Discretionary Reduction Policy (Annex 3), Non-Domestic Rates Discretionary Rate Policy (Annex 8), Non-Domestic Rates Discretionary Hardship Relief Policy (Annex 7) and War Pension Policy (Annex 9) as set out in Annex 2; and
 - iii) Authority be given to the Director of Finance – Section 151 Officer in conjunction with Cabinet Member for Finance and Resources and in consultation with the Monitoring Officer to make necessary changes to the policies during 2024-25 due to the Cost of Living Crisis.

Context and Key Issues

2. The existing Revenues and Benefits Policy Framework includes:
 - i) Corporate Debt Recovery Policy
 - ii) Council Tax Award of Discount Policy
 - iii) Council Tax Discretionary Reduction Policy
 - iv) Flood Relief Policy
 - v) Discretionary Housing Payments Policy
 - vi) Local Welfare Provision Policy
 - vii) Non-Domestic Rate Hardship Relief Policy
 - viii) Non-Domestic Rates Discretionary Rate Relief Policy
 - ix) The Local Council Tax Reduction Scheme Policy
3. The Council Tax Award of Discount Policy includes a statement covering the introduction of changes effective from 1st April 2024. This is based on regulation amendments to charge an additional 100% for Council Tax where properties have remained empty and unfurnished for a period of 1 year or more (currently this is 2 years). The Council previously used its discretion to agree to these changes at a cabinet meeting in February 2023 and the new charges will come into effect from 1st April 2024.
4. The Council Tax Award of Discount Policy also includes details of new legislation detailing the way in which second homes may be charged. These changes relate to properties which are left empty, is not deemed someone's sole or main residence when empty and the owner has multiple properties. At present these properties are charged 100% Council Tax from the day they become empty but the new legislation provides Councils with discretion to charge an additional 100%. The Levelling Up and Regeneration Bill which introduces this legislation contains a clause requiring the authority to make the determination at least one year before the start of the year to which it relates. If the decision is

taken to introduce these changes they will therefore not be effective until 1st April 2025. The table below summarises the changes:

	Current Charge	Charge as of 01 April 2024	Charge as of 01 April 2025	Notes
Empty & Unfurnished	100%	100%	N/A	No changes to be considered
Empty & Furnished	100%	100%	N/A	No changes to be considered
Empty Homes Premium – between 1 & 2 years	100%	200%	N/A	Changes in legislation will allow us to apply the premium after 1 year and not wait until it has been empty for 2 years
Empty Homes Premium – between 2 & 4 years	200%	200%	N/A	No changes to be considered
Empty Homes Premium – between 5 & 9 years	300%	300%	N/A	No changes to be considered
Empty Homes Premium – between 10 years plus	400%	400%	N/A	No changes to be considered
Second Home Premium – from day 1 (empty properties where the owner has more than one property and is either furnished or unfurnished)	N/A	N/A	200%	This premium although recently passed in Parliament cannot be adopted by Authorities until our intention to implement has been publicly advertised for a 12 month period, and therefore, can only be considered in Sandwell from 01 April 2025 at the earliest

5. The new Housing Benefit War Pension and Armed Forces Compensation Disregard Policy 2024/25 details Sandwell's decision to disregard all the war pension income when assessing entitlement to Housing Benefit assessment. Sandwell has 11 Housing Benefit claimants who receive this additional disregard.

6. For the reasons set out in the report, Cabinet is asked to recommend that Full Council re-affirm its previous decision to approve the disregard of War Pensions and War Widow(er)'s pensions in full as income above the statutory £10.00 per week disregard in the calculation of Housing Benefit entitlement and in full as income in relation to the means tested assessment of Council Tax Reduction Scheme discount through a War Pension Policy as set out in Annex 9 to this report.
7. Prior to the introduction of the Social Security Administration Act 1992, a statutory £10.00 per week disregard operated for War Disability and War Widows pensions through means tested social security benefits including Housing Benefit. Any amount above the £10.00 per week disregard of pension income was counted as income, reducing the amount of benefit received.
8. S.134(8) of the Social Security Administration Act 1992 permitted administering local authorities to disregard up to 100% of war pensions above the £10.00 per week disregard. This had to be agreed by Full Council with any cost of this disregard being borne by the relevant local authority. Sandwell Metropolitan Borough Council (MBC) through a resolution of Full Council agreed to disregard war pensions in full above the weekly disregard during the 1990's.
9. From April 2004, Government agreed to subsidise 75% of the discretionary disregard Councils made if the amount did not exceed 0.2% of the total Housing Benefit subsidy received. This means that local authorities now only pay for 25% of the discretionary disregard. From April 2005, War Pension and War Widow(er)s Pension schemes were closed to applicants who were injured or became a widow(er) after this date – these were replaced by the Armed Forces Compensation Scheme. Payments from the Armed Forces Compensation Scheme were given a full statutory disregard in means tested benefits, including Housing Benefit.
10. A number of local authorities have been asked to provide evidence that they had passed resolutions disregarding War Pensions and War Widow(er) Pensions by their external auditors. Many local authorities no longer retain original documentation confirming the disregard. Sandwell MBC has similarly been asked to provide the documentation confirming the passage of resolutions disregarding War Pensions and War Widow(er)'s Pensions. Whilst a search has been undertaken the resolution has yet to be retrieved from historic records.
11. This report therefore seeks a decision of Full Council to re-affirm the discretionary disregards for War Pensions and War Widow(er)'s Pensions in order to safeguard the finances of war pensioners and war widow(er)s.”
12. The Council Tax Discretionary Reduction Policy details changes following the introduction of new regulations relating to Houses in Multiple Occupation (HMO). These changes effective from December 2023 will result in licenced HMO's being re-assessed by the Valuation Office Agency. Where tenants are affected by these changes as rooms are individually banded, we will consider supporting with Section 13a, 1C of the Local Government Finance Act 1992 which allows the Council to reduce the amount of Council Tax payable. Legislation does not dictate the circumstances in which reductions apply and therefore the Council must use discretion in deciding whether to use these powers.
13. The Local Welfare Provision Policy for 2024-25 is subject to funding being available to provide the support

14. The Local Council Tax Reduction Scheme Policy for 2024/25 was in a separate report and has been approved by Cabinet and full Council in December 2023.

15. There have been no changes to any of the other policy intentions.

Alternative Options

16. The Council is required to set out its application of areas of the legislation which allow local application of rules. The policy framework achieves this.

Implications

<p>Resources:</p>	<p>There is a direct cost to the local Council Taxpayers for Discretionary Rate Relief granted. The Council cannot refuse any applications, which comply with its Discretionary Rate Relief policy, on the grounds of unavailable resources.</p> <p>There is a direct cost to the local Council Taxpayers of any relief granted under the provisions of s.49 of the Local Government Finance Act 1988. The cost of any relief granted under s.13A (Council Tax Discretionary Reduction Policy) is borne by the local Council Taxpayers.</p> <p>The cost of Discretionary Housing Payments in excess of the Government Contribution is borne by the local Council Taxpayers, unless we are able to claim part of this from the Housing Revenue Account. The Council Tax Award of Discounts Policy generates additional income for the council through Council Tax collection.</p>
<p>Legal and Governance:</p>	<p>The policy on s.49 of the Local Government Finance Act 1988 Hardship Relief complies with appropriate legislation relating to the Council’s powers with regard to awarding relief.</p> <p>The Council cannot refuse any applications which comply with its policy, on the grounds of unavailable resources.</p> <p>The policy on Discretionary Rate Relief, complies with appropriate legislation relating to the Council’s powers with regard to awarding Discretionary Rate Relief to businesses. The Council cannot refuse any applications for Discretionary Rate Relief, which comply with its policy, on the grounds of unavailable resources.</p> <p>The policy on Discretionary Housing Payments complies with appropriate legislation.</p> <p>The s.13A Council Tax Discretionary Reduction Policy complies with appropriate legislation. The Council cannot refuse any applications for relief, which comply with its policy, on the grounds of unavailable resources.</p> <p>The Council Tax Award of Discount Policy complies with appropriate legislation to allow the Council to set locally prescribed levels of discounts for empty domestic properties.</p>

Risk:	Risk assessments, where required, have been previously undertaken. As these policies have been in place for several years no significant risks have been identified or have occurred.
Equality:	Equality impact assessments (EIA) have previously been completed on all of the policies.
Health and Wellbeing:	Several of the policies provide additional financial support to some of our most vulnerable residents.
Social Value:	Sandwell's Revenues and Benefits Policy Framework is operating well and providing crucial support to vulnerable, low income households.
Climate Change:	No impact.
Corporate Parenting:	No impact

Annexes

Annex 1	Corporate Debt Recovery Policy
Annex 2	Council Tax Award of Discount Policy
Annex 3	Council Tax Discretionary Reduction Policy
Annex 4	Flood Relief Policy
Annex 5	Discretionary Housing Payments Policy
Annex 6	Local Welfare Provision Policy
Annex 7	Non-Domestic Rate Hardship Relief Policy
Annex 8	Non-Domestic Rates Discretionary Rate Relief Policy
Annex 9	The Housing Benefit War Pension and Armed Forces Compensation Disregard Policy 2024/25

Background Papers

None

Corporate Debt Recovery Policy

Meeting Ambition 10

Introduction

1. This document details the Council's policies on the billing, collection and recovery of monies due to the Council. Sums due to the Council can be a mixture of statutory and non-statutory charges. The methods for billing and recovery of the statutory debts are tightly prescribed by statute.
2. This Policy sets out the general principles to be applied in relation to debt management across all services provided by the Council.
3. It is essential that all monies due are collected effectively by the Council and that debts owed are kept to a minimum. This is because the Council has both a legal duty and a responsibility to its citizens to ensure that income due is paid promptly.
4. The management of income is a key business area for the Council. The Council collects income from many streams; some of this activity is governed by legislation while others by sound principles of financial management. The key to economic, efficient, and effective income management is the creation and maintenance of a clear framework that sets out the approach, principles, and strategy within which all activities will be conducted.
5. This policy also recognises that collection of debt should be fair to everyone, especially those on limited incomes who struggle to pay or those who have not paid because of an oversight. It is also recognised that some people deliberately avoid their payment obligations by delaying their payments or choosing not to make payment and proportionate measures will be deployed to develop a culture of payment while encouraging those in need of help to get in touch with the Council at an early stage.
6. Where a person or organisation makes contact to discuss payment difficulties their circumstances will be considered fairly and objectively with a view to agreeing a reasonable payment arrangement, minimising recovery action, and avoiding potential additional costs. Where people or organisations fail to make contact or maintain their payment obligations, recovery action will continue in the wider public interest.
7. Underpinning this policy are effective income management processes critical to the delivery of overall Council objectives, as every pound of income that is not collected or takes extra effort to collect, ultimately leads to additional financial pressures on the Councils budget.
8. This policy applies to the collection of:
 - Council Tax & Non-Domestic Rates Policy (**Appendix 1**)
 - Housing Benefit Overpayment Recovery Policy (**Appendix 2**)
 - Sundry Debt (Council Services) Policy (**Appendix 3**)
 - Bankruptcy Policy (**Appendix 4**)
 - Write-Offs Policy (**Appendix 5**)

9. This policy intends to:

- Recover all money outstanding in respect of debts owed to the Council.
- Protect the Council's finances for the good of all residents within the Sandwell area.
- Ensure that enforcement action is taken to recover debts.
- Facilitate a coordinated approach to managing multiple debts owed to the Council.
- Ensure that the Council engages with debtors when enforcing debts to take the appropriate action considering the individual circumstances of the debtor.
- Identify, where appropriate, support which may be required to those owing money to the Council;
- Giving specific considerations to vulnerable customers where appropriate.
- Apply best practice to debt collection.
- Minimise the risk of bad debts.

General Principles

10. All directorates will work together to ensure the most appropriate arrangement for recovery of debts is achieved. In cases of multiple debts, a lead officer may be appointed. The lead officer will be responsible for liaising with relevant service areas. To assist Sandwell Council is working towards a Single View of debt across all recovery areas.
11. In all cases the Council will work with the debtor taking account of their individual circumstances in order to arrive at an arrangement that is reasonable to both them and the Council.
12. A flexible approach will be adopted to ensure regular payments. This reduces the risk of further action and unnecessary additional costs becoming payable, it also maintains collection.
13. Where necessary when working with debtors the Council will provide additional support with the aim of maximising their income by: -
 - Providing welfare advice to ensure the debtor is receiving any benefits, reductions, and discounts they are entitled to.
 - Promoting and referring debtors to agencies who can offer personal budgeting support / debt advice/ affordable credit.

Principles of recovery action

14. The Council will ensure that: -
 - Any recovery action taken will be proportionate

Proportionality allows for a balance to be struck between the potential loss of income due to the Council and the costs of compliance.
 - The approach taken will be consistent
15. Consistency means taking a similar approach in similar circumstances to achieve similar objectives. The Council aims to achieve this in the advice given, the use of its powers and the recovery procedures used. At the same time, the Council recognises the need to treat everyone as individuals and therefore will aim to take account of many variables such as the social circumstances of the individual, the payment history, and their ability to pay.

- The actions taken will be transparent
16. Transparency is important in maintaining public confidence in the Council. It means that helping people to understand what is expected of them, to meet their payment obligations and what they should expect from the Council. It also means clearly explaining the reasons for taking any recovery action and the next steps that the Council may take if payment is not made.
 17. The Council will also work with the voluntary sector and advice agencies, where we collectively:
 - Acknowledge that there is a distinction between can't and won't pay
 18. The policy will ensure fairness in that every debtor has an obligation to repay their debt owed so that future services do not suffer. Those who pay promptly should not subsidise those who are not prepared to pay what they owe.
 - Recognise that advice and early intervention is a key element from the perspective of all partners.
 19. The policy will ensure that the Council and its partner organisations will treat all debtors fairly and, where possible they will promote free debt advice services. Where appropriate, payment agreements will be put in place to assist debtors in adverse financial circumstances. The decision to agree a repayment timetable will be influenced by the willingness of the debtor to take advantage of the debt advice at an early stage.
 - Acknowledge that financial capability and vulnerability are sometimes underlying issues around non-payment.
 20. The policy will seek to promote financial inclusion and early intervention by recognising that debtors may have underlying problems with money management or may not be receiving all the financial assistance to which they are entitled.
 21. In all cases consideration will be given to the value of the outstanding debt and the cost of recovering that debt and where the Council believes it is uneconomical to pursue recovery the debt may be recommended for write off.

Policy aims and objectives

22. The key aims are to:
 - Ensure the Council provides bills promptly and remind people quickly if they do not pay.
 - Offer efficient and flexible payment methods
 - Encourage people to make early contact to avoid the build-up of debt
 - Inform people of their entitlement to benefits, discounts and exemptions to ensure maximum take-up and that net bills/liabilities are issued
 - Inform people of the general availability of income related benefits such as Universal Credit, Pension Credits, Housing and Council Tax Reduction

- Take positive action to prevent arrears from occurring in the first place, maximising income, and entitlement at an early stage
- Take recovery action against deliberate non-payers or those who delay payment without genuine reason while always working to identify and assist those who genuinely can't pay or are finding it difficult to pay
- Where people have fallen or are likely to fall into arrears, a commitment to work with them and their representatives to set reasonable and realistic payment levels that they can maintain, ensuring that payment arrangements reflect the ability to pay as well as the level of debt owed
- Work in a co-ordinated approach with multiple debts owed to the Council. Priority will be given to debts where non-payment could lead directly to the loss of a person's home in the case of non-payment of housing rent. Other debts owed to the Council may, depending on the circumstances, be treated to as a lower priority until payment of the priority debt owed to the Council is made
- Work in partnership with recognised advice agencies to advise people who need help and guidance to repay debts where they can get independent advice from to assist with wider financial problems

Principles of enforcement action

23. Where a debt remains outstanding for a service provision and there is no statutory obligation to provide the service, consideration will be given to terminate the service until such time that the debt is bought up to date.
24. Costs incurred are the responsibility of the customer, the aim of the policy is to minimise such costs wherever possible.
25. Payment orders made by a Court will take priority over any informal payment arrangement
26. We will utilise all methods of recovery available.
27. Enforcement agents and debt collection agencies instructed by the Council will be required to work within agreed guidelines, legislation and Codes of Practice always.

Policy review

28. The policy will be reviewed annually, or sooner if appropriate, to take account of operational adjustments, feedback and or changes to legislation.

Equalities

29. This policy has been produced in line with the Council's obligation to the Public Sector Equality Duty provided by the Equality Act 2010. No adverse impact on any protected characteristic has been identified as a result of this policy.

Vulnerable customers

30. We understand that there are members of our community that may be considered vulnerable, therefore require additional support. Being vulnerable does not mean that you will not have to pay anything that you are legally obliged to pay.

Where we identify someone as being vulnerable, consideration should be given to:

- Longer period to pay
 - Holding off enforcement action for an agreed period
 - Assisting with the taxpayer to claim the right benefits, reductions, discounts or any other entitlement
 - Referring a taxpayer to our Welfare Rights team if appropriate and sources of independent advice services
 - Agreed temporary payment arrangement with lower repayments with a review date
31. We are aware that a taxpayer's vulnerability status may be temporary or permanent in nature but will vary widely. In order to aide us in identifying a vulnerable person we have a list below, identifying some characteristics of a vulnerable person. However, each case must be taken on its own merit:

- Disabled Person
- People experiencing serious illness, including mental illness
- People aged under 18
- Elderly people
- People in late stages of pregnancy

Appendices

Appendix 1 - Council Tax and Business Rates Policy

Introduction

1. This document explains the Revenues Service approach to administering the billing, collection and recovery of Council Tax as laid down by the Local Government Finance Act 1992 and Local Government Finance Act 1988 and all other supporting legislation. The document details information about the billing and recovery processes. The intention is to explain the processes clearly to show the transparent nature of the work, rather than give a detailed analysis of the legislation involved.

The Billing Process

2. The Council recognises that providing a correct bill in an efficient way maximises the likelihood of helping customers pay on time, and it strives to issue accurate bills to customers as promptly as possible, and to offer helpful advice face-to-face, in writing, by e-mail, over the phone and through advice on the website.
3. All available discounts, exemptions, valuation band changes, and Council Tax reduction will be granted in appropriate cases at the earliest possible time to ensure the amount owed is correct. Customers will be given the maximum number of instalments that are available so that payment can be spread over the longest period within the year.
4. Discounts, exemptions and reliefs will be reviewed periodically engaging external contractors and utilising third party data where appropriate and lawful, however it remains a customer responsibility to inform the Council within 21 days of any changes in their circumstances that may affect their entitlement to any reduction in their charges.
5. Clear information regarding reductions, reliefs, including benefit, is widely available through leaflets that are provided with annual bills and through the website. Officers are trained to advise customers about the range of benefits, discounts, and exemptions available and how to make claims.
6. Where there is a joint occupation or ownership, for example joint tenants or owners, or partnerships like husband and wife, both are expected to pay the charge. All bills and other correspondence will be addressed to all the liable persons for the charge. The law says that each person will be liable both for their own share of the charge and for the whole charge (called "jointly and severally liable"), so if necessary action for recovery of the debt will be taken against any or all of the liable persons.
7. If a taxpayer disputes the basis of why or what they have been charged in relation to Council Tax, the Council will advise them of their appeal rights by initially writing to the Council or alternatively by seeking redress at the Valuation Tribunal for Wales.
8. Council Tax and Business Rates is charged for financial years beginning on 1st April and ending on 31st March the following year. Taxpayers who receive an annual bill during March will normally receive ten monthly instalments payable between April and January inclusive, but the Council also welcome taxpayers to pay over 12 months. As the financial year progresses, less months are available, so the number of instalments reduces. Between 1st May and 31st December, the number of instalments allowed for the year's charge is the number of whole months less one. New bills created from January will usually be given one instalment payable within 14 days from the date of the bill.

The Recovery Process

9. The Council only must prove recovery documents are issued in time and in line with regulations; it is not necessary to prove customers have received them.
10. As Council Tax and Business Rates are statutory charges it is very important that taxpayers give it a high priority when looking at their finances. If monthly instalments are paid late, or not at all, the Council will take action to recover the overdue amounts by sending documents that explain the consequences of delaying or not making payment. Taxpayers are actively encouraged to contact the Council without delay if they experience difficulties in paying their bill.
11. The Council has a planned annual recovery and enforcement timetable that sets out the dates for the issue of all recovery documents like reminders, final notices, and summonses. It also details magistrates' court hearing dates and targets for transmitting accounts for further recovery action using Enforcement Agents. The enforcement taken will be:

Reminders and Final Notice Stage:

12. Apart from any accounts issued near the end of a financial year, all bills include a monthly instalment scheme. It is a taxpayer's responsibility to make sure that instalments are paid on time. If taxpayers do not pay, or if they make occasional or irregular payments that are not received on or by the due date, they will be considered overdue. If this happens, recovery action will be taken, initially in the form of a 1st Reminder Notice.
13. Legislation allows for reminders to be sent immediately after an instalment is due, but the Council will usually allow taxpayers 12 days after a payment has become overdue before issuing a 1st reminder.
14. If an overdue instalment is subject to a 1st Reminder Notice, a taxpayer is required to make payment in full of the overdue instalment within 7 days. If payment is made as required, future instalments can then be paid as shown on the bill.
15. If the overdue instalment is paid, but a future instalment is not paid on time a 2nd Reminder Notice will be issued. If payment is made as required, future instalments can then be paid as shown on the bill. The second reminder states clearly that no further reminder notices will be sent if future instalments are not paid on time.
16. If payment is not made within 7 days following the issue of a of a 1st or 2nd reminder notice, after a further seven days a Final Notice will be sent for the full amount outstanding for the year.
17. Additionally, a Final Notice will also be issued if part or all of an instalment is overdue for a third time. This requires the full annual charge that is outstanding, rather than just the overdue instalment, to be paid in full within seven days. If payment is not made as required a summons will be sent for the full amount outstanding for the year together with associated costs of £79 for the issue of the summons.
18. Dependent on how promptly taxpayers pay, no more than two reminders and one final notice will be issued in a financial year before a summons is issued. Where the right to pay by instalments is lost due to consistent late payment, or no payment, this will only be forfeited for the current financial year; the right to pay by instalments will be reinstated when subsequent years' charges become due
19. Reminder and Final Notices confirm the full range of payment methods available and include information to encourage taxpayers to get in touch with the Council to discuss payment difficulties. The Council will, where appropriate, re-instate a taxpayer's instalment scheme where the taxpayer has agreed to bring the account up to date and switch to payment by direct debit for payment of future payments.

20. The Council will normally only offer to re-instate instalments once in any financial year following the issue of a final reminder. The Council recognises the offer to re-instate instalment may help a taxpayers meet financial obligations, but at the same time, the taxpayers previous payment history will be considered to ensure habitual late payers are not continually given the opportunity to delay payment.

Summons Stage:

21. In the event of late or non-payment as explained above, the Council will issue a Summons at the Magistrates' Court, giving at least fourteen days' notice of the hearing date. The summons will confirm the charge outstanding together with court costs that are added to the amount payable in recognition of the extra work needed to secure payment. The additional costs charged for a summons are currently £79 for Council Tax and £112 for Business Rates.
22. The summons will confirm the date and time of the Magistrates Court hearing at which the Council's officer will need to satisfy the Magistrate that the customer is the liable person, does owe the amount outstanding, and that the Council has sent the correct documents to the customers' current or last known address.
23. Taxpayers who pay the full amount confirmed on the summons, including the additional £79 costs or £112 costs for ratepayers before the hearing date do not have to attend court, however any payment arrangement made following the issue of a summons which extends payment beyond the liability order court hearing date will be made on the basis that the application for a liability order will continue and will include the initial £79 court costs for Council Tax or £112 court costs for Business Rates and additional costs of .50p for the issue of a Liability Order (i.e. a total of £79.50 costs for Council Tax or £112.50 for Business Rates).
24. Attendance at the Magistrates Court is not compulsory, and usually the majority of customers summonsed do not attend. A taxpayer can dispute the charge or speak to the Court. The Court will give an audience to anyone who wishes to appear, however, unless the taxpayer has a valid defence then the Court is obliged to grant a Liability Order.

Liability Order stage

25. Following the issue of a Liability Order, the Council will write to the taxpayer or ratepayer to secure full payment or to make a suitable payment agreement. The notification will also provide details of potential consequences of enforcement action (and additional enforcement (Bailiff) costs) if the taxpayer does not make payment or fails to make a payment agreement. For Council Tax matters, the Council will also request to a taxpayer complete a 'statutory request for information', with details of their employment details, and if appropriate, information about any benefit that is received. Taxpayers are required to complete and return the statutory request within 14 days.
26. The Council will enter into a payment agreement with a taxpayer or ratepayer using the first principle that the outstanding balance must be paid in full prior to the end of the financial year, although in cases where there is no ongoing liability, payment agreements may be extended beyond the end of the financial year, depending on the circumstances of the case.
27. Following the issue of a Liability and in the event of the taxpayer not returning the 'statutory request for information' or failing to make a payment agreement, the recovery action to be taken will be dependent on the circumstances of each individual case and with due regard to the most effective way for the Council to collect :
28. Attachment of Earnings – Attachments require an employer of the taxpayer (for Council Tax only) to deduct a set percentage of the earnings and send them directly to the Council to pay the outstanding

Liability Order. The amount of money deducted depends on how much is earned and whether the person is paid weekly or monthly. The deductions are governed by Council Tax regulations.

29. Attachment from Income Support, Job Seekers Allowance, Universal Credit and Employment Support Allowance – Attachments require the Department of Work and Pensions to make deductions from the taxpayer's benefit. The level of deduction is fixed by the Government but does increase annually.
30. Attachment of Members Allowances – The Council may make an attachment of the allowances of an elected member.
31. Taking Control of Goods & Use of Enforcement Agents – Enforcement Agents contracted by the Council may be used where no attachment is possible or suitable. The Enforcement Agents will always be required to comply with the Taking Control of Goods Regulations 2014.
32. Initially, if a debt has been passed to an enforcement agent a fixed fee of £75 for each liability order will be incurred. This is known as the compliance stage and taxpayers are encouraged to make early contact with the Enforcement Team within 10 days to pay the amounts due in full or set up a realistic repayment plan.
33. If taxpayers fail to engage or set up a repayment plan at the compliance stage, the liability order(s) will be passed to the Enforcement Agent for a visit to be undertaken. If the Enforcement Agent is required to visit there is a fixed fee of £235 plus 7.5% for any balance due above £1,500.
34. The enforcement agent will normally ask taxpayers for payment in full, however the enforcement agent will normally also enter into a Controlled Goods Agreement which also provides taxpayers with an opportunity to pay.
35. If possessions are subject to a Controlled Goods Agreement these goods cannot be disposed or sold without the enforcement agents consent.
36. If taxpayers refuse to sign a Controlled Goods Agreement the enforcement agent can take goods to the value of the debt whilst at the property. There are additional costs of £110 plus 7.5% for any balance due above £1,500 if goods must be removed and sold.
37. If the enforcement agent decides the value of the goods is insufficient to pay the amount outstanding and there is no prospective of making payment agreement, or the taxpayer cannot be traced the enforcement agent will normally return the Liability Order to the Council which ends the enforcement agent action.
38. If enforcement agent action proves unsuccessful, the Council will then consider whether to take further recovery action, dependent on the specific personal and financial circumstances of each individual case and with due regard to the most effective way for the Council to collect:
39. Charging Order – For taxpayers owing £1,000 or more, the Council may apply to the County Court for an Order that places a charge on the taxpayer's property and the court, in certain circumstances, empowering the sale of the property is the taxpayer does not pay. The obtaining of a charging order does not prompt automatic payment of the amount outstanding; providing there is sufficient equity in the property value following the repayment of any outstanding mortgage or other existing registered charges, it secures payment of the debt when the property is sold. Before such action is taken, the Council will always send a final letter inviting the taxpayer to a pre-arranged meeting to make a payment agreement.
40. Bankruptcy – For taxpayers owing £5,000 or more, the Council may also consider taking bankruptcy action. Before such action is taken, the Council will always send a final letter inviting the taxpayer to a

pre-arranged meeting to make a payment agreement. Bankruptcy will be considered, only as a last resort, in line with the policy in Appendix 4.

Write Offs

41. The Council recognises that where a debt is deemed to be irrecoverable, especially after all recovery options have been considered and/or taken, prompt write off of such debts is appropriate and good practice in certain circumstances and in line with the policy in Appendix 5.

Appendix 2 - Housing Benefit Overpayment Recovery Policy

Introduction

42. This policy document sets out Sandwell MBC's commitment to the recovery of Housing Benefit Overpayment in accordance with the Housing Benefit Regulations 2006 and the Housing Benefit (Persons who have attained State Pension Age) Regulations 2006
43. It is essential that Sandwell MBC demonstrates that it carries out recovery of Housing Benefit Overpayments efficiently and effectively.
44. By doing so the Council:
- Reduces losses to Public Funds
 - Provides revenue for the Council
 - Helps reduce the loss from overpayments
 - Deters fraud and error
 - Demonstrates commitment to accuracy and provision of a quality service to customers.

General Principle

45. Overpayments are established through a review of benefit entitlement, where the original decision is superseded or in rare instances the correction of an accidental error. They are amounts of benefit that have been paid to which there is no entitlement.

Prevention of overpayments

46. We will endeavour to minimise the level of overpayments by:
- Paying Housing Benefit promptly;
 - Continuously reviewing and improving our systems and working practices;
 - Actively encouraging customers to promptly report changes in circumstances.

Identification

47. Accurate and prompt identification of overpayments is important to ensure we maximise the successful recovery of the overpayment and reduce the number of complaints and appeals.
48. To help identify overpayments the council will:
- Establish the cause of the overpayment and whether it is recoverable and from whom it should be recovered.
 - Calculate underlying entitlement in all cases
 - Ensure that every overpayment has been classified correctly,
 - Notify the customer of the overpayment in accordance with current legislation
 - Determine the best method of recovery.

- Not commence recovery until the individual has had the right to dispute the decision (in accordance with the timescales set out in the legislation).
- Offer help and advice to customers wishing to dispute the decision to recover the overpayment.
- In the event of being unable to recover an overpayment, promptly submit the debt for 'write-off'.

Recoverability

49. If the overpayment was caused by misrepresentation or failure to disclose information, then the overpayment must be recovered from the person who misrepresented or failed to disclose that information.
50. If the overpayment was caused by official error it must be recovered from the person who at the time of receiving the payments, could reasonably have been expected to know that they were being overpaid.
51. An overpayment can be recovered from:
- The claimant
 - The partner, if they were members of the same household at the time of the overpayment was created
 - The person to whom the overpayment was paid

52. If a deceased person has an outstanding overpayment recovery can be sought from their estate.

Recovery from on-going Benefit

53. Where the claimant is still entitled to Housing Benefit the overpayment should be recovered from their on-going entitlement.
54. The maximum deductions are provided by the government on an annual basis
55. Where the claimant's Housing Benefit includes an earnings disregard, a disregard for Charitable / Voluntary payments or a War Pension disregard, the Housing Benefit Regulations allow 50% of the statutory disregard to be added to the claw-back rate. (It does not include the additional earnings disregard)
56. However, a customer can request any alternative method of recovery and each request would be considered on its own merits.
57. Where there is no on-going Benefit entitlement
58. If there is no on-going benefit entitlement the overpayment will be recovered via an Invoice after 31 days of an overpayment being created. This allows the customer to request a revision, appeal or make a new claim for Housing Benefit.
59. The invoice will request a first payment within 14 days from the date of the invoice. If the total overpayment is less than £60.00 the invoice will request the overpayment to be paid in one instalment. If the overpayment is over £60.00 that the overpayment will be split over 12 monthly instalments.
60. If the debtor is unable to pay in full or the instalment amounts, it is possible to make alternative arrangement which will be covered in a later paragraph.

Methods of Payment

61. It is essential to provide flexible and convenient methods of payment. At present the Council can accept payment by the following means:

- Direct Debit
- Online using our online payment system
- Credit / Debit card
- Payment Line
- Standing order
- Cheque
- Cash

Non-Payment

62. If the customer fails to make a payment following an arrangement a reminder will be issued 20 days from the date of the original Invoice.

63. A final demand will be issued if still no payment is received after 40 days from the original invoice. The final demand will request a full payment of the Housing Benefit Overpayment within 7 days.

Arrangements

64. If the customer cannot pay the overpayment invoice or meet the instalment amounts in full, they are encouraged to contact the council immediately as it may be possible to make a payment arrangement.

65. Each request will be considered on its own merits evaluating the amount due, and the customers personal and financial circumstances. It may be necessary to issue an Income and Expenditure form to obtain a clear picture of the customer's financial circumstances. The aim is to agree a realistic arrangement to collect the unpaid invoice within a reasonable time.

66. Once an arrangement is agreed between Sandwell MBC and the customer, a new invoice will be issued to the customer.

Further recovery action

67. Where the customer fails to make a payment on their arrangement or no payments are received against the outstanding invoice, further recovery action will be taken.

68. The type of action that may be taken is as follows:

- *Recovery from the Department for Work and Pensions (DWP) Benefits.* Deductions from certain DWP Benefits will be considered
- *Recovery from Landlord payments.* Where the overpayment is recoverable from the landlord the overpayment can be deducted from their next Housing Benefit payment.
- *Council Rent account that are in credit.* If the customer is a Council tenant and has a outstanding overpayment and their rent account is in credit. The credit can be used to reduce or clear the outstanding overpayment.

- *Direct Earnings Attachment.* The Council can ask an employer to deduct any Housing Benefit Overpayment of an employee direct from their earnings.
- *Debt collecting Agency.* The Council will forward any outstanding overpayment of Housing Benefit to an agreed debt collecting agency where that customer has failed to engage, and all the above alternatives are not an option.

Change of Address “Gone Aways”

69. If correspondence is returned undelivered and marked “Gone away” or similar and a forwarding address is not already known every effort is made to find a new address for the customer.
70. The Council will make all legally allowable checks on different records and systems to trace the customer to continue the recovery action.

Unrecoverable Overpayment

71. In certain circumstances the Council can decide not to recover an overpayment. Examples include:

- The customer is deceased and has left no estate to recover the overpayment from
- The customer has gone away, and the Council has been unable to trace them
- Where the overpayment is uneconomical to pursue

Write Offs

72. The Council recognises that where a debt is deemed to be irrecoverable, especially after all recovery options have been considered and/or, prompt write off of such debts is appropriate and good practice in certain circumstances and in line with the policy in Appendix 5.

Appendix 3 - Sundry Debt (Council Services) Policy

Introduction

73. The Council charges and collects income from a diverse range of activities, customers and range of public bodies and private businesses. Sundry debt does not include Council Tax, Business Rates, Housing Rent or Housing Benefit Overpayments.
74. The value of invoices raised can range significantly from a few pounds to several hundred thousand of pounds and therefore, taken together, the value of all these sundry debts is considerable.
75. It is essential that the Council recovers all collectable debt owed to it and the purpose of this policy aims to:
- Maximise the collection of the Councils income
 - Ensure that, where possible, payment up front is received ensuring whenever possible that collection of the fee or charge involved takes place prior to the service being provided so that credit is only given when essential to do so
 - Ensure clear terms and conditions of payment appear within documentation
 - Ensure invoicing and recovery procedures are carried out on an accurate and timely basis, encouraging debtors to pay promptly, and making collection and recovery activity more efficient by prioritising collection of larger debts
 - Minimise the time taken to raise invoices to within 10 days of the provision of service(s)
 - Minimise the time taken to collect charges or to effect recovery
 - Minimise the time taken to resolve invoice disputes
 - End the ongoing delivery of a non-statutory service to a customer in non-payment cases, but only where it is possible to do so.
 - Minimise the level of debt owed to the Council and its provision for bad debts
 - Minimise the incidence of debt that cannot be collected
 - Raise corporate awareness and responsibility of the importance of prompt debt recovery across all services
76. The charge must, depending on legislation, always cover the cost of providing goods or service and the costs of collection, unless the Council has taken a policy decision to subsidise the service.
77. The charge must be invoiced in an efficient and cost-effective way, ensuring that the frequency of invoices is minimised for services that are delivery on a regular and planned basis.
78. The debt will remain the responsibility of the Service in which it was raised, and recovery action will be taken by the General Debt Recovery Team. It is the responsibility of the services to assist the General Debt Recovery Team in collecting debts, ensuring that information and assistance is provided to ensure debts are collected quickly.

Corporate Responsibilities

79. All officers involved in the issuing and recovery of sundry debt invoices must ensure that:
- The Corporate Debt Recovery Policy is adhered to (specifically Appendix 3 – Sundry Debts)
 - The aims of the policy are adhered to
 - The parts of this policy that apply to their Service areas are correctly followed
 - Specific attention is paid to prohibit the practise of not resolving invoice disputes within a reasonable period
 - Budget Managers are fully aware of their responsibilities

- Relevant systems and procedures are in place
- Officers involved in the debt collection process are appropriately trained and are aware of their corporate responsibility

80. The Director of Finance (Section 151), Revenues & Benefits Service Manager with Internal Audit support will provide assurance that this Policy is adhered to and is effective.

Raising an Invoice

81. A commercial approach should be adopted where fees and charges are obtained in advance or at the time of service provision. Where goods or services provided need to be paid for after this, then the Council offers credit facilities wherever it is considered prudent to do so.

82. Prompt invoicing is essential to efficient debt collection; the longer the period, the less likely is prompt settlement. Invoices must therefore be raised within 10 days of the service being delivered or due. By raising an invoice, the originating service agrees approval to take appropriate recovery action through the General Debt Recovery Team, including court action when necessary, is granted at the time the debt is raised.

83. Invoices must not be raised for amounts of less than £40, excluding VAT, unless the invoice relates to collection of peppercorn rents, licenses or leases in connection with occupation of Council land and property. This is in line with the Council's Financial Procedure Rules.

84. For payment of amounts of £40 or less services are required to request payment up front where it is reasonable and practical to do so.

85. The service responsible for raising the invoice must ensure that the evidence of the service provided is fully validated and that the invoice is accurate and contains sufficient detail for both billing and recovery purposes. Services must ensure that all invoice information is fully completed, including:

- Customer's full name(s)
- Customer's full address(es), including postcode(s)
- Customer's contact telephone number(s)
- Customer's e-mail address
- Name of contact officer in cases of query over the service provided
- Date of supply of service
- Purchase order number (where applicable)
- Full description of the service/goods supplied
- For each type of supply – the unit price or rate, quantity or extent of goods and services
- Amount due
- VAT amount and rate of VAT charged
- Total due
- For each type of supply – the unit price or rate, quantity or extent of goods and services, VAT amount and rate of VAT charged

86. The content (narrative) on the invoice should be concise but of sufficient clarity to ensure that the customer fully understands the bill.

87. All invoices must be raised to a correctly named legal entity. In the event of non-payment, legal action cannot be taken against a non-legal entity. Legal entities are:

- Individuals - This is usually someone living at a residential address. When a request is received for a service, the person's full name (title, forename(s) and surname) must be obtained and stated. Initials are not sufficient. If the request is on behalf of more than one person then the full name of each person must be obtained and stated. The full correct postal address, including postcode, must be stated.
- Sole Traders - Where an individual is trading in his or her own name the full name of the individual as well as the business name must be obtained e.g. Mr John Smith, trading as Fast Removals. Evidence of the name of the business could be in the form of a request for services on a business letterhead. The individual's full postal address must also be requested.
- Partnerships - "LLP" must be added where applicable, otherwise the full names of one, two or more partners must be stated, followed by "trading as" (as above). If LLP is applicable the full correct business address, including postcode, must be stated, otherwise the full correct postal address(es), including postcode of the partner(s) should be stated.
- Limited companies - the name must include "Ltd" or "Plc". Invoices can be addressed to either the current registered office or to a place of business of the company. Evidence of their Limited Company Status and registered office must be obtained by requiring confirmation of the service request on their official letterhead
- Charities limited by guarantee - Companies which are charitable and also limited by guarantee can be exempted from using the term "Ltd" so, for example: "Oxfam" is a correct name. Evidence of their charitable status must be obtained by requiring confirmation of the service request on their official letterhead.
- Clubs run by a committee - the full name(s) and address(es) of the treasurer and / or the secretary, or the trustees must be stated.
- Trustees – the full name(s) and address(es) of the trustee(s) and the full name of the trust must be stated.
- Executors or Personal Representatives – must be addressed e.g. "Mr Peter Smith! Executor of James Brown Deceased or "Personal representatives of James Brown Deceased". The full postal address(es) of the executors/personal representatives must be stated.

88. An invoice should not be raised where:

- A purchase order or written agreement has not been received
- It cannot be proven that the goods and/or services have been supplied
- If the debt is already bad or doubtful

Payment Terms

89. The Council will collect monies owing to it fully and promptly in line with the Immediate payment terms as outlined on the invoice. The standard terms apply to all sundry debtor accounts raised by the Council and should not be deviated from unless with the prior approval of the Director of Finance (Section 151).
90. All requests from customers to enter into payment agreements must be referred to the Corporate Debt team regardless of the amount owed. The Corporate Debt team will set up and monitor all payment agreements.
91. Payment terms beyond the 30-day period will only be granted where a customer is not able to settle the debt in full in one payment.

92. The General Debt Recovery Team will withdraw payment terms if a debtor fails to maintain a payment agreement.

Accounting Arrangements

93. Services will receive the credit when an invoice is first raised.

94. Where debts cannot be recovered and the debt is written off, the original debt will be debited from directorate bad debt provision by way of a write off. All write offs will be considered in accordance with the Financial Procedure Rules and in accordance with the policy guidance in Appendix 5 to this policy.

95. All relevant information relating to an invoice (otherwise known as a proof of debt) should be kept until at least six years after it is first issued. If at the end of that six-year period the bill still remains unpaid but payments are being made, the supporting documentation should be retained until final settlement or write off of the debt.

96. Appropriate accounting arrangements will be put in place to ensure that the Council reclaims VAT from HMRC on a bad debt if:

- Goods/Services have been supplied and VAT has been accounted for and paid to HMRC (as output tax), but no payment (or only a part payment has been received, and
- The amount has, or is, about to be written off in the accounts, and
- Six months have elapsed from the later of the supply date and the time when payment was due, and
- The reclaim of VAT is made within three years and six months of the date the payment was due and payable or the date of supply.

97. Refunds for overpayments must be submitted by the Accounts Receivable Control Team to process and reconcile the refund request to control account and journals relating to the ledger code. Refunds will only be processed where there are no other debts outstanding and due from that customer.

98. All credit values of £1 or under will be transferred to the Councils Central Fund after the expiry of one financial year plus the current financial year. The same process will also be followed for any credit balances where General Debt/ Recovery/Accounts Receivable Control Team is unable to trace the debtor.

Dispute Resolutions

99. Where a customer disputes an invoice with the service, the service must notify the General Debt Recovery Debt team immediately to prevent the recovery process continuing. Equally, where a customer contacts the debt team rather than the service to dispute the invoice, the matter will be referred to the service responsible for raising the invoice and recovery will be held. Full notes and reasons for the dispute must be added to the customer's account.

100. To ensure the efficiency of debt collection and good customer service, all disputes must be resolved by the service responsible for raising the invoice within 20 working days of the dispute being raised. The General Debt Recovery Team must be notified of the outcome of the dispute.

101. A dispute is not resolved unless it meets one of the following conditions:

- Customer is correct and gets a full credit
- Customer is partly correct, gets a partial credit and accepts revisions
- Customer is not correct and accepts the charge

- Customer is not correct but does not accept the decision of the service and the service is prepared to support the commencement or continuation of recovery proceedings.
102. Where disputes are not resolved within 20 working days of the dispute being raised, outstanding disputes will be escalated to senior service manager within the service area initiating the invoice.
 103. Following a case referral to a senior service manager, if the service does not resolve the dispute or provide a viable reasons within a further 5 working days as to why the dispute cannot be resolved the disputed debt will be escalated to the relevant chief officer for review and resolution.
 104. For all unresolved disputes exceeding 35 working days, the General Debt Recovery team will raise a credit note to remove the debt from the system and reverse the income from the service. The service responsible for raising the invoice will be notified when this happens. It will then be the responsibility of the service for the re-raising of the invoice once the dispute is resolved, if appropriate.

Accounts subject to Recovery

105. Following the issue of invoices, unless there are payment agreement in place, reminders will be sent for all invoices unpaid or partly unpaid after 7 days past the invoice due date, i.e. day 37 after the invoice is raised.
106. If an invoice is still unpaid after a further 14 days of the invoice reminder being raised (i.e. day 51 after the invoice is raised), a further letter will be sent that explains to the customer the potential action of a referral to a debt collection agency or legal action through the County Council that may be considered by the Council
107. If, after a further 14 days, after the issue of the letter referred to in 7.2, an invoice is still unpaid (i.e. day 65 after the invoice in raised) the General Debt Recovery Ream will attempt to make telephone contact with the customer in an effort to resolve the matter. Where appropriate, payment agreements will be offered. If telephone contact cannot be made or contact is made but the customer does not wish to engage with the Council to resolve the matter, the General Debt Recovery Team will consider the most appropriate recovery route. Each case will be treated on its own merits, but the following guidance will normally be adhered to:
 108. Single or multiple debts up to £500 may be referred to the Councils contracted debt collection agents to collect the amount overdue if all previous attempts to secure payment have been unsuccessful. No additional fees will be added to the original debt.
 109. Single or multiple debts over £500 will be considered for action through the County Court if the originating service can provide the necessary supporting information to aid a successful prosecution.
 110. Consideration will be given not to take further recovery but only in cases where it is reasonable, economic and in the interests of Council Taxpayers to do so. In any case being considered for write off, the write off guidance in appendix 5 will be followed.
 111. In appropriate cases where County Court action is considered appropriate, any failure of services to provide supporting information to aid a successful prosecution will result in the General Debt Recovery Team raising a credit note to cancel the charge and the loss of income will be met by the service who raised the original invoice.
 112. For debts of £5,000 or more, the Council may also consider taking bankruptcy action through the courts if sufficient assets exist to meet the outstanding amount owing to the Council. Before such action is taken, the Council will always send a final letter inviting the customer to a pre-arranged meeting to make a payment agreement. Bankruptcy will be considered in line with the policy in Appendix 4.

113. In some instances, despite a County Court Judgement being obtained and enforcement action being taken, such action may, in some cases, fail to produce a payment towards some or all the debt due. In these circumstances, further action is limited and in these cases the invoice will be considered for write off in accordance with the write off guidance in appendix 5.

Credit Notes

114. There is a clear distinction between raising a credit note and writing off a debt.

115. A credit note to cancel or reduce a charge must only be issued to

- Correct a factual inaccuracy or administrative error in the raising of the original invoice
- Cancel an invoice where a dispute has not been resolved within 28 days
- Adjust the amount of debt due
- Cancel an invoice where the service is unable to provide sufficient documentary evidence to support the recovery of an outstanding invoice.

116. All credit notes must be supported by evidence that validates the reason for reducing or cancelling the invoice.

117. When raising credit notes, services must ensure that all information is fully completed, in the same way as invoices are raised, including:

- It must reflect an agreed reduction in value and be issued within one month of the agreement.
- Description of supply
- Rate and amount of VAT charged
- Total charge
- In addition, the invoice number and date of the original VAT invoice should be shown on the credit note.

Corporate Reporting and Monitoring

118. All Chief Officers will be issued with a monthly report to show debt levels outstanding within their portfolios. The reporting systems will show the breakdown of aged debt levels including a comprehensive breakdown of the invoices raised these within their services which remain outstanding.

119. In the interests of transparency and accountability, a half yearly report will also be presented to the chief officer's team showing debt levels across the organisation together with a full breakdown of aged debt levels within each portfolio.

Write Offs

120. The Council recognises that where a debt is deemed to be irrecoverable, especially after all recovery options have been considered and/or taken, prompt write off of such debts, including reclaiming of VAT from HMRC (where applicable) is appropriate and good practice in certain circumstances and in line with the policy in Appendix 5.

Appendix 4 - Bankruptcy Policy

Introduction

121. The Council is committed to using the most effective recovery methods available and this policy will ensure that the Council's very occasional use of bankruptcy is consistent and complies with all relevant legislation and best practice.
122. Council Tax and Business Rate regulations allow for debts over £5,000 to be considered for bankruptcy providing that Liability Orders have been obtained. For Sundry debts and Housing Benefit overpayments, bankruptcy proceedings may be taken against debtors who owe more than £5,000 where a County Court Judgement has been granted in respect of the debt.
123. The Council also recognises that serious nature of bankruptcy which may result in an insolvent person's property being vested in a trustee – someone who realises and distributes payment among the creditors in final settlement of their claims. The serious nature of this action cannot be underestimated as the consequences could result in a person losing their home and possessions, and be liable to pay a charge and statutory fees/costs associated with bankruptcy amounting to several thousand pounds
124. Given that the Council is not a preferential creditor for the purposes of bankruptcy there is no guarantee of a dividend being paid. The Council will only consider using bankruptcy as a last resort and final option and will take a cautious and diligent approach in deciding if bankruptcy is reasonable action to take.
125. Bankruptcy action takes place in the debtors local County Court with bankruptcy jurisdiction unless the debtor resides in London, in which case the action takes place in the High Court or the Central London High Court.
126. The Recovery Team will manage the administration of bankruptcy cases and proceedings in respect of Council Tax, Business Rates, Sundry Debt and Housing Benefit overpayments, with the assistance from Legal Officers in appropriate cases.

When bankruptcy Action may be taken

127. The Recovery Team may consider using bankruptcy proceedings in the following circumstances:
 - Where the debt exceeds £5,000 and the debtor appears to have sufficient assets or equity to ensure the debt is recoverable by the Official Receiver of the Insolvency Service or the Trustee in Bankruptcy.
 - Where the debtor is not prepared to make a payment agreement to clear the debt within a reasonable and acceptable timescale.
 - Where other methods of recovery are considered inappropriate or have failed and bankruptcy action, as a last resort, appears to be a fair and proportionate course of action.

Recording Information and Decisions

128. When the Council consider bankruptcy proceedings, a log of events will be maintained on the customer's account throughout the process to ensure that bankruptcy remains the most appropriate course of action.

129. Prior to commencing bankruptcy proceedings enquiries will be made of the Revenues and Benefit records to:
- Establish a debt history and whether any previous debts have been collected within a reasonable period by other means.
 - Ensure that all known benefits, discounts, and exemptions have been granted based on the information held
 - Establish whether, based on any information held, the debtor may be vulnerable or unable to deal with their day to day financial affairs or have had previous debts written off.
130. Contact will also be made with relevant portfolio to ascertain if the debtor is known to them and therefore may be vulnerable. If the debtor is currently receiving any care service further enquiries will be made with the key worker to establish if the debtor may be vulnerable by way of, for example, age, mental illness, serious learning difficulties or where it is known that the debtor is unable to deal with their own affairs. Should it be apparent the debtor has such difficulties then consideration will be given to whether the help of other agencies should be sought, and to the appropriateness of pursuing an alternative course of action, including the potential to write off in line with the policy in appendix 5.
131. If records held and enquiries with relevant Directorates do not indicate that the debtor may be vulnerable then enquiries will be made with a credit reference agency and the Land Registry to establish information about the debtor's financial standing and ownership of property and assets.
132. In the event that vulnerability is identified then details of the perceived vulnerability will be recorded. Further enquiries will then be made with the relevant support services within the Council together with possible referral to other advice agencies and to determine an alternative method of recovery.

Statutory Demand

133. Where a decision is taken to commence bankruptcy proceedings a formal 'statutory demand' for payment will be issued by the Council to the debtor and the service of the statutory demand upon the debtor is the first formal stage in bankruptcy proceedings.
134. Guidance on service requirements are set out in the Insolvency Proceedings Court Practice Direction. A letter will also be issued with the statutory demand setting out the intentions of the Council and what the debtor needs to do to comply with it.
135. The debtor will still have the opportunity to contact the Council, even at this stage and, depending on information supplied, it may still be possible to a short-term repayment arrangement. The debtor also has the right to apply to the County Court to have the Statutory Demand set aside.

Bankruptcy Petition

136. The Council may present a Creditors Bankruptcy Petition to the County Court within four months of service of the Statutory Demand Notice if the debtor has not complied with it, or if alternative payment arrangements cannot be agreed following the service of the Statutory Demand.
137. Prior to presentation of the Petition, further enquiries will be made all relevant Directorates to establish whether the debtor has become known to them during the recent process in which case the action will be reconsidered.
138. The Council is required to serve the Petition upon the debtor and guidance for service requirements are set out in the Insolvency Proceedings Court Practice Direction.

139. At this stage, the debtor is required to pay the debt in full before the hearing of the Petition at Court otherwise the Court will be asked to make a Bankruptcy Order. The Council will always support a short adjournment of the court proceedings if the debtor provides the court with evidence that they will be able to pay in full within a very short period.
140. If, between the Petition being presented to the Court and the hearing of the Petition, it becomes known that the debtor does not have the capacity to deal with the matter, then full consideration will be given to seeking an adjournment of the proceedings to enable both the debtor and the Council to obtain further advice.

Making of a Bankruptcy Order

141. If the Court awards a Bankruptcy Order, the Official Receiver of the Insolvency Service is immediately appointed Trustee in Bankruptcy.

Appendix 5 - Write Off Policy

Introduction

142. The Council recognises that where a debt is irrecoverable, prompt and regular write off of such debts is important so that the Council can budget for bad debts. An integral part of debt recovery is the effective management of bad debts to ensure that resources are applied efficiently to the collection of monies outstanding which can reasonably be expected to be collected.
143. The Council will seek to minimise the cost of write offs to the local taxpayers by taking all necessary and appropriate recovery action to recover what is due. All debts will be subject to the full collection, recovery and legal procedures and considerations as outlined in this Corporate Debt Recovery Policy.
144. Write offs will be carried out in accordance with the Councils Financial Procedure Rules, and only in cases where
- The demand or invoice has been raised correctly and is due and owing; **and**
 - There is a justified reason why the debt should no longer be pursued.
145. The Director of Finance has delegated authority to write off debts up to £24,999. All debts considered for write off in excess £25,000 will be referred to Cabinet member for Finance and Resources for approval.
146. Debts will normally only be considered for write off where the account is 'closed' and there are no reoccurring debts. Only in exceptional circumstances will amounts on 'live' and ongoing accruing debts be considered for write off. All such cases must demonstrate that further recovery will not achieve collection of the debt.
147. The Council will record all write off decisions.

Reasons for Write Off

148. Is it not possible to list every possible scenario which could make a debt suitable for write off, however the following reasons capture the main reasons why debts become irrecoverable:
149. Absconded / No Trace The debtor has left the address listed on the invoice/bill and all reasonable attempts, including using trace agents, to find the debtor have failed.
150. Deceased The debtor has passed away and there is evidence of in-sufficient or no funds in the deceased persons estate to pay the amount outstanding
151. Debt 'out of time' Debts over 6 years old and where a Liability Order has not been granted (Council Tax and Business Rates), or no contact has been made and no payments have been received (in accordance with the Limitation Act 1980 as amended).

Small Debts and debts

152. Uneconomical to pursue When all recovery processes have been tried or considered and where the cost of proceeding to recover would be cost prohibitive to the Council and to its taxpayers.
153. Debts subject to a Debt Relief Order Where debts owed to the Council are subject to and included in a Debt Relief Order and cannot be recovered.

154. Bankruptcy The debtor is declared bankrupt and sums due before the date of bankruptcy cannot be recovered.
155. Companies in Liquidation/ The Company is a Limited Company registered with Wound Up / Dissolved Companies House and no longer exists and there is Struck Off no means of recovering the debt.

Conditions for re-claiming VAT on Bad Debts

156. The Council will be entitled to a refund of VAT from HMRC on any bad debts (excluding Council Tax, Business Rates and Housing Benefit Overpayments) if the conditions prescribed below are met:
- Goods and services have been supplied and VAT has been accounted for and paid to HMRC but no payment (or only a part payment – see 3.4) has been received.
 - The debt has, or is, to be written off in the accounts and transferred to a bad debt account
 - The debt must not have been assigned
 - The debt has remained unpaid (or partly unpaid) for six months or more after the later of the date payment was due or the date of the supply of the goods or services
 - The re-claim of VAT is made within three years and six months of the later of the date payment was due or the date of the supply of the goods or services.
157. The Council is required, in accordance with HMRC guidance, to retain copies of all invoices and bad debt account details for a fixed period of six years
158. VAT on bad debts will be re-claimed on the monthly VAT return, ensuring that appropriate VAT codes are debited with the appropriate amounts to reduce the amount of the write off recorded against the appropriate bad debt provision for the relevant Directorate.
159. Where the Council is re-claiming VAT on debts where part payment is received, the entitlement to bad debt relief on VAT is based on the amount outstanding for the supplies made. For a single supply, where no payment is received, the amount of VAT accounted for can be reclaimed. If a part payment of the debt is received, a refund can only be claimed on the VAT relating to the amount still unpaid.
160. HMRC advise that payments should be allocated to the earliest supply made unless the customer specifies that a payment is for a particular supply and pays for that supply in full.
161. In bad debt cases where everything except the VAT element is paid, if the customer refuses to pay the VAT element of an invoice and this is the only element outstanding, relief is limited to the VAT element of the total debt outstanding. For example, if the charge was £100 (which was paid) and £20 VAT remains outstanding, the Council is entitled to re-claim VAT of £3.33 (i.e. 1/6 of £20).
162. Any bad debt relief claimed on sales must be at the same rate of VAT as used for those sales, that is, 20% from 4 January 2011, 17.5% from 1 January 2010 to 3 January 2011 and 15% from 1 December 2008 to 31 December 2009.
163. If VAT is re-claimed on a bad debt and a payment is later received from the customer, the VAT element included in the payment must be paid over to HMRC in the tax period in which the payment is received.
164. For any technical queries on VAT treatment of invoices please refer to the Council's Tax Advisor.

Revenues and Benefits Service
Council Tax Award of Discount Policy

Contents

Revenues and Benefits Policy Framework

Recommendations

Alternative Options

Implications

Annexes

Background Papers

Corporate Debt Recovery Policy

Prevention of overpayments

Council Tax Award of Discount Policy

The level of Council Tax discounts

Empty but furnished property

Empty & unfurnished property

Uninhabitable property

Long term empty property “Empty Homes Premium”

Appeals

Council Tax Discretionary Reduction Policy

(Under S13a 1C of the Local Governance Finance Act 1992)

Exceptional Financial Hardship

Crisis – subsidence, fire, etc

Government Schemes

Care Leavers

Other circumstances

Period of Award

Administration

Responsible Officers

Decision making process

Changes of circumstances

Notification

The right to seek a review and appeals

Notification of review/re-determination of decision

Payment of Award

Overpayment of reduction

Fraud

Complaints

Discretionary Housing Payment Policy (DHP)

Statement of objectives

Local Welfare Provision

Considerations for an award

- The scheme is purely discretionary, a resident does not have a statutory right to an award

The LWP will consist of 2 key aspects of support:

Planned Support

Responsive/Emergency Support

Forms of Support

Eligibility

Exclusions

Benefit Sanctions

Universal Credit- Waiting period

How to request Support

Decision making process

Value of Awards

Outcome

Out of Hours Arrangements

Statement of Objectives

Criteria for using powers

Period of relief

Responsible Officers

Decision making process

Changes of circumstances

Notification

Payments

The right to seek a review

Notification of review/re-determination decision

State Aid/Subsidy Control Regulations

Charity and non-profit organisations

RELIEF INTRODUCED BY THE LOCALISM ACT 2011

Section 69 “Localism Act Relief”

PART OCCUPIED/PART VOID SECTION 44A RELIEF (“S44A”)

Supporting Small Businesses Scheme (“SSBR”)

DISCRETIONARY RELIEFS INTRODUCED DURING 2023/24 and 2024/25

Retail, Hospitality and Leisure Relief 2023/24

Retail, Hospitality and Leisure Relief 2024/25

Key Criteria for Retail, Hospitality and Leisure relief Financial Year 2023/24 and 2024/25

Who can apply

Retail Discount Exclusions

Heat Network Relief

Local Newspaper Relief

Eligibility Criteria

Exclusions

Applications

The Maximum Award

Future Reliefs in 2024/25

State Aid/Subsidy Control Regulations

Equalities

Administration of the scheme

Legislation

Introduction

1. The Local Government Finance Act 1992 provides Local Authorities with the necessary powers to reduce Council Tax by awarding discounts where specific prescribed circumstances prevail.

Each Local Authority has the right to set the level of empty property discounts to be levied on Council Tax accounts in their area.

General principles/ regulations

2. Section 11(A) of the Local Government Act 1992, introduced by Section 75(1) of the Local Government Act 2003 gives Local Authorities the flexibility to determine what, if any, discounts should be applied to empty properties.
3. Section 11B of the Local Government Finance Act 1992, introduced by Section 12 of the Local Government Finance Act 2012, allowed for Local Authorities to charge an amount for Council Tax where properties have remained empty and unfurnished for a period of 2 years or more. The charges were further amended by the Rating (Properties in Common Occupation) and Council Tax (Empty Dwellings) Act 2018. This is known as an 'Empty Homes Premium' and the charges are shown in Section 3 below.
From 01 April 2024 based on the recent Levelling up and Regeneration Bill of 2022 a further amendment to this section of the Local Government Finance Act will allow for Local Authorities to charge an amount for Council Tax where properties have remained empty and unfurnished for a period of 1 year or more.
The Bill also recognises the impact that high levels of second home ownership can have in some areas and will introduce a new discretionary council tax premium on second homes of up to 100%.

Processes for services / providers

4. The purpose of this policy is to outline the level of discount that Sandwell has resolved to apply under the regulations highlighted in Section 2 above.
5. Discounts will be applied based on information received, Council Tax accounts will be updated, and revised bills issued accordingly.

The level of Council Tax discounts

Empty but furnished property

6. Properties which are unoccupied but furnished:
7. No discount is applied which means an empty furnished property has a full 100% Council Tax charge levied.
8. 100% Council Tax is payable from the date a property becomes empty but furnished, regardless of any change in ownership.
9. This 0% discount is known as a 'Prescribed Class B' (or 'PCLB') discount

10. From 01 April 2025 (following 12 month advanced notice)
11. Properties which are unoccupied but furnished:
12. No discount is applied which means an empty furnished property has a full 100% Council Tax charge levied.
13. A second home premium will also be applied to these properties and will therefore attract an additional 100% charge
14. 200% council tax is payable from the date a property becomes empty but furnished, regardless of any change in ownership.

Empty & unfurnished property

15. Properties which are unoccupied and unfurnished:
16. No discount is applied which means an empty & unfurnished property has a full 100% Council Tax charge levied.
17. 100% Council Tax is payable from the date a property becomes empty and unfurnished, regardless of any change in ownership.
18. This 0% discount is known as a 'Prescribed Class C' (or 'PCLC') discount
19. After two years, prior to the 1st April 2024 additional premiums for long-term empty homes will apply. (See below)
20. From the 1st April 2024 these additional premiums will now apply after one year

Uninhabitable property

21. Properties which are uninhabitable:
22. No discount is applied which means uninhabitable property has a full 100% Council Tax charge levied.
23. 100% council tax is payable from the date a property becomes empty and uninhabitable, regardless of any change in ownership.
24. This 0% discount is known as a 'Prescribed Class D' (or 'PCLD') discount
25. The maximum length of this discount is one year, after which, if it is empty and unfurnished, it will change to a 0% Prescribed Class C discount (100% charge)
26. After two years, prior to the 1st April 2024 additional premiums for long-term empty homes will apply.
27. From the 1st April 2024 these additional premiums will now apply after one year.
28. Some exceptions will apply once confirmed by the government

Long term empty property - 'Empty Homes Premium'

29. Prior to 1st April 2019, properties which had been empty and unfurnished for two years or more were charged an additional 50% 'empty premium' which generated a Council Tax charge of 150%. During the period 1st April 2019 and 31st March 2024 properties which are empty and unfurnished for two years or more are charged an additional 100% 'empty premium' which generates a Council Tax charge of 200%.
- From 1st April 2024 onwards, a 100% 'premium' will apply to homes empty over 1 year, generating a Council Tax charge of 200%.
 - From 1st April 2020 onwards, a 200% 'premium' applies to homes empty for over 5 years, generating a Council Tax charge of 300%.
 - From 1st April 2021 onwards, a 300% 'premium' applies to homes empty for over 10 years, generating a Council Tax charge of 400%.

The appropriate premium shall apply in all cases 2, 5 or 10 years from the date the premises first became empty.

Some exceptions will apply to the additional charge after 12 months and these are to be confirmed by the government.

Appeals

30. Liable parties can appeal under S16 of the Local Government Finance Act 1992) if they disagree with either:
- the decision to treat a property as empty and hence apply empty property charges on a particular account based upon facts of that *individual case*; and/or
 - the levy of an Empty Homes Premium on a particular account based upon facts of that *individual case*
31. In the case of an individual appeal under S16 of the Local Government Finance Act 1992, appeals should initially be made in writing to Sandwell MBC. If still aggrieved, appeals may be made to the Valuation Tribunal Service.
32. However the principle itself of applying 0% discount on empty property and/or the levy of Empty Homes Premium charges in Sandwell is *not* open to general appeal as it is the resolution of the Council and as such can only be appealed via Judicial Review

Policy Review

33. This policy will be reviewed on an annual basis.

Equalities

34. This policy has been produced in line with the Council's obligation to the Public Sector Equality Duty provided by the Equality Act 2010. No adverse impact on any protected characteristic has been identified as a result of this policy.

Revenues and Benefits Service
Council Tax Discretionary Reduction Policy
(Under S13a 1C of the Local Government Finance Act 1992)

Meeting Ambition 10

Contents

Exceptional Financial Hardship

Crisis – subsidence, fire etc

Government Schemes

Care Leavers

Other Circumstances

Period of Award

Administration

Responsible Officers

Decision Making process

Change of circumstances

Notification

The right to seek a review and appeals

Notification of review/re-determination of decision

Payment of Award

Overpayment of reduction

Fraud

Complaints

Policy Review

Equalities

Introduction

1. Section 13a 1C of the Local Government Finance Act 1992 allows the Council to reduce the amount of Council Tax payable.
2. Legislation does not dictate the circumstances in which reductions apply and therefore the Council must use discretion in deciding whether or not to use these powers.
3. The Council is required to pay for any awards applied under this legislation out of its own funds and therefore awards must meet the underlying principal of offering value for money to tax payers.

General principles / regulations

4. Section 13a (1c) of the Local Government Finance Act 1992 (as amended by section 76 of the Local Government Act 2003) gives power to a Billing Authority (the Council) as below:
 - Where a person is liable to pay Council Tax in respect of any chargeable dwelling for any day, the Billing Authority for the area in which the dwelling is situated may reduce the amount which he is liable to pay as respects the dwelling and the day to such extent as it thinks fit.
 - The power under subsection (1) above includes power to reduce an amount to nil.
 - The power under subsection (1) may be exercised in relation to particular cases or by determining a class of case in which liability is to be reduced to an extent provided by the determination.

Process for services

4. Policy overview
5. The purpose of this policy is to outline the conditions that should be satisfied in order for Sandwell MBC to consider a reduction under section 13A (1c) of the Local Government Finance Act 1992.
6. The policy is intended to enable the Council to provide a reduction to those people in need of help due to severe financial hardship and those most vulnerable residents.
7. Each case will be treated strictly on its own merits in accordance with the criteria and process laid down by the Council.

8. The features of the Sandwell's Section 13A (1c) policy are that:
- It is a discretionary reduction - There is no statutory right for any council taxpayer to receive a discretionary reduction.
 - The operation of the reduction is for the Council to determine
 - The Council may choose to vary the way in which funds are allocated according to community needs
 - If the applicant is dissatisfied with any decision taken on a claim that they have made they can ask for a review/make an appeal in line with Section 3.4 of this Policy
9. Where the scheme relates to a Government Scheme, as referenced but not limited by Section 3.2, the features of the scheme will be as defined by Government or, where local discretion is allowed, as defined by the Council for that specific instance.
10. Requests for Council Tax Discretionary reduction in liability should be made by contacting the Council to discuss your circumstances. We will issue a 'Section 13A' application form where appropriate, which should then be completed and submitted to the Revenue and Benefits Service.

Criteria for using powers

11. Each application shall include the following information:
- The amount of reduction being requested
 - The reason for the request (i.e. why is the reduction needed)
 - The period of time the reduction is required (e.g. the full financial year, part of a financial year or some of that period of time)
 - The steps that have been taken to meet or mitigate the Council tax liability (i.e. any other discounts or reductions awarded)

Section 3.2 Circumstances where reduction will be considered

Exceptional Financial Hardship

12. In accordance with Schedule 1a of the Local Government Finance Act, the Council has a Council Tax Reduction Scheme which provides support, through a discount, to those deemed to be in need of financial help. The Scheme has been designed to take into account the financial and specific circumstances of individuals through the use of applicable amounts, premiums and income disregards.

13. Applications will be accepted under this part of the policy from people who have qualified for support under the Council Tax Reduction Scheme but who are still experiencing severe financial hardship. Other taxpayers may also apply; however the Council would normally expect the taxpayer to apply for Council Tax Reduction in any case where there is potential entitlement.

14. As part of the process of applying for additional support, the taxpayer must supply evidence to substantiate their application including but not limited to:

- Making a separate application for assistance.
- Providing full details of their income and expenditure.
- Being able to satisfy the Council that they are not able to pay their Council Tax either in part or full.
- Accepting assistance from either the Council or third parties such as the Citizen Advice (CA) or similar organisations to enable them to manage their finances more effectively including the termination of nonessential expenditure;
- Identifying potential changes in payment methods and arrangements to assist the applicant.
- Assisting the Council to minimise liability by ensuring that all discounts, exemptions and reductions are properly granted.
- Being able to demonstrate that all reasonable steps have been taken to meet their full Council Tax liability including applications for employment or additional employment, alternative lines of credit.
- Having no access to assets that could be released and used to pay their Council Tax.
- Maximising their income through the application for other welfare benefits, cancellation of non-essential contracts and outgoings and identifying the most economical tariffs for the supply of utilities and services generally.

15. The Council will be responsible for assessing applications against this policy and an officer will consider the following factors in the decision-making process:

- Current household composition and specific circumstances including disability and/or caring responsibilities.
- Current financial circumstances.
- Determine what action(s) the applicant has taken or needs to take to alleviate the situation.
- Consider alternative means of support that may be available to the applicant by:
 - Re-profiling council tax debts and/or other debts.

- Applying for a Discretionary Housing Payment for Housing Benefit (where applicable);
 - Maximising other benefits.
 - Reducing Council Tax debt by way of any applicable reductions
 - Council Tax Support (CTR)
 - Council Tax statutory exemptions
 - Council Tax discounts
 - Council Tax reductions for disabilities
 - Determining whether in the opinion of the decision maker the spending priorities of the applicant should be re-arranged.
- Requests can be made at any time, however the reduction will generally be awarded from the date the council identifies that the conditions for the discount are met or from the 1st April of the current financial year, whichever is later.
 - Where extenuating circumstances are identified, the reduction may be backdated into a previous financial year.

Crisis – subsidence, fire etc.

16. The Council will consider requests for reduction from council tax payers who, through no fault of their own, have experienced a crisis that has made their property uninhabitable, such as a fire, subsidence, flooding caused by burst pipes etc.
17. This discount no longer relates to weather related flooding, which is now covered by a specific government scheme
18. To be considered, the resident must remain liable to pay council tax at the property. They must have no recourse to compensation/ insurance payments, nor have recourse to any statutory exemptions or discounts.
19. All such requests must be made in writing detailing the exact circumstances of why the reduction is required and specifying when the situation is expected to be resolved.
20. In order to consider applications the council may need to consult with other organisations as appropriate.

Government Schemes

21. From time to time Government may introduce a specific scheme in response to an event such as a natural disaster (e.g. flood relief schemes).
22. The Council will not consider requests from taxpayers where government guidance or policy provides for a reduction in liability in specific circumstances.

Care Leavers

- The Council will consider granting a discount of up to 100% for care leavers aged from 18 to 25.
 - The relief will be granted whether the resident care leaver is jointly liable with another person.
 - The discount will also apply to qualifying care leavers living in Houses of Multiple Occupation; however the Council would expect the landlord to evidence that they have reduced the rent for the care leaver accordingly. If not, any care leaver discount awarded may be removed from the landlord's Council Tax account
 - This award will offer help to young people whose only support is from the Council by relieving some of the initial financial pressure felt when moving into independent accommodation and having to pay Council Tax for the first time.
 - This reduction would sit alongside a number of other financial arrangements available to care leavers.
 - Applications will only be considered where the following criteria is met and evidenced:
 - Sandwell Metropolitan Borough Council must have been the corporate parent of the individual until they reached the age of 18. If a young person meets the qualifying status post 18 years of age, they will also be considered for this reduction.
 - A number of care leavers will be entitled to Council Tax Reduction & this must be claimed before any discretionary reduction is applied.
 - If the care leaver moves out of Sandwell and subsequently returns, they will be entitled to a reduction for any period they are liable for Council Tax in Sandwell as long as the other conditions are satisfied.
23. The amount and period of reduction will be as follows:
- A maximum discount of up to 100% may be awarded to any care leaver between the ages of 18 and 25 living in Sandwell.

- A discount of 25% will be awarded if the care leaver lives with another person who is not a care leaver
- A discount of 100% will be awarded if the care leaver lives alone, or lives with another person who is also a care leaver
- The reduction will only be applied after any other qualifying reliefs/ discounts have been awarded. If there is still an amount owing at this point discretionary relief will be awarded to ensure that nothing is payable.
- The reduction can be backdated to the 1 April of the financial year in which either an application for a discount is received or the council identifies that the conditions for the discount are met.
- The reduction can be backdated prior to that date if deemed appropriate.
- Where the liability started after the 1 April of that financial year, then reduction will be awarded from the date the liability started

Tenants in Houses of Multiple Occupation

24. On 01 December 2023 the Government announced changes to regulations for Houses of Multiple Occupation to ensure they are valued as a single dwelling, however, it is recognised that some tenants may have suffered financial hardship as a result of Council Tax being charged on individual rooms.
25. In cases where the property has been re-banded into multiple bands, tenants may be unaware about the change in their council tax liability and may be in arrears.
26. In such circumstances, the Council may consider using the discretionary powers under section 13A(1)(c) of the Local Government Finance Act 1992 to apply a discount to tenants' liability.
27. All such requests must be made in writing detailing the exact circumstances of why the reduction is required and the Council will make the necessary investigations into the individual's financial situation.

Other Circumstances

28. The Council may consider discretionary reduction requests based on other circumstances, however the Council must be of the opinion that the circumstances relating to the request warrant further reduction in their liability for Council Tax having regard to the effect on other Council Tax payers.
29. No reduction will be granted where any statutory exemption or discount could be granted.
30. No reduction will be granted where it would conflict with any resolution, core priority or objective of the Council.

Period of Award

31. Reduction in liability will commence from the date of application or the date when the need for financial help arose. Any reduction allowed will generally only apply in the current financial year and hence the earliest start will be 1st April of the existing financial year in which the request was received, unless good cause can be shown as to why an application was not made sooner, or there are extenuating circumstances that warrant a backdate of the reduction into a previous year.
32. The reduction will end on either the last day of the current financial year or the date on which the need for the reduction was removed, whichever date is earlier.

Administration

Responsible Officers

33. The responsibility for making discretionary decisions will rest with the Director of Finance.
34. The Revenues and Benefits Service will liaise with the customer in each case to obtain sufficient evidence and information (in line with the criteria as laid out in this policy) to make a decision in their case.

Decision making process

35. The Council will decide every application for a reduction in liability where the customer has satisfied the required criteria as laid out in this policy.
36. The decision-making process will involve:
 37. Stage1: The Revenues and Benefits Service Manager making a recommendation to the Director of Finance, having considered each case on 'its merits' against the information provided by the customer.
 38. Stage 2: The Director of Finance will decide whether to apply the reduction to reduce the charge accordingly.

Changes of circumstances

39. The customer has a duty to notify the Council where a change in circumstance would affect the granting of the reduction.

Notification

40. The Council will notify a customer of any entitlement to a reduction within 14 days of receiving sufficient information to make a decision.
41. The Council will notify a customer of any changes to entitlement within 14 days of receiving sufficient information to make a decision.

The right to seek a review and appeals

42. Appeals against the Council's decision may be made in accordance with Section 16 of the Local Government Finance Act 1992.
43. The Council Taxpayer must in the first instance write to the Council outlining the reason for their appeal. Once received the Council will reconsider its decision and notify the Council Taxpayer accordingly.
44. Where the Council Taxpayer remains aggrieved, a further appeal can then be made to the Valuation Tribunal. This further appeal should be made within 2 months of the decision of the Council not to grant any reductions. Full details can be obtained from the Councils website or from the Valuation Tribunal <http://www.valuationtribunal.gov.uk>

Notification of review/re-determination of decision

45. The Council will aim to notify a customer of its decision within 14 days of receiving a request for a review/re-determination.

Payment of Award

46. All awards will be made by crediting the award value to the Council Tax account to which it applies.
47. If by crediting the award, the account moves to an overall credit balance, a refund of that balance will be considered in the normal manner.

Overpayment of reduction

48. If the council becomes aware that the information contained in an application for a reduction was incorrect, or that relevant information was not declared (either intentionally or otherwise) the Council may seek to recover the value of any award made as a result of that application.
49. The award will be removed from the relevant Council Tax account and any resulting balance will be subject to the normal methods of collection and recovery applicable to such accounts.

Fraud

50. The Council is committed to protecting public funds and ensuring funds are awarded to the people who are rightfully entitled to them.
51. An applicant who tries to fraudulently claim a reduction by falsely declaring their circumstances, providing a false statement or evidence in support of their application, may have committed an offence under The Fraud Act 2006.
52. Where the Council suspects that such a fraud may have been committed, this matter will be investigated as appropriate and may lead to criminal proceedings being instigated.

Complaints

53. The Council's 'Compliments and Complaints Procedure' (available on the Councils website) will be applied in the event of any complaint received about this policy.

Policy review

54. The policy will be reviewed annually by the Revenue and Benefits Service, or sooner if appropriate, to take account of operational adjustments and or changes to legislation.

Equalities

55. This policy has been produced in line with the Council's obligation to the Public Sector Equality Duty provided by the Equality Act 2010. No adverse impact on any protected characteristic has been identified as a result of this policy.
56. However, due to the discretionary nature of decision making the Revenues and Benefits Service will randomly sample decisions made to ensure consistency.

Revenues and Benefits
Service Flood Relief Policy

Meeting Ambition 10

Contents

Introduction

General Principles/regulations

Community Recovery Grant

Business Recovery Grant

Council Tax Discount Scheme

Business Rate Relief Scheme

Scheme Administration

Decision Making Process

Notification

Reviews and Re-determination of a decision

Overpayment of awards

Fraud

Policy Review

Equalities

Introduction

1. In a severe weather event with significant wide area impacts, local authorities may need central support to help their communities and businesses return to normal.
2. Section 13a 1c of the Local Government Finance Act 1992 allows the Council to reduce the amount of Council Tax payable and Sandwell's existing Discretionary Policy provides for assistance where flooding occurs in a one-off situation.
3. In December 2017 the government introduced a Flood Recovery Framework which provides local authorities in England with a core package of business and community recovery support.
4. The government will decide when this support will be made available as weather incidents with localised impact will not usually trigger a recovery support package. Funding might typically be deployed when facing severe weather which impacts multiple numbers of local authorities, such as those where nationwide storms take place.
5. This policy is provided to ensure the Council is prepared should a core scheme be activated and will allow suitable preparations to be made in respect of planning for flood events.

General Principles / regulations

6. The core package introduced through the Flood Relief Framework comprises of the following schemes:
 - Community recovery grant
 - Business recovery grant
 - Council Tax discount scheme
 - Business Rates relief scheme
7. If the government instruct the Council that a core scheme is activated any upfront funding provided will be distributed based on the initial estimated numbers of eligible households and businesses reported by the authority.

Community recovery grant

8. Scheme Overview
9. A £500 grant will be paid to the Council for each eligible household badly affected by the relevant weather event. Authorities will be expected to pass these grants directly onto eligible households.
10. Funding will be paid to Council's via Section 31 grant based on the number of households estimated to be eligible.

11. Eligible Households
12. Primary residences – Households whereas a result of the relevant weather event flood water entered the habitable areas of the residence or
Flood water did not enter into the habitable areas, but the Council regards that the residence was otherwise considered unliveable for any period of time.
13. Second homes, empty homes and student accommodation are not eligible under the scheme.
14. HMO's should be considered 'one front door' except where they are separated for Council Tax purposes and blocks of flats should be treated in the same way.

Business recovery grant

15. Scheme Overview
16. A £2500 grant will be paid to the Council for each eligible business to help support recovery in the aftermath of a severe weather event. Authorities will be expected to pass these grants directly onto eligible businesses.
17. Funding will be paid to Council's via Section 31 grant based on the number of businesses estimated to be eligible.
18. The scheme covers small and medium sized businesses within flooded areas. Where larger businesses have been seriously affected this should be discussed as early as possible with the Council's MHCLG Recovery Liaison Officer and DLUHC. Councils should consider any other ways in which it can help larger businesses.
19. Eligible Businesses
20. Small and medium sized businesses:
 - Directly impacted by the weather event, for instance where there was flood damage to the property, equipment, and/or stock, or;
 - Indirectly impacted by the weather event and as a result of flooding have directly suffered a loss of trade. This might apply where for instance there was flood damage to the property, equipment and or stock or the business has no/restricted access to premises, equipment or stock, restricted access to customers, suppliers and/or staff.
21. Funding should not be used to reward poor business practice or for routine expenses or costs that are recoverable elsewhere.

Council Tax discount scheme

22. Scheme Overview
23. Local authorities have discretion to reduce Council Tax liability under S13A 1C where the Flood Relief Scheme is activated following severe weather. The following discounts can be applied and will be refunded back to the Council by DLUHC:

24. 100% discount for a minimum of 3 months or while anyone is unable to return home if longer for primary residences whereas a result of the relevant weather event:
- Flood water entered into the habitable areas or;
 - Flood water did not enter the habitable areas but the local authority regards that the residence was otherwise considered unliveable for any period of time
25. And
- 100% Council Tax reduction on temporary accommodation for anyone unable to return to their home, in parallel with the discount on their primary residence where applicable.
26. Funding will be paid to Council's via Section 31 grant and will typically be paid retrospectively considering actual spend at the end of the financial year.
27. Eligible Households
28. Primary residences – Households whereas a result of the relevant weather event flood water entered the habitable areas of the residence
29. Unliveable households may be determined based on the guidelines below:
- Where access to the property is severely restricted (e.g. upper floor flats with no access);
 - Key services such as sewage, drainage and electricity are severely affected;
 - The adverse weather has resulted in other significant damage to the property such that it would be, or would have been, advisable for residents to vacate the premises for any period of time, regardless of whether or not they actually vacate;
 - Flooded gardens or garages will not usually render a household eligible but there may be exceptions where it could be demonstrated that such instances mean effectively that the property is unliveable
30. Residences impacted in multiple flood events can receive repeat support where it is made available by the government in respect of separate weather events.
31. Where the scheme is activated concurrently for two separate instances of flooding within 3 months of each other, the two discount periods would run concurrently.

Business rate relief scheme

32. Scheme Overview
33. Where the Business Rates Relief Scheme is activated following severe weather the government will provide funding up to State Aid de minimus levels for eligible authorities to grant 100% rate relief of three months, or until the business is able to resume trading from the property if longer.
34. Funding will be paid to Council's via Section 31 grant and will typically be paid retrospectively in light of actual spend at the end of the financial year.
35. Eligible Businesses

- The hereditament was directly impacted by the relevant weather event, for instance flood damage to the property, equipment, and/or stock; or the business could not function due to lack of access to premises, equipment and/or stock as a result of the relevant weather event, and no alternatives were available

36. And

- Business activity undertaken at the hereditament is adversely affected as a result; and
- The rateable value of the hereditament is less than £10 million

37. Hereditaments occupied by the Billing Authority are not eligible.

38. In considering whether the business activity has been adversely affected the Council should consider the impact of the flooding in the full context of all business activities undertaken at the hereditament. Very small or insignificant impacts should not be considered for this scheme.

39. The Council could decide to offer further discretionary discounts outside of this scheme.

40. The relief should be calculated ignoring any prior year adjustments in liabilities which fall liable on the day.

41. Ratepayers that occupy more than one property may be granted relief within the scheme for each of their eligible properties.

42. Businesses impacted in multiple flood events can receive repeat support where it is made available by the government in respect of separate weather events.

43. Where a new hereditament is created as a result of a splits or merger from a hereditament which for the day immediately prior to the split or merger met the criteria for the scheme, funding will be provided to allow relief to be given for the remaining balance of the three months.

44. If the ratepayer in a hereditament changes the relief will continue to be given.

45. Hereditaments empty at the time it was flooded will not qualify for a payment via this scheme. If it becomes empty after the flood, then it will receive the normal 3 or 6 months empty property rate free period or will continue to receive the balance of the flooding relief.

46. Where a seriously damaged property is taken out of the rating list it is not liable for business rates. Once the property returns to the rating list it may be eligible for any remaining period of flood relief.

Scheme Administration

47. Responsible Officers

48. The Revenues and Benefits Service will primarily oversee the award of grant payments applicable to any of the schemes and reductions in Council Tax and Business Rates as detailed in this policy.
49. Decision making process
50. The government will determine when a severe weather event has taken place and in turn when the Flood Recovery Framework applies.
51. Where an extended recovery period is anticipated, DLUHC Recovery Liaison Officers will take over from DLUHC Government Liaison Officers to act as a single point of contact between local authorities and central government for the duration of the recovery period.
52. The Council's designated Liaison Officer should be informed of any property, infrastructure or wider impacts that may be cause for concern to aid cross-government discussions around the need for particular recovery support.
53. Decision making process
54. The Council will notify a customer of any entitlement to a grant or relief within 14 days of receiving sufficient information to make a decision.
55. The Council will notify a customer of any changes to entitlement within 14 days of receiving sufficient information to make a decision.
56. Reviews and re-determination of a decision
57. The Council will investigate any challenges against decisions made in respect of the scheme and will aim to notify a customer of its decision within 14 days of receiving a request for a review/redetermination.
58. Payment of Awards
59. Awards payable through Community Recovery Grant or Business Recovery Grant Schemes will be made payable through the Councils electronic finance systems into customer bank accounts.
60. Awards payable through the Council Tax Discount and Business Rate Relief Schemes will be made by crediting the award value to the Council Tax or Business Rates account to which it applies.
61. Overpayment of Awards
62. If the council becomes aware that the basis of information received to pay a grant or relief was inaccurate or incorrect or that relevant information was not declared (either intentionally or otherwise) the Council may seek to recover the value of any award.
63. Awards will be removed from the relevant Council Tax or Business Rates account and any resulting balance will be subject to the normal methods of collection and recovery applicable to such accounts.

64. Fraud
65. The Council is committed to protecting public funds and ensuring funds are awarded to the people who are rightfully entitled to them.
66. An applicant who tries to fraudulently claim a relief by falsely declaring their circumstances, providing a false statement or evidence in support of their application, may have committed an offence under The Fraud Act 2006.
67. Where the Council suspects that such a fraud may have been committed, this matter will be investigated as appropriate and may lead to criminal proceedings being instigated.
68. Complaints
69. The Council's 'Compliments and Complaints Procedure' (available on the Council's website) will be applied in the event of any complaint received about this policy.

Policy review

70. This policy will be reviewed annually by the Revenue and Benefits Service, or sooner if appropriate, to take account of operational adjustments and or changes to legislation.

Equalities

71. This policy has been produced in line with the Council's obligation to the Public Sector Equality Duty provided by the Equality Act 2010. No adverse impact on any protected characteristic has been identified as a result of this policy.
72. However, due to the discretionary nature of decision making the Revenues and Benefits Service will randomly sample decisions made to ensure consistency.

Revenues and Benefits Service
Discretionary Housing Payment Policy (DHP)

Meeting Ambition 10

Policy Statement

1. Sandwell MBC's objective is to treat every application for a Discretionary Housing Payment (DHP) on its individual merits.

Introduction

2. Discretionary Housing Payments were introduced in July 2001 and the Local Authority is responsible for administration of the DHP scheme.
3. A DHP may be awarded where the Local Authority determines that a Housing Benefit or Universal Credit claimant requires further financial help towards their housing costs.
4. A DHP can be awarded to help cover:
 - Shortfalls between the rental liability and payment of Housing Benefit or payment of Universal Credit (Housing element)
 - One off DHP award to help towards removal costs
 - One off DHP award to help with rent deposits
 - One off DHP award for rent in advance.
5. Effective operation of the DHP scheme contributes to Sandwell Councils 2030 vision.

General principles/ regulations

6. The Discretionary Financial Assistance Regulations 2001 (SI 2001/1167) ensures the DHP scheme covers the introduction of Universal Credit.

Process for services

7. The purpose of this policy is to specify how Sandwell Revenues and Benefits Service will operate the scheme and to indicate some of the factors that will be considered when deciding if a DHP can be awarded. Each case will be treated strictly on its own merits and all claimants will be treated equally and fairly when the scheme is administered.
8. The Revenues and Benefits Service is committed to working with the local voluntary sector, social landlords and other interested parties in the Borough to maximise entitlement to all available state benefits and this will be reflected in the administration of the DHP scheme. The Revenues and Benefits Service operates within the Council's anti-poverty strategy and is committed to the equitable operation of a DHP scheme.

Statement of objectives

9. The Revenues and Benefits Service will consider making a DHP to all claimants who meet the qualifying criteria as specified in this policy. In administering the scheme, the Revenues and Benefits Service will give consideration to the guidance produced by the Department for Work and Pensions. The Revenues and Benefits Service will treat all applications on their individual merits and will seek through the operation of this policy to:
- Alleviate poverty
 - Support vulnerable young people in the transition to adult life
 - Help and encourage residents to sustain and maintain housing
 - Prevent and reduce homelessness
 - Keep families together
 - Support the vulnerable in the local community to maintain their health and wellbeing
 - Support disabled people living in significantly adapted accommodation – including any adaptations made for disabled children; and foster carers, whose housing benefit is reduced because of a bedroom being used by, or kept free for, foster children
 - Help claimants through personal crisis and difficult events
 - Assist persons within the area who qualify for Housing Benefit or Universal Credit Housing Element to move or obtain premises more suitable to their requirements
 - Support people affected by welfare reform changes.
10. The Revenue and Benefit Service considers that the DHP scheme should be short-term financial assistance. It is not and should not be considered as a long-term solution for any current or future entitlement restrictions set out within the Housing Benefit or Universal Credit Legislation.

Main Features of the DHP scheme:

- The scheme is discretionary. A claimant may be entitled if Housing Benefit or Universal Credit (Housing Element) is in payment.
- The amount that can be paid out by the Local Authority in any financial year is cash-limited by the Secretary of State.
- DHP's are not a payment of Housing Benefit / Universal Credit. However, the claimant must have an entitlement to Housing Benefit / Universal Credit (Housing Element) for the weeks that a DHP is being considered for
- There is a need for financial assistance.
- The claimant must reside in Sandwell.

DHP scheme cannot cover:

11. The following elements of a claimant's rental charge or shortfall in Housing Benefit / Universal Credit (Housing Costs) that cannot be met by a DHP are:
- Ineligible charges: service charges that are not eligible for Housing Benefit/Housing Costs cannot be covered by a DHP.
 - Sanctions and reductions in benefit.
 - Suspended payments of Housing Benefit / Universal Credit Housing Costs element
 - Shortfalls caused by Housing Benefit / Universal Credit Housing Costs overpayment recovery.
 - Universal Credit reclaims of payments on account
 - Council Tax Reduction.

What is a shortfall

12. A shortfall between the rental liability and payment of Housing Benefit or payment of Universal Credit (Housing element) can occur due to:
- The rent determined by the Rent Officer / Local Housing Allowance being lower than the claimant's eligible rental liability
 - Under occupation charge being applied due to the size of the claimant's household
 - Reduction in Local Housing Allowance rates for under 35's
 - The 65 per cent taper being applied to a claimant Housing Benefit entitlement
 - A non-dependant deduction being made to the claimant's eligible rent
 - The Benefit Cap has been applied
 - The Family Premium being removed (From April 2016)
 - The limitation of dependant's addition being applied (from April 2017)
 - Where the claimant can demonstrate that they are unable to meet the housing costs from their available income

How to Claim a DHP

13. A claim for a DHP must be made via the online claim form on www.sandwell.gov.uk. Verification of information will normally be required.

Commencement of a DHP Award

14. The start date of an award is determined by the Revenues and Benefits Service and can be either:
- The date that the claim for a DHP is received by the Revenues and Benefits Service.
 - The date on which the need arose upon request from the customer.

Period of a DHP Award

15. In all cases, the Revenues and Benefits Service will decide the length of time for which a DHP will be awarded based on the evidence supplied and the circumstances of the claim.
- The minimum period for which the Revenues and Benefits Service will award a DHP is one week.
 - The Revenues and Benefits Service will usually award a DHP for not less than 3 months or 13 weeks where it is to meet a shortfall.
 - The Revenues and Benefits Service will not normally award a DHP for a period exceeding 12 months.
 - Where a claimant is disabled, living in specially adapted accommodation the Revenues and Benefits Services recognise that it may be appropriate to make long-term DHP awards, exceeding 12 months

Award a DHP

16. Decisions regarding an award of DHP will be reported to the Director of Finance.
17. In deciding whether to award a DHP, the Revenues and Benefits Service will consider the following:
- The shortfall between Housing Benefit/Universal Credit housing costs element and the rent liability
 - Any steps taken by the claimant to reduce their rental liability
 - The financial and medical circumstances (including ill health and disabilities) of the claimant, their partner and any dependants and any other occupants of the claimant's home
 - The income and the essential expenditure of the claimant, their partner and any dependants or any other occupants of the claimant's home
 - Any savings or capital that might be held by the claimant and/or partner
 - The level of indebtedness of the claimant and/or partner
 - The nature of the claimant's and/or partner's circumstances
 - The amount allocated up to the cash limit set by the Secretary of State at the time of the application
 - Any other special circumstances brought to the attention of the Revenues and Benefits Service.
18. When calculating the claimant's and partner's income Disability Living Allowance (both care and mobility components), Attendance Allowance, Personal Independent Payments and Carers Allowance will be fully disregarded.

19. The Revenues and Benefits Service will decide how much to award based on the individual circumstances. This may be an amount below the difference between the rent liability and the Housing Benefit/Universal credit housing costs element.
20. An award of a DHP does not guarantee that a further award will be made at a later date even if the claimant's circumstances have not changed.

Change in Circumstance

21. The claimant has a duty to notify the Revenues and Benefits Service of any change in their circumstances. They must report the change as soon as possible and not later than one month from the change occurring.
22. The Revenues and Benefits Service can revise a DHP award to take account of a change in circumstances at any time whether to the advantage or disadvantage of the claimant.

Payment of DHP

23. The Revenues and Benefits Service will decide the most appropriate person to pay based upon the circumstances of each case. This could include paying:
 - The claimant
 - Their partner (if resident in the household)
 - An appointee
 - Their landlord (or an agent of the landlord)
 - Any third party to whom it might be most appropriate to make payment.
24. The Revenues and Benefits Service will pay an award of DHP by the most appropriate means available in each case. This could include payment by but is not restricted to:
 - Electronic transfer (e.g. BACS)
 - Crediting the claimant's rent account.
25. Where the DHP award is made on an ongoing basis the payment frequency will normally be aligned to the Housing Benefit/Universal Credit payment cycle.

Notification of the DHP award

26. The Revenues and Benefits Service will inform the claimant in writing of the outcome of their application upon receipt of all information. Where the application is unsuccessful, the Revenues and Benefits Service

will set out the reasons why this decision was made and explain the right of review. Where the application is successful, the Revenues and Benefits Service will notify the claimant of:

- The weekly / Monthly amount of DHP that has been awarded
- The period of the award
- The requirement to report any change in circumstances

The Right to seek a review

27. DHP decisions are not Housing Benefit/Universal Credit decisions and are therefore not subject to the statutory dispute mechanism.
28. A claimant (or their appointee or agent) who disagrees with a DHP decision in relation to:
 - The refusal of a DHP award
 - The Amount of the DHP award
 - Backdate decision
 - Recovery of DHP overpayment
29. may request a review of the decision. A review must be made in writing to the Revenues and Benefits Service within one calendar month of the written DHP decision being issued.
30. Upon receipt of a review, the DHP request will be re-considered by an independent officer considering any further information provided.
31. When the review has been completed notification of the decision will be made in writing. The decision will be final with no other right of appeal.
32. Where the claimant is still not satisfied, the decision may only be challenged via the judicial review process or by complaint to the Local Government Ombudsman.

DHP overpayment recovery

33. The Revenues and Benefits Service will seek to recover DHP's found to be overpaid. A decision letter will be issued detailing an explanation of how and the amount of the overpayment has occurred which will be included how to request a review.
34. The recovery will usually involve issuing an invoice to the claimant (or their appointee or agent).
35. The Revenues and Benefits Service will consider offsetting overpaid DHP against any future awards and will endeavour to recover all DHP overpayments to maximise the funds that are available.

36. Under no circumstances will recovery be made from any amounts of Housing Benefit/Universal Credit. It is most unlikely that recovery of any overpayment caused by a Sandwell official error will be sought

Publicity

37. The Revenues and Benefits Service will publicise the scheme and will work with all interested parties to achieve this. A copy of this policy statement will be made available for inspection and will be posted on the Sandwell Council website. Information about the amount spent will not normally be made available except at the end of the financial year.

Fraud

38. The Revenues and Benefits Service is committed to identifying and subsequently investigating suspected fraudulent claims to benefit and DHP. Individuals who falsely declare their circumstances in order to claim DHP will have committed a criminal offence, which may lead to criminal proceedings being instigated.

Reporting

39. On a monthly basis a report detailing all DHP applications received, decisions made and DHP fund available is forwarded to the Director of Finance for approval.

Policy review

40. The policy will be reviewed annually, or sooner if appropriate, to take account of operational adjustments and or changes to legislation.

Equalities

41. An equality assessment has been carried out on this policy in line with the Council's obligation to the Public Sector Equality Duty provided by the Equality Act 2010. No adverse impact on any protected characteristic has been identified as a result of this policy.
42. However, due to the discretionary nature of decision making the Revenues and Benefits Service will randomly sample decisions made to ensure consistency.

Sandwell Metropolitan Borough Council
Local Welfare Provision (LWP) Policy

Meeting Ambition 10

Introduction

1. The Local Welfare Provision (LWP) scheme is to assist and support vulnerable residents of Sandwell in meeting their day to day needs for subsistence or financial support or where they require assistance to maintain their independence within the community. This will be aligned to the Council's key principles of tackling inequality and reducing poverty.

Policy statement

Local Welfare Provision

2. LWP will enable the Local Authority to provide assistance / support to vulnerable people in hardship situations. The overall intention is to use LWP to complement the existing support that the Council and its partners give to residents.
3. When making a decision consideration will be given to the following priorities:
 - To support vulnerable young people in the transition to adult life
 - Safeguard Sandwell residents in their homes
 - Help those who are trying to help themselves
 - Keep families together
 - Help provide stability to children
 - Support the vulnerable in the local community
 - Prevent homelessness for those at risk of losing their home
 - Help customers through personal crisis and difficult events
 - Support people affected by domestic violence

General Principles

Considerations for an award

- The scheme is purely discretionary; a resident does not have a statutory right to an award
- The process will be based on application being made and will be dependent upon a need and eligibility-based assessment.
- Awards will be made by way of vouchers or goods.

The LWP will consist of 2 key aspects of support:

Planned Support

4. Intended to help vulnerable people over the age of 18 (young adults aged between 16 and 18 may also be considered where they are unable to receive assistance through Section 17), live as independent a life as possible in the community. This form of support can be considered where the applicant is in receipt of benefit and is moving into independent living.
5. Planned support is also available to people if they are leaving accommodation in which they received significant and substantial care and supervision and they expect to be discharged within 6 weeks. Examples of such accommodation:
 - hospital or another medical establishment
 - care home
 - hostel
 - staff intensive sheltered housing
 - local authority care
 - Prison or detention centre
6. *Unless there are exceptional circumstances such as someone who lives at home and receives support from their family or family members are unable to assist due to the demands of their own financial, health or general circumstances, applications from single people living with other family members will not be awarded as they are likely to have access to assistance from other family members.*

Responsive / Emergency Support

7. To meet a need that has arisen as a consequence of an emergency, disaster, exceptional circumstances or a pressing need that is strikingly different from the pressures generally associated with managing a low income and is the only way of preventing or mitigating serious risk to health or safety to the claimant or a member of their immediate family, which cannot be met by another source.

Forms of Support

- *Planned / Responsive support* will be the direct provision of furniture subject to meeting the eligibility criteria and the need assessment. The following items may be provided:
 - Second-hand furniture
 - White goods
- Emergency Support will be the direct provision of:
 - Food Bank Vouchers
 - Pre-payment Vouchers for fuel and travel

Process for services

Eligibility

8. Consideration will be given when the person or family has a reasonable need for an item or items to support or sustain independent living, subject to the availability of the items and the budget has sufficient resources to meet the need.
9. In cases where DWP or other Government departments have a primary responsibility to residents, The Local Authority will first advocate for residents to secure entitlements.
10. Individuals may receive support if they are age 18 and over and in receipt of:
 - Income Support
 - Income based Jobseekers Allowance; or
 - Income related Employment and Support Allowance
 - Pension Credit Guaranteed
 - Contribution based Job Seekers Allowance*
 - Contribution based Employment and Support Allowance*
 - Universal Credit (means tested maximum award rate/where the award does not include an earnings disregard)
 - Reside in Sandwell
11. *Claims will only be considered under these circumstances where the claimant and/or their partner has no dependants or any other income / capital.

Exclusions

12. Local Welfare Provision will not be awarded for any items that a government department or Council service has a statutory responsibility to provide.
13. The following people are excluded for support in all circumstances:
 - Prisoners and people lawfully detained, including those released on temporary licence (but not those released on parole or on bail pending a court hearing)
 - Members of a religious order who are fully maintained by the order
14. The following people are excluded from support except in very limited circumstances:
 - Full-time students can only receive support for expenses arising out of a disaster
 - Someone who is a 'person from abroad' (i.e. who fails or would fail the habitual residence test for the purpose of Income Support, Pension Credit, Income-based Job Seekers Allowance or Income Related Employment Support Allowance, Universal Credit) they can only receive support for expenses arising out of a disaster
 - Customers who are subject to the Benefit Cap. As it deemed that they have an income in excess of more than £20,000
 - A customer who has savings of more than £1K

Benefit Sanctions

15. People subject to certain disallowances or sanctions to their Job Seekers Allowance, Employment Support Allowance, Income Support, Pension Credit or Universal Credit or equivalent welfare benefits will not normally be eligible for support.
16. However because of the nature of benefit sanctions each case will be considered on its own merits and where it is clear that failing to provide support would present significant risk to the claimant or, their immediate family or dependant which cannot be met by another source then support may be provided.

Universal Credit – Waiting period

17. People who have made a claim for Universal Credit (UC) and are waiting for their first payment will not normally be eligible for support through LWP.
18. However, because of the actual time taken for the first payment of UC to be made there may be circumstances where support through LWP is required. Each request will be considered on its own merits and where it is clear that support cannot be obtained from any other source (such as payments in advance from the Department for Work and Pensions, savings or lieu of notice pay) and failing to provide support would present significant risk to the claimant or their immediate family, support through LWP will be considered.

How to request Support

19. Applications can be made via the online claim form on www.sandwell.gov.uk. sufficient information will need to be submitted with the application to enable an assessment of eligibility and need.

Decision making process

20. Decision making for any request for support will be processed by the LWP Team in the Revenues and Benefits service area.

- Once all relevant data / information has been collected and the eligibility has been satisfied. An officer from the team will contact both successful and unsuccessful residents. If successful, the awards will be provided in line with the resident's needs.
- If unsuccessful the resident will be given the reasons for the decision and details of the appeals process. Also, what other options are available to them i.e. advice and information on other services.
- If the information is incomplete or further supporting evidence is required, an officer will contact the resident for the necessary information. Once all relevant data has been collected a decision will be made.
- Local Authority may request any reasonable evidence in support of an application. Such requests may be requested by phone or in writing.
- Local Authority reserves the right to verify any information or evidence provided by the resident in appropriate circumstances.
- If the resident is unable to or does not provide the required evidence, the local authority will still consider the request and will take into account any other available information.

Value of Awards

21. Each case will be assessed on individual circumstances. The value of the items provided will be at the discretion of the Local Authority but will be based on standard prices for items including the cost of delivery and installation where appropriate.

22. Awards will be limited to 3 awards within any 12-month period.

Outcome

23. Once all information to support a request has been received, the referral will be processed within 14 working days.

24. The LWP Team will provide written notification of an award of support to the Resident or the officer representing the individual and the supplier of goods.

25. Written notification will include details of:

- The support to be provided
- How, when and where the award can be accessed

26. To avoid unnecessary delay, residents may be asked for alternative contacts methods such as email or telephone to speed up the outcome confirmation.

Out of Hours Arrangements

27. Local Welfare Provision will not operate outside of normal office working hours.

Review / Reconsideration

28. A resident can ask for reconsideration if they can demonstrate there has been a factual error based on the decision made, an oversight on a significant piece of evidence or where new evidence has come to light, that was not provided with the original request form. In either circumstance, the resident must provide the relevant details.

29. Such requests must be made in writing to the Revenues and Benefit Service.

30. The review will be carried out by the Revenues and Benefits Service by an independent officer. Their decision will be final with no other right of appeal.

Monitoring Arrangements

31. The central coordinating function sitting with the Revenue and Benefits service area will monitor the number and amount of awards / refusals in relation to planned and emergency support on a monthly basis to ensure decisions are being made fairly and consistently and in line with the Council's equality duties.

Policy review

32. The policy will be reviewed annually, or sooner if appropriate, to take account of operational adjustments and or changes to legislation.

Equalities

33. This policy has been produced in line with the Council's obligation to the Public Sector Equality Duty provided by the Equality Act 2010. No adverse impact on any protected characteristic has been identified as a result of this policy.

Revenues and Benefits Service
Non-Domestic Rates Hardship Relief Policy

NDR Hardship Relief Policy – Contents

Legislation

Purpose

Statement of objectives

Applications

Criteria for using powers

Period of relief

Responsible Officers

Decision making process

Requirement to Make Payments

Changes of Circumstances

Notification

Payments

The right to seek a review

Notification of review/re-determination decision

State Aid

Meeting Ambition 10

Policy statement

1. The objective of Sandwell MBC is to treat each and every application for Section 49 Hardship Relief on its individual merits.

Introduction

Legislation

2. The Council is aware of its duties and powers in accordance with section 49 of the Local Government Finance Act 1988. This Policy sets out how the Council will use its powers and the criteria that must be satisfied.
3. Section 49 of the Local Government Finance Act 1988 gives a Billing Authority the ability, if it so wishes, to reduce amounts due for Non-Domestic Rates.
4. An Authority may reduce or remit the amount payable, to do so it must be satisfied that:

(a) the ratepayer would sustain hardship if the authority did not do so.

and

(b) it would be reasonable to do so having regard to the interests of other persons subject to its Council Tax charges.

General principles / regulations

Purpose

5. The purpose of this policy is to specify how Sandwell MBC will administer requests for relief from payment of Non-Domestic Rate and to indicate some of the factors that will be considered when deciding if relief may be granted.
6. Each case will be treated strictly on its merits and all applicants will be treated equally and fairly.

Statement of objectives

7. Sandwell MBC will consider applications for relief from payment of Non-Domestic Rate under the provisions of Section 49 of the Local Government Finance Act 1988.
8. In administering applications, Sandwell MBC will ensure that each application will be given due regard on its merits in accordance to the criteria and process laid down by the Council.
9. It should be noted that the test of hardship need not be confined to financial matters; all relevant factors should be considered, including the impact on the local community.

Process for services

Applications

10. Applications will need to be made in writing by any ratepayer wishing to apply for assistance.
11. In all cases, evidence will be required from the ratepayer. Where this is requested, the authority would expect the required evidence to be provided within 14 days of the request unless otherwise stated by the authority.
12. Where no or insufficient information is provided by the ratepayer, no relief shall be granted.

Criteria for using powers

13. The Council will consider using its powers to reduce or remit Non-Domestic Rate liability for any Non-Domestic Rate payer.
14. There is a cost implication of any relief awarded which is borne locally and met from the authority's general fund. A reduction or remission of rates on the grounds of hardship should therefore be the exception rather than the rule.
15. The test of hardship will not be confined strictly to financial hardship. All relevant factors affecting the ability of a business to meet its liability for rates should be considered.
16. Each case will be considered on its own merits - however the following points should be considered for each application:
 - The interests of council taxpayers in an area may go wider than direct financial interests. For example, where the employment prospects in the area would be worsened by a company going out of business, or the amenities of an area might be reduced by, for instance, the loss of the only shop in the vicinity.
 - Where the granting of relief would have an adverse effect on the financial interests of council taxpayers, the case for a reduction or remission of rates payable may still, on balance, outweigh the costs to council tax payers.
 - The financial position of the business ratepayer. This will need to be established by the provision of audited accounts for the three years preceding the date of the application for remission / reduction (except in the case of a new business where the previous twelve months accounts should be produced).
 - The fact that a ratepayer suffers a trading loss in one year should **not** be construed as evidence that the ratepayer would suffer hardship if the rates were not remitted or reduced.
 - Any other factors put forward by the ratepayer would be considered on their specific merits.

- Consideration must be given to the amount of relief that can be granted and the effect this will have on the ability of a business to continue to trade.
 - Whether the business claiming the relief at the very least pays any employees the National Minimum Wage
 - No more than 50% of the total number of employees must be on zero-hour contracts.
 - At least 50% of employees should be living in Sandwell
17. Where a business is making a repeat application, this will only be considered if it can be shown that the circumstances surrounding the application have changed, the details of the application differ and the business has taken reasonable steps to improve its situation.
18. Where there is a national crisis/pandemic affecting a significant number of businesses and there is government funding available to assist no award will be made.

Period of relief

19. Relief will only be granted (as a maximum) to the end of a tax period in which the reduction or remission is requested.

Responsible Officers

20. Delegation of authority to reduce or remit non-domestic rates under the provisions of Section 49 has been granted to the Director of Finance for amounts up to and including £20,000. The responsibility for making decisions regarding amounts above £20,000 lies with the Cabinet Member for Finance and Resources.
21. The Revenues and Benefits Service Manager will liaise with the customer in each case to obtain sufficient detail (in line with the criteria as laid out in this policy) to make a decision in their case.

Decision making process

22. The Council will decide every application for relief where the customer has satisfied the required criteria as laid out in this policy.
23. The decision-making process will involve:
24. Stage1: The Revenues and Benefits Service Manager makes a recommendation to the Director of Finance after considering each case on 'its merits' against the information provided by the customer.
25. Stage 2: The Director of Finance will decide whether to award a reduction or remission.

26. Stage 3: Where the reduction or remission is greater than £20,000, the Director of Finance will make a recommendation to the Cabinet Member for Finance and Resources.

Requirement to Make Payments

27. Ratepayers must continue to pay any amount of Non-Domestic Rates that falls due pending the outcome of the application.
28. The Council may apply its normal recovery procedures in cases where payments are not received.

Changes of Circumstances

29. The customer has a duty to notify the Council where a change in circumstance would affect the granting of relief.
30. The change in circumstances must be notified to the authority within 14 days of its occurrence.
31. The Council can revise relief to take account of a change in circumstance.

Notification

32. The Council will notify a customer of its decision by letter or email within 14 days of receiving sufficient information to make a decision.

Payments

33. All awards of relief or discount will be credited against the applicant's business rates account to reduce the amount payable.

The right to seek a review

34. Under the Local Government Finance Act 1988, there is no right of appeal against the Council's use of discretionary powers. However, the Council will accept a customer's request for a re-determination of its decision.
35. A request for a review / re-determination must be made within four weeks of receipt of notification of the decision and must set out the reasons for the request and any supporting information.
36. The review process will involve re-consideration of the request on its merits by the Director of Finance. The Council will consider whether the customer has provided any additional information against the required criteria that will justify a change to its decision.

Notification of review / re-determination decision

37. The Council will notify a customer of its decision within **28** days of receiving a request for a review or re-determination.

State Aid/Subsidy Control Regulations

38. State Aid guidance was withdrawn on 1 January 2021. The Brexit transition period has ended and new rules on Subsidy Control now apply. For current information and to see how this may affect your business please go to <https://www.gov.uk/guidance/state-aid>
39. If you believe your business will exceed the new subsidy control limits you must contact the Business Rates team using our online contact us form located at <https://www.sandwell.gov.uk/contactusbusinessrates> to ask for any relief already awarded to be removed from your account

Policy review

40. The policy will be reviewed annually, or sooner if appropriate, to take account of operational adjustments and / or changes to legislation.

Equalities

41. This policy has been produced in line with the Council's obligation to the Public Sector Equality Duty provided by the Equality Act 2010.
42. No adverse impact on any protected characteristic has been identified as a result of this policy.

Revenues and Benefits Service
Non-Domestic Rates Discretionary Rate Relief Policy

Contents

Recommendations

Alternative Options

Implications

Annexes

Background Papers

Empty but furnished property

Empty & unfurnished property

Uninhabitable property

Long term empty property – “Empty Homes Premium”

Statement of objectives

Local Welfare Provision

Considerations for an award

- The scheme is purely discretionary; a resident does not have a statutory right to an award

The LWP will consist of 2 key aspects of support

Eligibility

How to request Support

Decision making process

Value of Awards

Outcome

Out of Hours Arrangements

Statement of objectives

Criteria for using powers

Period of relief

Responsible Officers

Decision making process

Requirement to make Payments

Changes of Circumstances

Notification

Payments

The right to seek a review

Notification of review/re-determination decision

State Aid/Subsidy Control Regulations

Charity and non-profit organisations

RELIEF INTRODUCED BY THE LOCALISM ACT 2011

Section 69 “Localism Act Relief”

PART OCCUPIED/PART VOIDE SECTION 44A RELIEF (“S44A”)

Supporting Small Businesses Scheme (“SSBR”)

DISCRETIONARY RELIEFS INTRODUCED DURING 2023/24 and 2024/25

Retail, Hospitality and Leisure Relief 2023/24

Retail, Hospitality and Leisure Relief 2024/25

Key Criteria for Retail, Hospitality and Leisure relief Financial Year 2023/24 and 2024/25

Who can apply?

Retail Discount Exclusions

Heat Network Relief

Local Newspaper Relief

Eligibility Criteria

Exclusions

Applications

The Maximum Award

Future Reliefs in 2024/25

State Aid/Subsidy Controls Regulations

Equalities

Administration of the scheme

Legislation

Meeting Ambition 10

Introduction

1. Discretionary Rate Relief (DRR) allows a reduction in Non-Domestic Rates of up to 100% where certain provisions are satisfied. The decision to grant or not grant relief is a matter purely for the authority. The Revenues and Benefits Service work closely with the Voluntary Sector Funding Team to administer this policy.
The Council recognises the important role played by the Voluntary Sector in Sandwell, not only in the area of service delivery, but also as an indicator of civic engagement and the health of the social fabric of the borough.
The regulations relating to DRR can be found in Section 47 of the Local Government Finance Act 1988 (as amended).
Registered charities registered friendly societies and community amateur sports clubs automatically qualify for a mandatory reduction to their rates bill of 80%. The Council can consider granting DRR to these organisation's on the remaining 20%.
DRR enables the Council to support a wide range of voluntary and community groups in Sandwell, providing a significant reduction to an organisation's running expenses.

General principles/ regulations

Policy overview

2. The purpose of this policy is to outline the conditions that should be satisfied for Sandwell MBC to consider relief under the Local Government Finance Act 1988 and associated legislation.

Processes for services – reliefs available

3. The following reliefs are available in Sandwell under the banner of 'Discretionary Relief' for Business Rates:
 - Charity and Non-Profit Making Organisations 'Top Up'
 - Reliefs made available under the Localism Act 2011:
 - (i) 'Section 69' Localism Relief
 - Part Occupied/Part Void Section 44A Relief
 - Discretionary Relief Introduced April 2023:
 - (i) Supporting Small Business Relief
 - Discretionary Reliefs introduced during 2023/24 and 2024/25
4. The criteria for each of these reliefs is listed below, together with details on how to apply and any restrictions, where applicable

Charity and non- profit organisations

5. Some charities and non-profit organisation's are entitled to 80% mandatory 'Charity' rate relief. However, Local Authorities have the option to 'top up' that relief to 100%. Organisation's that meet the requirements of this policy and the relevant criteria who are eligible for the 80% mandatory rate relief, may receive a top up of 20%.

Sandwell needs a healthy Voluntary Sector, particularly local voluntary and community organisations. This supports citizens of the borough by providing:

- Local community-based services – many voluntary and community sector organisations are community based and may therefore be better able to work with harder to reach groups. This complements the Council's town and neighbourhood-based approach to service delivery
- Choice – by supporting voluntary and community sector organisations the Council hopes to provide a greater choice for local people in terms of the services they can access
- Independence – voluntary and community sector organisations are independent bodies and are often well placed to take on a campaigning or advocacy role on behalf of local people, providing an important challenge role for the Council
- Opportunities for people to participate – as volunteers as well as service users
- Specialist services – many voluntary and community sector organisations develop specialism's around the particular needs of a client group

Definition of terms

6. Voluntary organisation:

A formal organisation run by a management body made up of volunteers who are engaged in that activity for environmental, economic, or social good.

7. Community group:

A community organisation is a less formally organised body run by a management body made up of volunteers who are engaged in that activity for environmental, economic, or social good.

Who Can Apply?

8. The following organisations could apply for DRR 'Top Up':

- Charities (including charity shops that are ratepayers occupying premises used for charitable purposes).
- Non-profit organisations (that are not charities but the objectives of which are 'charitable', 'philanthropic' or religious, or concerned with education, social welfare, science, literature or the fine arts' or who use the premises mainly for recreation).

9. Examples of these organisations include:

- Voluntary organisations
- Community groups
- Tenants and residents' groups
- Faith groups
- Housing Associations
- Co-operatives and social enterprises (that are set up to benefit of the public at large rather than its members)
- Sports organisations
- Mutules
- Grant making trusts.

Eligibility Criteria

10. To be eligible for DRR, organisations must occupy the property for which they are seeking DRR and must:
 - be used for the purposes of delivering the organisations' objectives to benefit citizens of Sandwell
 - be based in or delivering services in Sandwell
 - be non-governmental
 - be value driven, for the social good
 - be non party political
 - not use profit that is normally reinvested into the organisation, to pay management a salary
 - reinvest at least 50% of their financial surpluses for community benefit in Sandwell. Regional and national organisations will need to reinvest at least 50% of their financial surpluses that arise from their work in Sandwell for community benefit in the borough
 - not be funded directly from taxation by any government department or agency in the provision of any function under any statutory duty

Levels of DRR

11. Organisation's that meet the requirements of this policy and criteria, in receipt of 80% mandatory rate relief, will receive a top up of 20%. All other successful applicants will receive 100% discretionary rate relief.

Effective Date of DRR Award

12. Prior to 1st April 2024 an application for the **previous** financial year had to be received and assessed by 30th September.
13. *For example:* An application for backdated relief for 2022/23 (covering the period 1 April 2022 – 31 March 2023), is received by the Council in time for it to be assessed and approved before 30 September 2023, then DRR would be backdated to 1 April 2022, or the date of occupation if later). From the 1st April 2024 the local authority is able to operate relief without restriction in respect of the financial year 2023/24 onwards.

How to apply

14. If you are advised that an application for DRR is required by the Council, it must be made using the authority's application form which is available on the Council's website <https://www.sandwell.gov.uk/business-rates/charitable-relief>
15. Details of the criteria and guidance notes are also available on the Council's website <https://www.sandwell.gov.uk/downloads/download/33/charitable-and-discretionary-relief>
16. All applications under this policy will be considered by the Director of Finance

Unsuccessful DRR Applications

17. There is no legal right of appeal against the Council's use of discretionary powers. However, the Council will accept a customer's request for a re-determination of its decision. Any further appeal must take place via judicial review.

18. If an application for DRR has been refused, applicants have the opportunity to request a re-determination. All requests must be made in writing, within one month of the Council's decision. Requests will be considered by a panel of 2 officers who were not involved in the original decision.
19. If an unsuccessful applicant decides to make a request for re-determination, they will still need to continue to pay their business rates. If the request is successful, an amended bill will be issued.

RELIEF INTRODUCED BY THE LOCALISM ACT 2011

20. This involves the following relief:

- i. Section 69 'Localism' Relief

Section 69 'Localism Act Relief'

21. Section 69 of the Localism Act 2011 amends Section 47 of the Local Government Finance Act 1988. The changes came into effect from 1st April 2012 and extended the existing provision relating to the granting of DRR.
22. From 01 April 2012 any ratepayer may apply for this relief. The costs of such relief are borne solely by council taxpayers of the borough, therefore it is essential that relief is only given to those ratepayers who will bring significant benefit to the area.
23. The amount of relief granted is not fixed and will be dependent on the individual circumstances of each application.
24. To be considered the ratepayer must meet all of the following criteria:
 - The ratepayer must occupy the premises
 - The ratepayer must be relocating from outside Sandwell, or where already existing within Sandwell must operate within one of Sandwell's priority sectors, namely: -
 - Diversified manufacturing: including high value-added engineering, food production, offsite construction and health products
 - Business, financial and customer services
 - Green industries; including environmental technologies, waste recycling and resource management and research investment
 - The ratepayer must provide significant investment in premises and/or capital equipment.
 - The ratepayer must provide significant new job creation and/or safeguarding of existing jobs.
 - The premises and organisation must be of significant benefit to Sandwell's residents
 - The premises and organisation must relieve the Borough of providing similar facilities.
 - The ratepayer must provide facilities to certain priority groups such as the elderly, disabled, minority groups, disadvantaged groups, or provide the residents of the borough with such services, opportunities or facilities that cannot be obtained locally or are not provided locally by another organisation
 - The ratepayer must be paying its employees at least the national minimum wage
 - Not more than 50% of the ratepayer's employees must be on zero-hour contracts
 - At least 50% of the ratepayer's employees must be living in Sandwell

and

- The ratepayer must demonstrate that Discretionary Relief will only be required short-term and that the business /operation is financially viable in the medium/long term; and
- The ratepayer must show that the organisation will comply with all legislative requirements and operate in an ethical, sustainable, and environmentally friendly manner at all times.

25. Enquiries relating to this relief should be directed to the Business Rates team via our online contact us form

<https://www.sandwell.gov.uk/contactusbusinessrates>

Community Benefit Clause

26. Any businesses benefitting from this relief must engage with the Council's Think Local Recruitment team to assist with the recruitment of any new staff.

27. Businesses benefitting from this relief must also consider apprenticeships or develop existing employees to gain recognised qualifications e.g. NVQ's,

28. The business should use www.thinksandwell.co.uk to advertise any supply opportunities resulting from the building of new premises etc.

PART OCCUPIED/PART VOID SECTION 44A RELIEF ('s44A')

General Explanation

29. If a property is only partly occupied, the Council has discretion to request that the Valuation Office Agency (VOA) apportion the property's rateable value between its occupied and unoccupied parts, provided it '...will remain so for a short time only'

30. Partially occupied rate relief (often referred to as 'Section 44A' or 's44A' Relief) is not intended to be used merely where part of a property is temporarily not used. The intention is aimed at situations where there are practical, financial or economic difficulties in occupying or vacating all of the property, or exceptional circumstances may have arisen meaning the area is incapable of occupation at that time unique to the business

31. The effect of the reduction under s44A would be to reduce the rates on the premises to the same level as would be payable if the unoccupied part formed a separate hereditament

32. If a visit to the property is required to assist in making a decision on an application, the ratepayer must allow a Council Officer accompanied access to the property by appointment during normal working hours at a time and date mutually agreed. The Council Officer may take measurements and photographs as evidence during the inspection. Full rates remain payable until the visit is concluded and a decision has been made whether or not to award the s44A Relief

33. Every application will be considered on its own merits, but the Council will have particular regard to the effect on its Collection Fund and the interests of local Council Taxpayers when considering whether it is reasonable to award the relief or not. Confirmation is required that the business claiming the relief, at the very least, pays its employees the National Minimum Wage and/or the National Living Wage, as appropriate to their age and circumstances

34. Following any inspection of the premises but before being referred to the VOA, applications will need to be approved by the Council's Section 151 Officer.
35. If awarded, relief in the Sandwell area will only normally start from the date stated on the application and will only be awarded for up to a maximum of three months (or six months for an industrial hereditament) in a financial year. In exceptional circumstances, consideration will be given to awarding relief across financial year, for example application made late in the year.
36. Consideration will also be given in exceptional circumstances to awarding relief for a retrospective period where the ratepayer can demonstrate good cause for not submitting the application earlier
37. For any application approved, details with regards to the unoccupied area will be forwarded to the VOA. The VOA must then issue a certificate confirming the rateable value of the unoccupied area in order for the s44A relief to be awarded. Once the VOA has issued a certificate, relief must be awarded in accordance with it.
38. This is a discretionary relief and full rates will remain payable on a partially occupied property if the Council chooses not to exercise its power in this respect

Decisions by the Council

39. Every application will be considered on its own merits however, in addition to the effect on the Collection Fund and local Council Taxpayer, when considering an application for Section 44A Relief, the following factors will be taken into account:
 - The circumstances leading to the partial occupation
 - Previous awards of Section 44A Relief to the same business/ organisation and the net effect on Council Taxpayers
 - The intention of the business in relation to unoccupied area(s)
 - The reasonableness of the ratepayer requesting an alteration of the rating assessment from the VOA
 - The availability of evidence that the unoccupied area(s) will be empty for a short period only
 - Full occupation being phased in over a period of time or full vacation occurring in stages over a period of time, if applicable
40. Relief will *not* normally be considered where:
 - Access is refused and/or it has not been possible to verify the application
 - Part occupation is likely to exceed a short time
 - The area is not clearly defined
 - Part occupation is seasonal or due to the nature of the business
 - The premises are partially empty due to essential maintenance or upgrading
 - The company is moving out of Sandwell
 - There have been repeated requests on an annual basis, as this is not deemed 'temporary' relief
 - There is a national crisis/pandemic affecting a significant number of businesses.
 - Government funding is available to assist

Applications for Relief under this scheme

41. Applications must be in writing. An MS Word application form is available via the following link <http://www.sandwell.gov.uk/info/200308/business-rates/2954/partly-occupied-property-relief-section-4-4a>

42. As much information as possible must be provided to the Council as detailed on the application form in order for the request to be considered. This must include a plan(s) of the premises clearly showing the unoccupied area(s) and should include measurements where possible
43. Once an application has been received, if a visit is required an officer from the Council will contact the ratepayer to arrange a suitable date to allow accompanied access for an inspection of the premises

Amount of relief

44. Where Sandwell MBC agrees to the award of a Section 44A relief, notification will be sent to the VOA to seek a reduction in the rateable value
45. The amount of relief is calculated on a statutory basis, based on the rateable value of the empty area(s) of the property. The appropriate rateable value is provided to Sandwell MBC by the VOA England

Variation and amendment of relief under the scheme

46. The period of relief will end on the day on which any of the following occurs:
 - There is a change to the extent of the partial occupation
 - The end of the three months/ six-month relief period, or the end of the financial year, whichever is first
 - A new period of relief under a new application starts
 - The premises become fully occupied or completely unoccupied
 - The ratepayer ceases to be the person or organisation liable to pay rates in respect of the premises
 - The Council is unable to verify, following reasonable notice, that the area remains unoccupied
47. If there is a change in the rateable value, relief will be apportioned or removed as appropriate

Notification of Decision

48. The Council will notify the ratepayer of their entitlement to relief by the issue of an amended demand notice. Where an application is refused, businesses will be informed by the council of this decision in writing.

Decision Review Process

49. There is no statutory right of appeal against a decision made by the Council regarding discretionary rate relief, including Section 44A applications. However, the Council recognises that ratepayers should be entitled to have a decision reviewed if they are dissatisfied with the outcome
50. The Council will accept a written request for a review of its decision. The request should include the reasons for requesting a review and any supporting evidence
51. A request for review must be made within one calendar month of the date of refusal
52. The ratepayer will be notified of the outcome of the review in writing.
53. This review process does not affect a ratepayer's legal right to seek to challenge a decision by way of Judicial Review

Supporting Small Businesses Scheme ('SSBR')

Supporting Small Businesses Scheme ('SSBR')

Eligibility and Level of Relief

54. The Government announced at the 2022 Autumn Statement that for 2023/24 to 2025/26, SSBR is to provide support to businesses losing eligibility for some or all Small Business Rate Relief or Rural Rate Relief as a result of their rateable value increasing through the 2023 revaluation.
55. The relief ensures small businesses do not have to pay more than £600 increase per year effective from 01 April 2023.
56. Charities and Community Amateur Sports clubs, who are already entitled to mandatory 80% relief, are not eligible for 2023 SSBR.
57. A change of ratepayers will not affect eligibility for the SSBR Scheme, but eligibility will be lost if the property falls vacant or becomes occupied by a charity or Community Amateur Sports Club.
58. There is no second property test for eligibility for the 2023 SSBR scheme. However, those ratepayers who during 2022/23 lost entitlement to Small Business Rate Relief (because they failed the second property test) but have, under the rules for Small Business Rate Relief, been given a 12 month period of grace before their relief ended - can continue on the 2023 SSBR scheme for the remainder of their 12 month period of grace.
59. Period of Entitlement to 2023 SSBR
60. The 2017 SSBR scheme was provided to support small and medium ratepayers who had seen large increases in their bills at the 2017 revaluation, and those ratepayers have had 6 years of support to allow them to adjust to their full 2017 bills. Therefore, for those ratepayers receiving 2017 SSB relief in 2022/23, any eligibility for 2023 SSBR will end on 31 March 2024. Relief for these ratepayers is awarded for one year only.
61. All other eligible ratepayers receiving 2023 SSBR will receive relief for either 3 years or until they reach the bill they would have paid without the scheme.

Sequence of Reliefs

62. SSBR is to be awarded after any eligibility to Transitional Relief and Small Business Rate Relief.
63. All other discretionary reliefs, including those funded by section 31 grants will be considered after the application of 2023 SSBR.

Subsidy Control

64. The 2023 SSBR is likely to amount to a subsidy. Therefore, any relief provided by local Authorities under this scheme will need to comply with the UK's domestic and international subsidy control obligations.

65. The local authority is seeking to provide relief that falls below the Minimal Financial Assistance (MFA) thresholds, the Subsidy Control Act allows an economic actor (e.g. a holding company and its subsidiaries) to receive up to £315,000 in a three-year period (consisting of the 2023/24 year and the two previous financial years). MFA subsidies cumulate with each other and with other subsidies that fall within the category of 'Minimal or SPEI financial assistance'. BEIS COVID-19 business grants and any other subsidies claimed under the Small Amounts of Financial Assistance limit of the Trade and Co-operation Agreement should be counted under the £315,000 allowance.
66. In those cases where it is clear to the local authority that the ratepayer is likely to breach the MFA limit then the authority will automatically withhold the relief.

Applying the relief

67. Sandwell MBC has identified the businesses that are eligible for the 2023 SSBR scheme. Ratepayers eligible for the scheme starting in the 2023/24 financial year have been automatically awarded a reduction in line with the new scheme to help off-set the increase in their business rates.
68. The amount of relief awarded under Supporting Small Business Relief scheme will be recalculated in the event of a change of circumstances, including changes such as a backdated change to the rateable value or the property or the award of another relief.

DISCRETIONARY RELIEFS INTRODUCED DURING 2023/24 and 2024/25

Retail, Hospitality and Leisure Relief 2023/24

69. The Government announced in the Budget on 17 November 2022 that it will provide a Relief of 75% up to a cash cap limit of £110,000 per business for retail, hospitality and leisure properties.
70. As these measures are 2023/24 only, the Government is not changing legislation, however it will reimburse local authorities that use its discretionary powers, introduced by the Localism Act (under Section 47 of the Local government Finance Act 1988, as amended) to grant relief in line with eligible criteria. Central Government will reimburse local authorities for their share of the discretionary relief under the rates retention scheme.
71. Prior to 1st April 2024 an application for the previous financial year had to be received and assessed by 30th September.
72. *For example:* An application for backdated relief for 2022/23 (covering the period 1 April 2022 – 31 March 2023), is received by the Council in time for it to be assessed and approved before 30 September 2023, then DRR would be backdated to 1 April 2022, or the date of occupation if later).

From the 1st April 2024 the local authority is able to operate relief without restriction in respect of the financial year 2023/24 onwards.

Retail, Hospitality and Leisure Relief 2024/25

73. The Government announced in the Autumn Statement on 22 November 2023 that it would extend the Relief of 75% up to a cash cap limit of £110,000 per business for retail, hospitality and leisure properties. As these measures are 2024/25 only, the Government is not changing legislation, however it will reimburse local authorities that use its discretionary powers, introduced by the Localism Act (under Section 47 of the Local government Finance Act 1988, as amended) to grant relief in line with eligible criteria. Central Government will reimburse local authorities for their share of the discretionary relief under the rates retention scheme. From the 1st April 2024 the local authority is able to operate relief without restriction in respect of the financial year 2023/24 onwards.

Key Criteria for Retail, Hospitality and Leisure relief Financial Year 2023/24 and 2024/25

- i) 75% relief for the period 1 April 2023 to 31 March 2024 or 75% relief for the period 1 April 2024 to 31 March 2025
- A cash cap of £110,000 per business subject to:
 - The Property must be occupied
 - There is no rateable value limit
 - The Property must be used wholly or mainly as:
 - a) a shop, restaurant, café, drinking establishment, cinemas or live music venue.
 - b) for assembly and leisure; or
 - c) a hotel, guest or boarding premises, or self-catering accommodation
 - The eligible ratepayer has not refused the relief. (The eligible ratepayer cannot withdraw their refusal for either all or part of the financial year).

Who can apply?

74. The Department for Levelling Up Housing and Communities has issued guidance outlining what they consider eligible property uses to mean, including:

- a) Shops, restaurants, cafes, drinking establishments, cinemas, and live music venues:
- Hereditaments that are being used for the sale of goods to visiting members of the public:
 - Shops (such as: florists, bakers, butchers, grocers, greengrocers, jewellers, stationers, off licences, chemists, newsagents, hardware stores, supermarkets, etc)
 - Charity shops
 - Opticians
 - Post offices
 - Furnishing shops/display rooms (such as: carpet shops, double glazing, garage doors)
 - Car/caravan show rooms
 - Second-hand car lots
 - Markets
 - Petrol stations
 - Garden centres
 - Art galleries (where art is for sale/hire)
 - Hereditaments that are being used for the provision of the following services to visiting members of the public:
 - Hair and beauty services (such as: hairdressers, nail bars, beauty salons, tanning shops, etc)
 - Shoe repairs/key cutting
 - Travel agents
 - Ticket offices e.g.: for theatre
 - Dry cleaners
 - Launderettes
 - PC/TV/domestic appliance repair

- Funeral directors
 - Photo processing
 - Tool hire
 - Care hire
- Hereditaments that are being used for the sale of food and/or drink to visiting members of the public:
 - Restaurants
 - Takeaways
 - Sandwich shops
 - Coffee shops
 - Pubs
 - Bars
- Hereditaments which are being used as cinemas
- Hereditaments that are being used as live music venues:
 - Live music venues are hereditaments wholly or mainly used for the performance of live music for the purpose of entertaining an audience. Hereditaments cannot be considered a live music venue for the purpose of business rates relief where a venue is wholly or mainly used as a nightclub or a theatre, for the purposes of the Town and Country planning (Use Classes) Order 1987 (as amended).
 - Hereditaments can be a live music venue even if used for other activities, but only if those other activities (i) are merely ancillary or incidental to the performance of live music (e.g. the sale/supply of alcohol to audience members) or (ii) do not affect the fact that the primary activity for the premises is the performance of live music (e.g. because those other activities are insufficiently regular or frequent, such as a polling station or a fortnightly community event)
 - There may be circumstances in which it is difficult to tell whether an activity is a performance of live music or, instead, the playing of recorded music. Although we would expect this to be clear in most circumstances, guidance on this may be found in Chapter 16 of the statutory guidance issued in April 2018 under Section 182 of the Licensing Act 2003.

b) For assembly and leisure:

- Hereditaments that are being used for the provision of sport, leisure and facilities to visiting members of the public (including for the viewing of such activities):
 - Sports grounds and clubs
 - Museums and art galleries
 - Nightclubs
 - Sport and leisure facilities
 - Stately homes and historic houses
 - Theatres
 - Tourist attractions
 - Gyms
 - Wellness centres, spas, massage parlours

- Casinos, gambling clubs and bingo halls

- Hereditaments that are being used for the assembly of visiting members of the public:

- Public halls

- Clubhouses, clubs and institutions

c) Hotels, guest & boarding premises and self-catering accommodation:

- Hereditaments where the non-domestic part is being used for the provision of living accommodation as a business:

- Hotels, Guest and Boarding Houses

- Holiday Homes

- Caravan parks and sites

75. This guidance is not exhaustive, and it is for Authorities to determine whether properties not listed in the guidance notes are broadly similar in nature and if so, to consider them for relief. Conversely, properties that are not broadly similar in nature to those listed should not be eligible for the discount. Ratepayers that occupy more than one property will be entitled to a discount for each of their eligible properties, subject to any cash cap applicable in year 2024/25.

Retail Discount Exclusions

76. The Government does not consider the following types of use to be retail use for the purposes of this discount:

- Hereditaments that are being used for the provision of the following services to visiting members of the public:

- Financial services (e.g.: banks, building societies, cash points, bureaux de change, short term loan providers, betting shops)

- Medical services (e.g.: vets, dentists, doctors, osteopaths, chiropractors)

- Professional services (e.g.: solicitors, accountants, insurance agents/financial advisors, employment agencies, estate agents, letting agents)

- Post office sorting offices

- Hereditaments that are not reasonably accessible to visiting members of the public

Claiming Retail Discount

77. New applicants are required to complete an online application form available at through the link at: https://www.sandwell.gov.uk/info/200308/business_rates/4268/retail_relief

78. Further information regarding the application process can be found on the same web page

Maximum Award

79. The total amount of Government funded discount available for each property under the 2023/24 and the 2024/25 scheme is 75%, of the bill after all mandatory and discretionary reliefs have been applied but after discretionary reliefs granted under Section 47 of the Local Government Finance Act, for example: Hardship Relief and Discretionary Rate Relief for charity and not for profit organisations. The maximum discount awarded will not exceed the net liability.

Notification

80. Where the application is successful, a revised bill will be issued.
81. Where the application is not successful, the applicant will be notified accordingly
82. Requirement to make payment of amounts falling due
83. Ratepayers' must continue to pay any amount of business rate that fall due pending the outcome of an application. The Council may apply its normal recovery procedures in cases where payments are not received.

Heat Network Relief

84. In its Final Report of the business Rates Review published in October 2021, the government announced a 100% relief for eligible low-carbon heat networks that have their own rates bill.
85. The relief is targeted at hereditaments being used wholly or mainly as a heat network which have their own rating assessment. The relief will be for those networks generating from a low carbon source.
86. Heat networks take heat or cooling from a central source(s) and deliver it to a variety of different customers such as public buildings, shops, offices, hospitals, universities and homes. By supplying multiple buildings, they avoid the need for individual boilers or electric heaters in every building. Heat networks have the potential to reduce bills, support local regeneration and be a cost-effective way of reducing carbon emissions from heating.
87. At the Spring Statement 2022, the Chancellor announced that the heat network relief will apply from 1 April 2022 and will be delivered by Local Authorities using their discretionary relief powers. This approach has also been confirmed for the relief to be continued to be provided in the financial year 2023/24.

Eligibility

88. In order to be eligible for Heat Network Relief the hereditament must be:
 - a) wholly or mainly used for the purposes of a heat network.
 - b) The heat is over the next 12 months (based on a forecast) expected to be generated from a low carbon source (irrespective of whether that source is located on the hereditament or on a different hereditament).
89. Wholly or Mainly used for the purpose of a heat network
90. For these purposes, a heat network is a facility, such as a district heating scheme, which supplies thermal energy from a central source to consumers via a network of pipes for the purposes of space heating, space cooling or domestic hot water. Hereditaments wholly or mainly providing heat for a different purpose (such as an industrial process) are not eligible
91. The test will be applied to the hereditament as a whole and heat network relief is not available on part of a hereditament. Many small and medium scale heat networks, such as common heating systems in multi-occupied buildings or estates, do not give rise to a separate business rates bill. In these cases, the heat network forms part of the services of the properties which have a wider purpose (e.g. offices) and therefore would not be eligible for Heat Network Relief.

92. The test is on thermal energy. This means that the purposes of generating electricity does not count towards meeting the wholly or mainly test and, as a result, the government does not anticipate hereditaments comprising power stations and a heat recovery and network system to qualify.
93. The Heat is generated from a low carbon source
94. A low carbon source is a source of which at least
- a) 50% is renewable
(A renewable source is any of the sources listed in Class 1(e) of the Schedule to the Valuation for Rating (Plant and Machinery) (England) Regulations 2000 (SI 2000 No. 540))
 - b) 50% is waste heat.
(Waste heat includes heat or coolth unavoidably generated as a by-product of another process, which would be wasted if not used for the purposes of a district heating network)
 - c) 75% is cogeneration heat (where cogeneration' means the simultaneous generation in one process of thermal energy and electrical or mechanical energy), or
 - d) 75% is a combination of the sources above

Reliefs Awarded

95. Relief is available at 100% of the chargeable amount for the hereditament for any day on which the eligibility criteria are met. Therefore, for eligible hereditaments the rates liability will fall to nil from 1 April 2023.
96. The heat network relief will be applied after mandatory reliefs but before any other discretionary reliefs.
97. The amount of heat network relief will be recalculated in the event of a change in circumstances. This could include, for example, a backdated change to the rateable value or to the hereditament. This change of circumstances could arise during the year in question or during a later year.

Subsidy control

98. The Heat Network relief is subject to the UK's domestic and international subsidy control obligations. Businesses eligible for relief will need to fulfil any requirements in place to ensure compliance with those obligations in advance of, during, and after claiming relief.

Claiming Heat Network Relief

99. There is no application form for this relief. To apply please use our online contact us form <https://www.sandwell.gov.uk/contactusbusinessrates> giving full details of why you think your business should be considered for this relief and provide all information you think is relevant to support your application.

Local Newspaper Relief

100. From 1 April 2017 the Government provided funding to local authorities so that they can provide a discount worth £1,500 in year 2017/18 and 2018/19 for office space occupied by local newspapers. The Autumn budget 2018 extended this relief to financial year 2019/20.
101. In a Written Ministerial Statement 27 January 2020, the Government further extended this relief to apply in the financial years 2020/21 to 2024/25.
102. Please note that this relief will cease at the end of the 2024/25 financial year

Eligibility Criteria

103. This relief is administered under the local powers discount contained in Section 47 of the Local Government Finance Act 1988.
- The relief is available to local newspapers only
 - The property must be occupied by a local newspaper and used wholly or mainly as offices for journalists and reporters
 - Only one discount is available per newspaper title and per property
 - Subject to subsidy limits

Exclusions

104. Exclusions to this relief are local council newspapers, online publications and local magazines

Applications

105. There is no application form for this relief. To apply please use our online contact us form <https://www.sandwell.gov.uk/contactusbusinessrates> giving full details of why you think your business should be considered for this relief and provide all information you think is relevant to support your application.
106. For the relief to be granted, the council must make a decision within 6 months of the end of the financial year

The Maximum Award

107. The total amount of government funded relief available is £1,500 for each financial year 2017/18 to 2024/25 for one local newspaper title and property
108. The relief will be applied against the net bill after all other reliefs

Notification

109. Where the application is successful, a revised bill will be issued.
110. Where the application is not successful, the applicant will be notified accordingly.

Requirement to make a payment of amounts falling due

111. Ratepayers' must continue to pay any amount of business rate that fall due pending the outcome of an application. The Council may apply its normal recovery procedures in cases where payments are not received.

Future Reliefs in 2024/25

112. Should the government introduce further Business Rates Reliefs during 2024/25 we will implement these in accordance with any legislation and/or Government guidance issued, and we will update the guidance contained in the Discretionary Relief Policy document accordingly

Discretionary rate reliefs and state aid/subsidy control

State Aid/Subsidy Control Regulations

113. State Aid guidance was withdrawn on 1 January 2021. The Brexit transition period has ended and new rules on Subsidy Control now apply. For current information and to see how this may affect your business please go to <https://www.gov.uk/government/publications/complying-with-the-uks-international-obligations-on-subsidy-control-guidance-for-public-authorities>
114. If you believe your business will exceed the new subsidy control limits you must contact the Business Rates team via our online contact us form at <https://www.sandwell.gov.uk/contactusbusinessrates> to ask for any relief already awarded to be removed from your account

Policy review

115. The policy will be reviewed annually, or sooner if appropriate, to take account of operational adjustments, feedback and or changes to legislation.

Equalities

116. This policy has been produced in line with the Council's obligation to the Public Sector Equality Duty provided by the Equality Act 2010. No adverse impact on any protected characteristic has been identified because of this policy.

Housing Benefit
War Pension and Armed Forces Compensation Disregard Policy

Meeting Ambition 10

Introduction

1. War Pension and Armed Forces Compensation will be paid to those persons eligible to receive it and Sandwell have decided to disregard this income when assessing entitlement to Housing Benefit. This will be aligned to the Council's Council Tax Reduction Policy with key principles of tackling inequality and reducing poverty.

Policy statement

2. The Housing Benefit Regulations 2006 make provision for the first £10.00 of income from War Widows (Widowers)/War Disablement Scheme and the Armed Forces Compensation Scheme to be disregarded in any benefit assessment. The cost of this disregard is fully reimbursed to the Council.
3. The Social Security Administration Act 1992 gives the Council discretion to disregard any amount it chooses in addition to the statutory provision. The Council has taken advantage of this provision and fully disregarded income claimants receive from the War Widows (Widowers)/War Disablement Scheme and the Armed Forces Compensation Schemes.

General Principles

4. The Council will fully disregard income from War Widows (Widowers)/War Disablement Scheme and the Armed Forces Compensation Scheme when assessing entitlement to Housing Benefit.
5. The 100% disregard of funds received as War Widows (Widowers)/War Disablement Scheme and the Armed Forces Compensation Scheme awards aims to:
 - Ensure that members of the armed forces who have been disabled during service or the widows or surviving civil partner of those who died in the service of their country, should not be penalised by having their pensions or payments made in relation to their service, taken into account in the calculation of their Housing Benefit entitlement
 - Ensure income from the schemes is treated consistently when assessing entitlement to Housing Benefit
 - Ensure continued alignment between treatment of these incomes under the Housing Benefit scheme set by the Department for Works and Pensions and Sandwell Council's own Council Tax Support Scheme
 - Ensure that everyone gets fair treatment and equal opportunity
 - Promote a transparent and simple assessment methodology that is easily understood
 - Provide staff with guidance for making reasonable, fair and consistent decisions

Process for services

Administration of the scheme

6. A statutory disregard of £10 is required from current payments of War Widows (Widowers)/War Disablement Scheme and the Armed Forces Compensation Scheme in accordance with the Housing Benefit Regulations 2006. These payments include:
 - War disablement pension
 - War Widows/widowers pension
 - Guaranteed Income Payments (GIP's) under the Armed Forces and Reserve Forces Compensation Scheme (AFRFCS) payments
 - Service Attributable Pension (SAP) injury or illness attributable to service on or before April 1975
 - Any comparable payment paid by Government of a country outside Great Britain
 - A pension paid under the law of the Federal Republic of Germany or Austria to victims of National Socialist Persecution
7. But not pre-1973 War Widow's Special Payments which are already disregarded in full.

Legislation

8. The Regulations providing for this are:
 - The Housing Benefit Regulations 2006 paragraph 40(2) and schedule 5
 - Housing Benefit (Persons who have attained the age qualifying for the State Pension Credit) Regulations 2006 paragraph 33(9) and schedule 5
 - Sections 134 and 139 of the Social Security Administration Act 1992 provide the Council with the discretion to modify the Housing Benefit Scheme by disregarding a further amount, or all, of specified war disablement pensions and payments. The Housing Benefit and Council Tax Benefit (War Pension Disregards) Regulations 2007 (as amended) which prescribe which pensions and payments these are.

Policy review

9. The policy will be reviewed annually, or sooner if appropriate, to take account of operational adjustments and or changes to legislation.

Equalities

10. This policy has been produced in line with the Council's obligation to the Public Sector Equality Duty provided by the Equality Act 2010. No adverse impact on any protected characteristic has been identified as a result of this policy.